
# **PROMINENCE® AR SHINGLES**



# **PROMINENCE® AR SHINGLES**

### PROTECT YOUR HOME FROM THE TOP DOWN WITH OUR COMPLETE ROOFING SYSTEM

Your roof is more than just shingles. It's a complete system that also requires hip & ridge shingles, ventilation, and waterproofing underlayment products. Each of these elements plays an important role in protecting your home, and they work together to ensure the beauty and durability of your roof.



#### **HIP & RIDGE SHINGLES**

Help protect ridge vents from weathering

- Cover your roof's ridge line
- Add extra protection and a more dimensional look
- Are compatible with all Owens Corning shingle products
- Come in several styles on a regional basis

#### **VENTSURE® VENTILATION PRODUCTS**

#### Help prevent structural damage

- Fit between the top of your roof and its hip & ridge shingles
- Reduce moisture condensation in winter and excessive heat in summer to help guard against premature aging and deck warping
- Help keep air moving through the attic, balancing outdoor and indoor temperatures

#### SHINGLES

Provide protection and beauty

- Function best when used as part of a complete roofing system
- Ensure moisture resistance with weathering-grade asphalt coating
- Offer structural durability with a strong Fiberglas® mat core

### WEATHERLOCK<sup>®</sup> WATERPROOFING UNDERLAYMENT PRODUCTS

#### Resist roof deck damage

- Act as a protective layer between your roof deck and shingles
- Are scientifically engineered to provide a solution to every application need with four uniquely designed waterproofing underlayments

### **VentSure® Ventilation Products**

#### WeatherLock<sup>®</sup> Waterproofing **Underlayment Products**

#### **Product Specifications**

Nominal Size:	l2" × 36"
Exposure:	5"
Shingles per Square:	80
Bundles per Square:	3
Coverage per Square:	100 sq. ft.

#### Tested for Excellence

All Owens Corning shingles are tested to meet or exceed applicable standards measuring fire coverage and wind resistance.

#### **Applicable Standards & Codes**

ICBO ES ER 5443	ASTM D 228
ASTM D 3462	UL 790, Class A
ASTM E 108, Class	A UL 997
ASTM D 3161	Florida Building Code*
ASTM D 3018, Typ	e I Dade County Approved*

\* Applicable only in Service Areas 2N, 2S, 3, 6, 8S.



OWENS CORNING WORLD HEADQUARTERS ONE OWENS CORNING PARKWAY TOLEDO, OHIO, USA 43659

P I

www.owenscorning.com INNOVATIONS FOR LIVING<sup>TM</sup> 1-800-GET-PINK

Printed in U.S.A. May 2004. THE PINK PANTHER™ & ©1964-2004 Metro-Goldwyn-Mayer Studios Inc. All Rights Reserved. The color PINK is a registered

Pub. No. 57639-A (Atlanta, Brookville, Jacksonville, Jessup-North, Jessup-South, Kearny, Medina, Memphis-North, Memphis-South, Minneapolis, Summit)

trademark of Owens Corning. ©2004 Owens Corning.









Featured roof colors on houses are (clockwise, from top) Sienna Blend, Chateau Green and Colonial Slate.<sup>†</sup>





# **PROMINENCE® AR SHINGLES**

Prominence AR shingles have the textured look of a dimensional laminate shingle. The distinctive color blends provide exceptional beauty for your roof. And you can be assured this beauty will last for years and years.

- Patented color-blending technology gives your roof a rich and dimensional appearance
- Engineered to resist roof discoloration from algae growth
- Constructed of durable weathering-grade asphalt and tough Fiberglas<sup>®</sup> mat core for reliable and lasting performance
- 30-Year Limited Warranty\*
- 80-MPH Wind Resistance Limited Warranty\*
- Algae Resistance Limited Warranty\*
- Class A UL Fire Rating the industry's highest rating

\*See actual warranty for complete details, limitations and requirements.



**Driftwood**<sup>†</sup>



Harbor Blue<sup>†</sup>



**Chateau Green**<sup>†</sup> Not available in Service Areas 2N, 2S, 3, 6, 8S





Estate Gray<sup>†</sup>

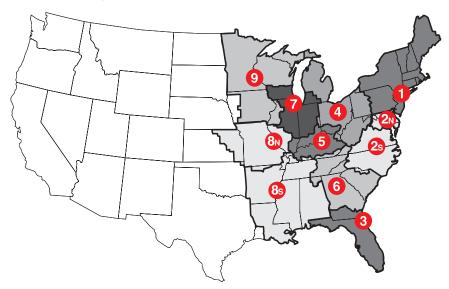


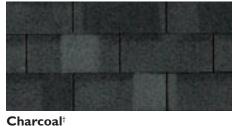
Harbor Blue<sup>†</sup>

†Owens Corning strives to accurately reproduce photographs of shingles. Due to manufacturing variances, the limitations of the printing process and the variations in natural lighting, actual shingle colors and granule blends may vary from the photo. The pitch of your roof can also impact how a shingle looks on your home. We suggest that you view a roofing display or several shingles to get a better idea of the actual color. To accurately judge your shingle and color choice, we recommend that you view it on an actual roof with a pitch similar to your own roof prior to making your final selection. Color availability subject to change without notice.



For assistance in identifying your Service Area, ask your contractor or call **I-800-GET-PINK.** 





Not available in Service Areas 1, 4, 5, 7, 8N, 9



**Driftwood**<sup>†</sup>







Estate Gray<sup>†</sup>



Not available in Service Areas 2N, 2S, 3, 6, 8S



**Desert Tan**<sup>†</sup> Not available in Service Areas 1, 4, 5, 7, 8N, 9





Sienna Blend<sup>†</sup>