

This steel 15/16" suspension system is designed for severe environmental performance.

KEY SELECTION ATTRIBUTES

- Seismic Rx® Suspension System saves time and money; an ICC-ES approach to installations (ESR-1308)
- Systems conform to ASTM C635 for severe environmental performance
- CleanAssure[™] family of products includes disinfectable panels, suspension systems, and trim (Cleaning and CDCapproved disinfecting options available on armstrongceilings.com/cleaning)
- 10-Year Limited Warranty; 30-Year Limited Warranty with HumiGuard® Plus or HumiGuard® Max products
- · Special sizing and rout spacing available
- Rotary-stitching during manufacture by a patented method for additional torsional strength and extra stability during installation

- XL® staked-on end detail provides secure locked connection
- Type 304, non-magnetic, stainless steel; withstands corrosive agents
- Peel-off protective film on exposed surfaces prevents scuffing and marking

TYPICAL APPLICATIONS

- Food preparation, storage, manufacturing, and packaging areas
- · Laboratories
- · Chemical processing
- · Shower rooms

COLORS



Stainless Steel (SS)

VISUAL SELECTION								PERFORMANCE				PACKAGING		
	ltem No.	Description	Dimensions (Inches)	HAN 2 Ft.	GER SPAC LBS./LFT 4 Ft.	CING*	Fire Guard"	Seismic Category	Pog Cle	eanAss ifectable Sbray	ure [™] e Grid e Grid	Pieces/ Carton	LFT/ Carton	
PRELUDE® Plus XL® Stainless Steel	SS7200	12' LD Main Beam	144 x 15/16 x 1-1/2"	38.63	N/A	N/A	N/A	۰	0	0	0	20	240	
15/16"	XLSS7240	4' Cross Tee	48 x 15/16 x 1-1/2"	N/A	N/A	N/A	N/A	۰	0	•	•	60	240	
	XLSS7220	2' Cross Tee	24 x 15/16 x 1-1/2"	61.66	N/A	N/A	N/A	•	۰	۰	•	60	120	
Molding	SS7801	10' Hemmed Angle Molding (7/8")	120 x 7/8 x 7/8"	N/A	N/A	N/A	N/A	۰	٠	٠	•	30	300	
Other Sizes	Main beams L	.: 36" - 144" / Cross tees L: 6" - 144" / R	Rout spacing 3" from end	s, 6" thereaf	ter							Varies	Varies	
Accessories	BERC2	Steel Beam End Retaining Clip		N/A	N/A	N/A	N/A	N/A	0	•	•	200	N/A	
* Simple Span							Dots re level o					ASTM Class HD - Heav ID - Intern LD - Light	y-duty nediate-duty	



PRELUDE® Plus XL® Stainless Steel

Environmental Tee Suspension System



MAXIMUM FIXTURE WEIGHT Drawing Key: Main beam (1) Cross tee (---) Hanger wire (+)

	С	Configuratio	n	Item		Fixture		Pla	inning Modu	е	Hang	ger Spac	ing	Maxi	mum W	eight
	Α	В	С	No.	Α	В	С	Α	В	С	Α	В	С	Α	В	С
Main Beam to Main Beam				SS7200	24" x 48"	24" x 48"	12" x 48"	48" x 48"	48" x 48"	48" x 48"	48"	48"	48"	72.0 lbs.	72.0 lbs.	72.0 lbs.
Main Beams tes	ted as follows	s: Main beam	s tested at 1	2.6 lbs./lin. ft. to 1/3	360 of 4' span.											
Cross Tee to Cross Tee				XLSS7240	24" x 48"	24" x 24"	24" x 48"	48" x 48"	48" x 48"	48" x 48"	48"	48"	48"	59.0 lbs.	41.0 lbs.	59.0 lbs.

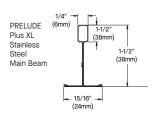
Cross tees tested as follows: 48° Cross tee tested at 14.9 lbs./lin. ft. to 1/360 of 4' span.

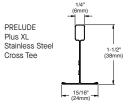
* Fixtures weighing more than 56 lbs. should be independently supported. Fixture weight is based on single fixture only.
For end-to-end fixtures or other configurations not shown, consult your Armstrong representative.

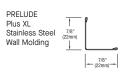
NOTE: The above data is based on 48° hanger wire spacing, board weight of 1 lb./sq. ft., maximum deflection of tees not to exceed 1/360 of the span, and suspension system installed in accordance with ASTM C636.

DETAILS For more information, see submittal BPCS-3154 (Prelude Plus XL Stainless Steel).









SEISMIC PERFORMANCE

Minimum Lbs. to Pull Out Compression/Tension Main Beams 4' SS7200 330.0 XL7240/7220 222.0

NOTE: Requires use of #6 Phillips self-tapping screw through cross tee end detail.

For areas under ICC jurisdiction, see ICC evaluation service report number ESR-1308 for allowable values and/or conditions of use concerning the suspension system components listed on this page.
The report is subject to re-examination, revisions and possible cancellation.

MAIN BEAM LOAD TEST DATA Hanger Spacing								
Main Beams	Length	Web Height	ASTM Class	Hanger Spacing (Lbs./LF. Simple Span)** 4' 5'				
SS7200	144"	1-1/2"	Intermedi- ate-duty	12.23	5.4			

Main		web	ASTM	(LDS./LF. SIII	ipie spari)
Beams	Length	Height	Class	4'	5'
SS7200	144"	1-1/2"	Intermedi- ate-duty	12.23	5.4
		f, divide the on	-center spacing of t	he component	

CROSS TEE LOA	Hanger Spacing			
Cross Tees	Length	Web Height	Hanger Spacing (Lbs./LF. Simple Span)** 4'	
XLSS7220	24"	1-1/2"	61.66	
XLSS7240	48"	1-1/2"	10.4	

into the lbs/lf given in the load test data table.

PHYSICAL DATA

Material

Double-web Type 304 stainless steel with polished stainless steel cap

Surface Finish

Polished stainless steel

Face Dimension 15/16"

Manufactured and tested in accordance with ASTM C635

Profile Exposed tee

Cross Tee/Main Beam Interface

Override

End Detail Main Beam: Coupling Cross Tee: Staked-on XL Clip **Duty Classification** Intermediate-duty

