# Commercial Cement Plaster 1<sup>™</sup>



Fiberglass Reinforced Portland Cement Plaster Applied to Concrete or CMU

**DS824** 

Commercial Cement Plaster (CCP) 1 Installation Details

## **Table of Contents**

#### Detail

CONCRETE SUBSTRATES CCP-1 1 CMU SUBSTRATES CCP-1 2 METAL LATH WITH BACKSTOP® NTX OPTION **CCP-13** MASONRY SUBSTRATE- REINFORCED BASE COAT CCP-1 4 OPENING PREPARATION-BACKSTOP \$ NTX / AQUAFLASH \$CCP-1 5 SYSTEM OPTION

DRYVIT MAKES NO REPRESENTATION REGARDING CONFORMITY OF ITS SUGGESTIONS TO MODEL BUILDING CODES, ENGINEERING CRITERIA, SPECIFIC APPLICATIONS, OR PROJECT LOCATIONS. ALL COMPONENTS INDICATED IN ILLUSTRATIONS, AS WELL AS OTHERS THAT MAY BE REQUIRED FOR THE INTEGRITY OF THE SYSTEM SHALL BE DESIGNED. DETAILED, AND ENGINEERED BY REPRESENTATIVES OF THE ARCHITECT, OWNER, OR CONTRACTOR TO BE IN CONFORMANCE WITH MODEL CODES, ARCHITECTURAL, AND ENGINEERING REQUIREMENTS PERTAINING TO SPECIFIC BUILDING PROJECTS.

DRYVIT MAKES NO WARRANTY, EXPRESSED OR IMPLIED, AS TO THE ARCHITECTURAL DESIGN, ENGINEERING, OR WORKMANSHIP OF PROJECTS UTILIZING DRYVIT SYSTEMS OR PRODUCTS

THE LIABILITIES OF DRYVIT SHALL BE AS STATED IN THE DRYVIT STANDARD WARRANTY, CONTACT DRYVIT FOR A FULL AND COMPLETE COPY OF THE WARRANTY. The architecture, engineering, and design of the project using the Dryvit products are the responsibility of the project's design professional. All products and systems must comply with local building codes on the project's design professional. An products and systems must comply with local uniting docest and standards. This detail is for general information and guidance only and Dryvit specifically disclaims any liability for the use of this detail. The project design professional determines, in its sole discretion, whether this detail or a functionally equivalent detail is best suited for the project. This detail is subject to change without notice. Contact Dryvit to ensure you have the most recent version.

#### **Commercial Cement Plaster 1™**



Detail: Table of Contents Drawn by: KAB

Checked by: KK

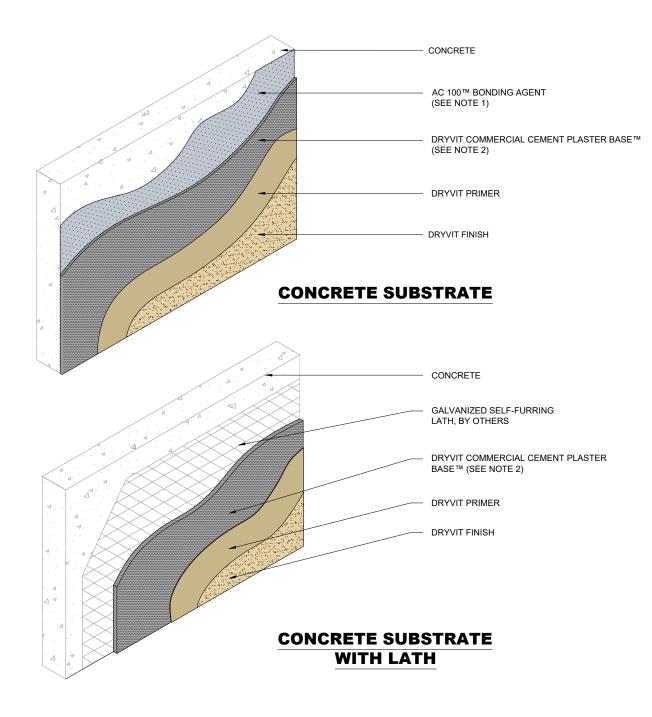
Scale: NTS

Date: 5/2023

CCP-1 TOC

File Name:





- 1. WHEN SPECIFIED.
- 2. OTHER APPROVED SCRATCH AND BROWN COATS MAY BE ACCEPTABLE. CONSULT DRYVIT FOR SPECIFICS.

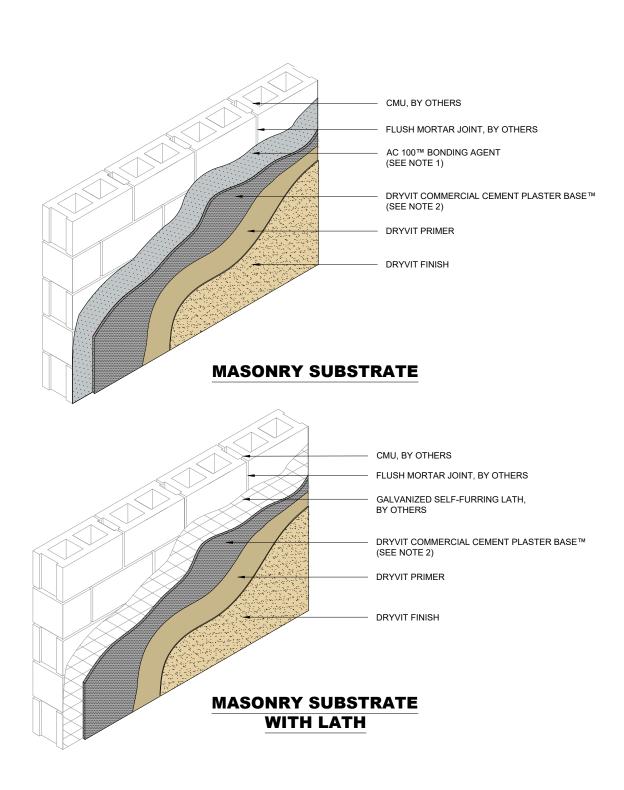
The architecture, engineering, and design of the project using the Dryvit products are the responsibility of the project's design professional. All products and systems must comply with local building codes and standards. This detail is for general information and guidance only and Dryvit specifically disclaims any liability for the use of this detail. The project design professional determines, in its sole discretion, whether this detail or a functionally equivalent detail is best suited for the project. This detail is subject to change without notice. Contact Dryvit to ensure you have the most recent version.

#### **Commercial Cement Plaster 1™**



Detail: Concrete Su	File Name:					
Drawn by: KAB	Checked by: KK	Scale: NTS	Date: 5/2023	CCP-1 1		
www.tremcocoa.com						





1. WHEN SPECIFIED.

2. OTHER APPROVED SCRATCH AND BROWN COATS MAY BE ACCEPTABLE. CONSULT DRYVIT FOR SPECIFICS.

The architecture, engineering, and design of the project using the Dryvit products are the responsibility of the project's design professional. All products and systems must comply with local building codes and standards. This detail is for general information and guidance only and Dryvit specifically disclaims any liability for the use of this detail. The project design professional determines, in its sole discretion, whether this detail or a functionally equivalent detail is best suited for the project. This detail is subject to change without notice. Contact Dryvit to ensure you have the most recent version.

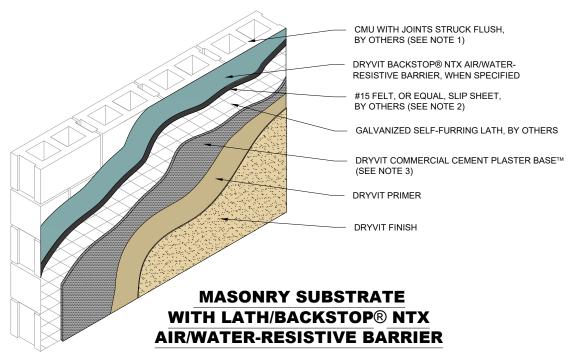
### **Commercial Cement Plaster 1™**

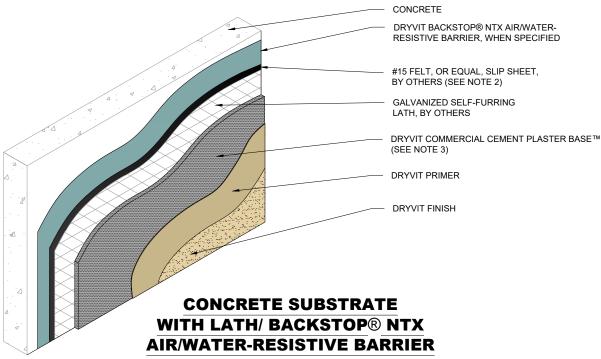


Detail: Cmu Substrates

| Drawn by: KAB | Checked by: KK | Scale: NTS | Date: 5/2023 | CCP-1 2







- SKIM COAT WITH DRYVIT GENESIS® REQUIRED OVER ROUGH OR UNEVEN SUBSTRATES.
- 2. A SLIP SHEET IS REQUIRED WHEN USING DRYVIT BACKSTOP® NTX.
- 3. OTHER APPROVED SCRATCH AND BROWN COATS MAY BE ACCEPTABLE. CONSULT DRYVIT FOR SPECIFICS.

The architecture, engineering, and design of the project using the Dryvit products are the responsibility of the project's design professional. All products and systems must comply with local building codes and standards. This detail is for general information and guidance only and Dryvit specifically disclaims any liability for the use of this detail. The project design professional determines, in its sole discretion, whether this detail or a functionally equivalent detail is best suited for the project. This detail is subject to change without notice. Contact Dryvit to ensure you have the most recent version.

#### **Commercial Cement Plaster 1™**



Detail: Metal Lath with Backstop® NTX Option

Drawn by: KAB

Checked by: KK

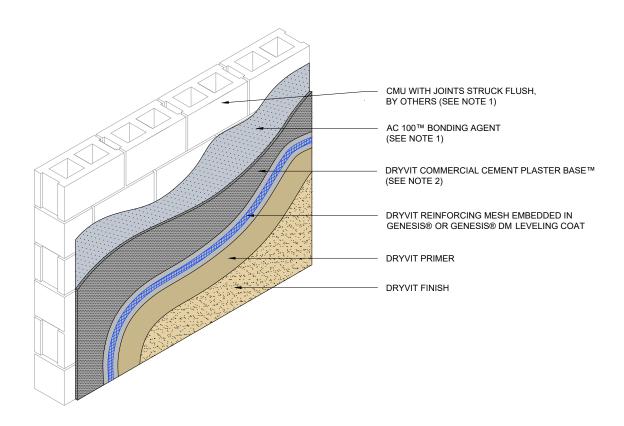
Scale: NTS

Date: 5/2023

File Name:

CCP-1 3





# MASONRY SUBSTRATE WITH DRYVIT BASE COAT AND EMBEDDED REINFORCING MESH

#### NOTE:

- 1. WHEN SPECIFIED.
- 2. OTHER APPROVED SCRATCH AND BROWN COATS MAY BE ACCEPTABLE. CONSULT DRYVIT FOR SPECIFICS.

The architecture, engineering, and design of the project using the Dryvit products are the responsibility of the project's design professional. All products and systems must comply with local building codes and standards. This detail is for general information and guidance only and Dryvit specifically disclaims any liability for the use of this detail. The project design professional determines, in its sole discretion, whether this detail or a functionally equivalent detail is best suited for the project. This detail is subject to change without notice. Contact Dryvit to ensure you have the most recent version.

#### **Commercial Cement Plaster 1™**

www.tremcocpg.com



Detail: Masonry Substrate- Reinforced Base Coat

Drawn by: KAB

Checked by: KK

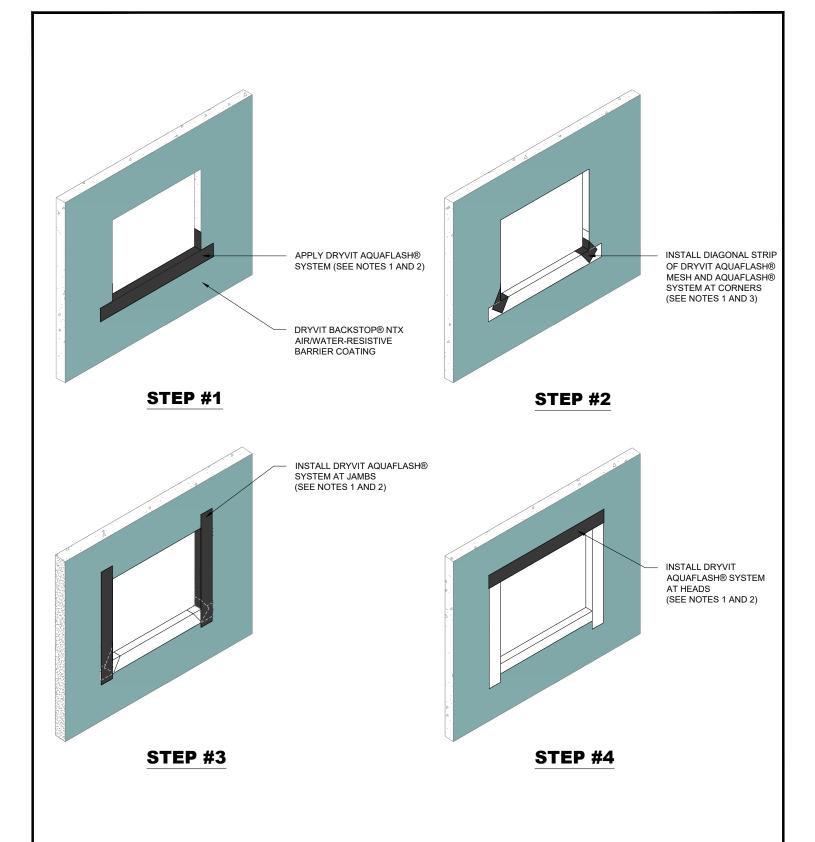
Scale: NTS

Date: 5/2023

File Name:

CCP-1 4





- DRYVIT AQUAFLASH® SHALL EXTEND TO INTERIOR FACE OF OPENING.
- 2. INSTALL WINDOW UNIT AND ASSOCIATED FLASHINGS PER MANUFACTURER'S RECOMMENDATIONS, CODE REQUIREMENTS AND PROJECT DOCUMENTS.

The architecture, engineering, and design of the project using the Dryvit products are the responsibility of the project's design professional. All products and systems must comply with local building codes and standards. This detail is for general information and guidance only and Dryvit specifically disclaims any liability for the use of this detail. The project design professional determines, in its sole discretion, whether this detail or a functionally equivalent detail is best suited for the project. This detail is subject to change without notice. Contact Dryvit to ensure you have the most recent version.

#### **Commercial Cement Plaster 1™**



Detail: Opening Preparation- Backstop® NTX / AquaFlash® System

Drawn by: KAB | Checked by: KK | Scale: NTS | Date: 5/2023

File Name:

CCP-1 5



Fechnical Support: 800-556-7752

www.tremcocpg.com