# **Commercial Cement Plaster 2**<sup>™</sup>



Fiberglass Reinforced Portland Cement Plaster Applied to Metal or Wood Framed Walls **DS825** 

Commercial Cement Plaster (CCP) 2 Installation Details

# **Table of Contents**

### Detail

CCP-2 CUTAWAY	CCP-2 1
TERMINATION AT WOOD WINDOW	CCP-2 2
TERMINATION AT SELF FLASHING NAIL-ON	CCP-23
WINDOW	
TERMINATION AT STOREFRONT WINDOW - JAMB	CCP-2 4
TERMINATION AT STOREFRONT WINDOW -	CCP-2 5
HEAD + SILL	
TERMINATION AT STOREFRONT WINDOW - SETBACK	CCP-2 6
TERMINATION AT CONCRETE FOUNDATION	CCP-2 7
OUTSIDE CORNER	CCP-2 8
INSIDE CORNER DETAIL	CCP-2 9
HORIZONTAL FLASHING & EXPANSION JOINT	CCP-2 10
TERMINATION AT ROOF	CCP-2 11
TERMINATION AT ROOF / WALL INTERSECTION	CCP-2 12
TERMINATION AT PARAPET / WALL INTERSECTION	CCP-2 13
PARAPET FLASHING	CCP-2 14
SOFFIT WITH CONTINUOUS VENT	CCP-2 15
SOFFIT / FASCIA INTERSECTION	CCP-2 16
EPS CORNICE	CCP-2 17
EXPANSION JOINT INTERSECTION	CCP-2 18
HORIZONTAL OR VERTICAL EXPANSION JOINT	CCP-2 19
TERMINATION AT EIFS / LAP SIDING	CCP-2 20
TWO-PIECE HORIZONTAL EXPANSION JOINT	CCP-2 21
PIPE RAILING ATTACHMENT	CCP-2 22
HOSE BIB PENETRATION	CCP-2 23
SLOPED SILL	CCP-2 24

DRYVIT MAKES NO REPRESENTATION REGARDING CONFORMITY OF ITS SUGGESTIONS TO MODEL BUILDING CODES, ENGINEERING CRITERIA, SPECIFIC APPLICATIONS, OR PROJECT LOCATIONS. ALL COMPONENTS INDICATED IN ILLUSTRATIONS, AS WELL AS OTHERS THAT MAY BE REQUIRED FOR THE INTEGRITY OF THE SYSTEM SHALL BE DESIGNED. DETAILED, AND ENGINEERED BY REPRESENTATIVES OF THE ARCHITECT, OWNER, OR CONTRACTOR TO BE IN CONFORMANCE WITH MODEL CODES, ARCHITECTURAL, AND ENGINEERING REQUIREMENTS PERTAINING TO SPECIFIC BUILDING PROJECTS.

DRYVIT MAKES NO WARRANTY, EXPRESSED OR IMPLIED, AS TO THE ARCHITECTURAL DESIGN, ENGINEERING, OR WORKMANSHIP OF PROJECTS UTILIZING DRYVIT SYSTEMS OR PRODUCTS.

THE LIABILITIES OF DRYVIT SHALL BE AS STATED IN THE DRYVIT STANDARD WARRANTY, CONTACT DRYVIT FOR A FULL AND COMPLETE COPY OF THE WARRANTY. The architecture, engineering, and design of the project using the Dryvit products are the responsibility of the project's design professional. All products and systems must comply with local building codes on the project's design professional. An products and systems must comply with local uniting docest and standards. This detail is for general information and guidance only and Dryvit specifically disclaims any liability for the use of this detail. The project design professional determines, in its sole discretion, whether this detail or a functionally equivalent detail is best suited for the project. This detail is subject to change without notice. Contact Dryvit to ensure you have the most recent version.

### **Commercial Cement Plaster 2™**



Detail: Table of Contents

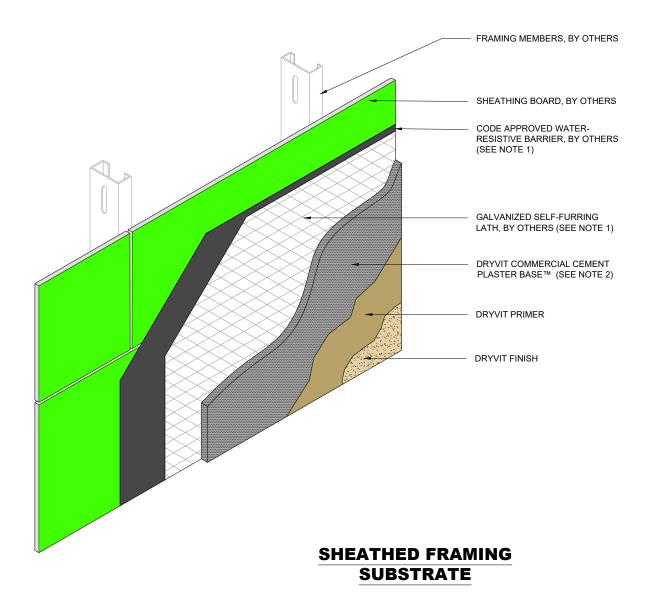
Checked by: KK Scale: NTS Date: 4/2022

CCP-2 TOC

File Name:



Drawn by: KAB www.tremcocpg.com



#### NOTE:

- BUILDING CODES REQUIRE 2 LAYERS OVER WOOD
   BASED SUBSTRATES. COMPLY WITH ALL LOCAL CODE
   REQUIREMENTS.
- 2. OTHER APPROVED SCRATCH AND BROWN COATS MAY BE ACCEPTABLE. CONSULT DRYVIT FOR SPECIFICS.

The architecture, engineering, and design of the project using the Dryvit products are the responsibility of the project's design professional. All products and systems must comply with local building codes and standards. This detail is for general information and guidance only and Dryvit specifically disclaims any liability for the use of this detail. The project design professional determines, in its sole discretion, whether this detail or a functionally equivalent detail is best suited for the project. This detail is subject to change without notice. Contact Dryvit to ensure you have the most recent version.

### **Commercial Cement Plaster 2™**



Detail: CCP 2 Cutaway

Drawn by: KAB

Checked by: KK

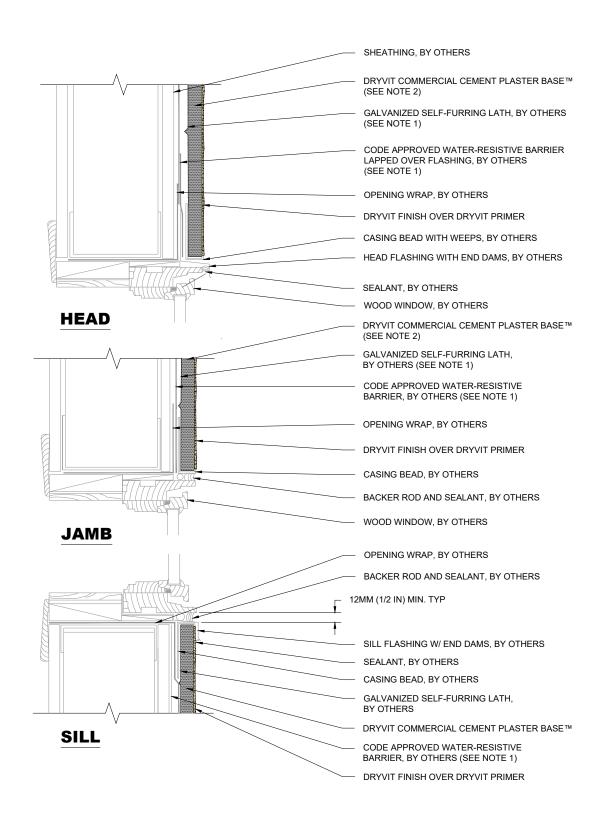
Scale: NTS

Date: 4/2022

File Name:

CCP-2 1





- BUILDING CODES REQUIRE 2 LAYERS OVER WOOD BASED SUBSTRATES. COMPLY WITH ALL LOCAL CODE DECLUBEMENTS
- 2. OTHER APPROVED SCRATCH AND BROWN COATS MAY BE ACCEPTABLE. CONSULT DRYVIT FOR SPECIFICS.

The architecture, engineering, and design of the project using the Dryvit products are the responsibility of the project's design professional. All products and systems must comply with local building codes and standards. This detail is for general information and guidance only and Dryvit specifically disclaims any liability for the use of this detail. The project design professional determines, in its sole discretion, whether this detail or a functionally equivalent detail is best suited for the project. This detail is subject to change without notice. Contact Dryvit to ensure you have the most recent version.

### **Commercial Cement Plaster 2™**

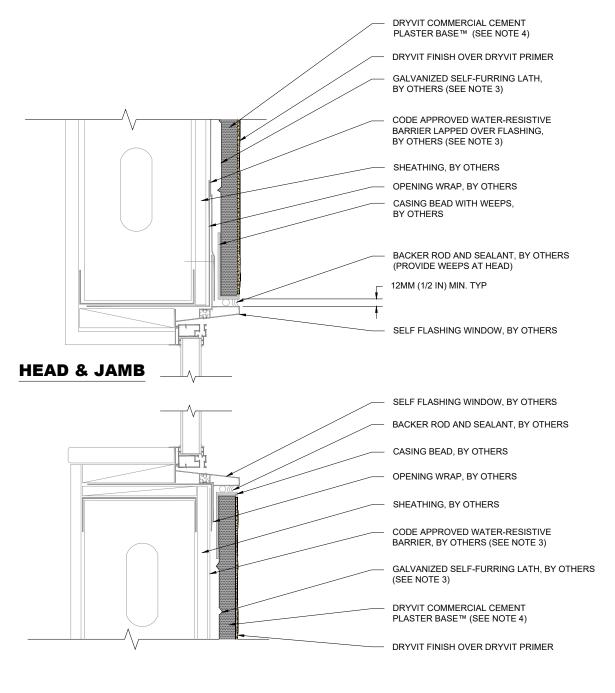


Detail: Termination at Wood Window

Drawn by: KAB Checked by: KK Scale: NTS Date: 4/2022

Www.tremccopg.com





## SILL

#### NOTE

- 1. ALTERNATE DETAIL AT WINDOW HEAD WOULD INCLUDE METAL FLASHING WITH END DAMS
- ADDITIONAL FLASHING MAY BE REQUIRED FOR WINDOWS THAT ARE NOT SELF FLASHING
- 3. BUILDING CODES REQUIRE 2 LAYERS OVER WOOD BASED SUBSTRATES. COMPLY WITH ALL LOCAL CODE REQUIREMENTS.
- 4. OTHER APPROVED SCRATCH AND BROWN COATS MAY BE ACCEPTABLE. CONSULT DRYVIT FOR SPECIFICS.

The architecture, engineering, and design of the project using the Dryvit products are the responsibility of the project's design professional. All products and systems must comply with local building codes and standards. This detail is for general information and guidance only and Dryvit specifically disclaims any liability for the use of this detail. The project design professional determines, in its sole discretion, whether this detail or a functionally equivalent detail is best suited for the project. This detail is subject to change without notice. Contact Dryvit to ensure you have the most recent version.

### **Commercial Cement Plaster 2™**



Detail: Termination at Self Flashing Nail-On Window

Drawn by: KAB

Checked by: KK

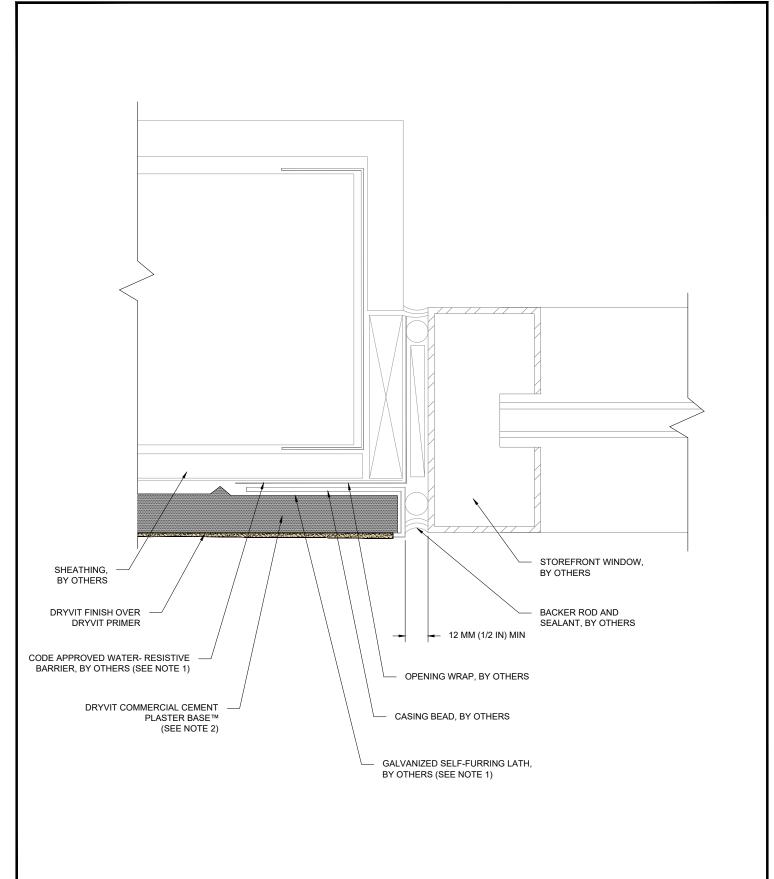
Scale: NTS

Date: 4/2022

File Name:

CCP-2 3





- BUILDING CODES REQUIRE 2 LAYERS OVER WOOD BASED SUBSTRATES. COMPLY WITH ALL LOCAL CODE DECLIDEMENTS.
- 2. OTHER APPROVED SCRATCH AND BROWN COATS MAY BE ACCEPTABLE. CONSULT DRYVIT FOR SPECIFICS.

The architecture, engineering, and design of the project using the Dryvit products are the responsibility of the project's design professional. All products and systems must comply with local building codes and standards. This detail is for general information and guidance only and Dryvit specifically disclaims any liability for the use of this detail. The project design professional determines, in its sole discretion, whether this detail or a functionally equivalent detail is best suited for the project. This detail is subject to change without notice. Contact Dryvit to ensure you have the most recent version.

### **Commercial Cement Plaster 2™**

www.tremcocpg.com



Detail: Termination at Storefront Window-Jamb

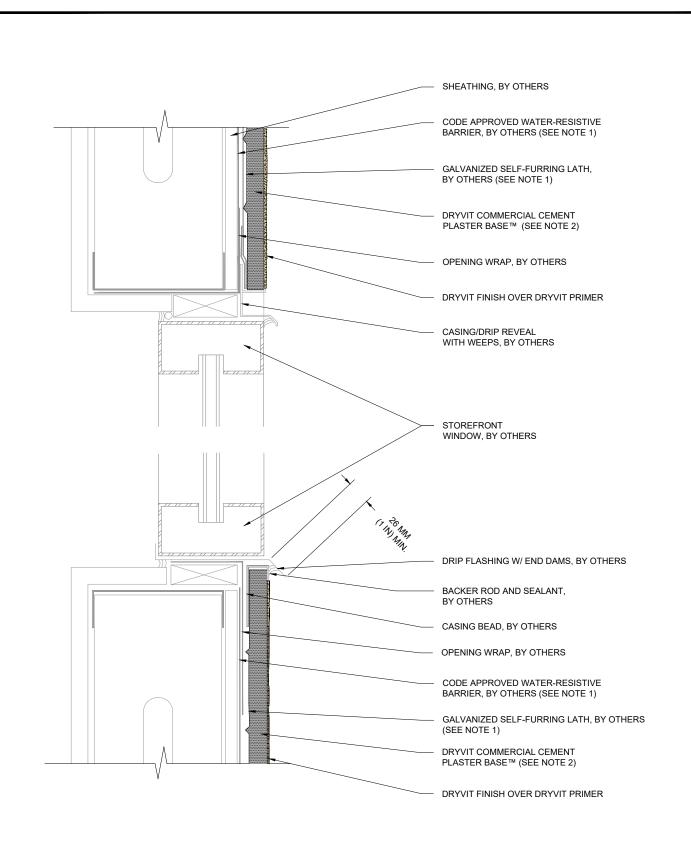
Drawn by: KAB Checked by: KK Scale

Scale: NTS Date: 4/2022

CCP-2 4

File Name:





#### NOTE:

- 1. BUILDING CODES REQUIRE 2 LAYERS OVER WOOD BASED SUBSTRATES. COMPLY WITH ALL LOCAL CODE REQUIREMENTS.
  2. OTHER APPROVED SCRATCH AND BROWN COATS MAY BE
- ACCEPTABLE. CONSULT DRYVIT FOR SPECIFICS.

The architecture, engineering, and design of the project using the Dryvit products are the responsibility of the project's design professional. All products and systems must comply with local building codes and standards. This detail is for general information and guidance only and Dryvit specifically disclaims any liability for the use of this detail. The project design professional determines, in its sole discretion, whether this detail or a functionally equivalent detail is best suited for the project. This detail is subject to change without notice. Contact Dryvit to ensure you have the most recent version.

### **Commercial Cement Plaster 2™**

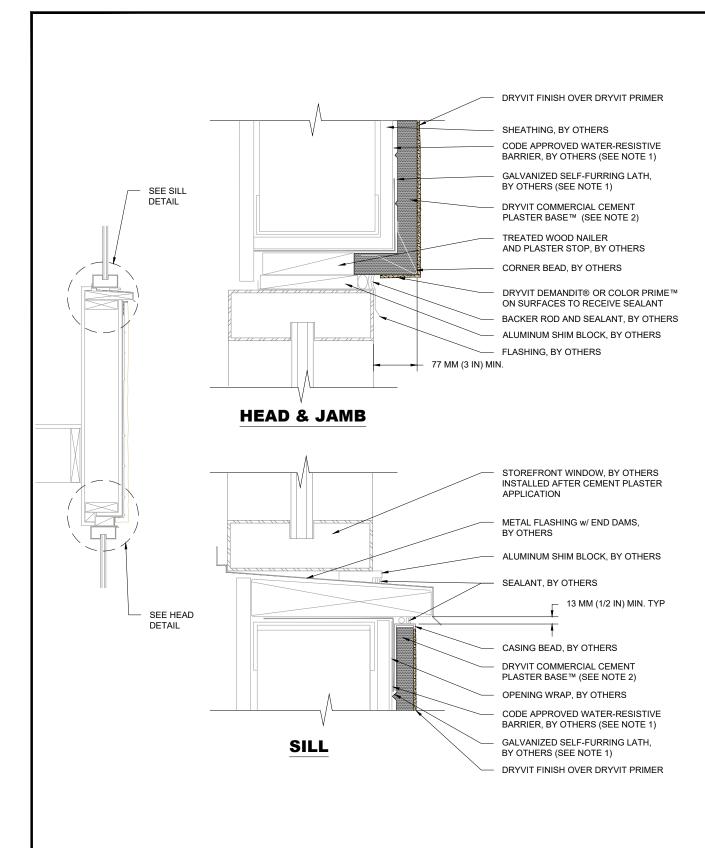
Date: 4/2022



Detail: Termination at Storefront Window-Head+Sill Drawn by: KAB Checked by: KK Scale: NTS File Name:

**CCP-25** 





- BUILDING CODES REQUIRE 2 LAYERS OVER WOOD BASED SUBSTRATES. COMPLY WITH ALL LOCAL CODE REQUIREMENTS.
- 2. OTHER APPROVED SCRATCH AND BROWN COATS MAY BE ACCEPTABLE. CONSULT DRYVIT FOR SPECIFICS.

The architecture, engineering, and design of the project using the Dryvit products are the responsibility of the project's design professional. All products and systems must comply with local building codes and standards. This detail is for general information and guidance only and Dryvit specifically disclaims any liability for the use of this detail. The project design professional determines, in its sole discretion, whether this detail or a functionally equivalent detail is best suited for the project. This detail is subject to change without notice. Contact Dryvit to ensure you have the most recent version.

### **Commercial Cement Plaster 2™**



Detail: Termination at Storefront Window Setback

Drawn by: KAB

Checked by: KK

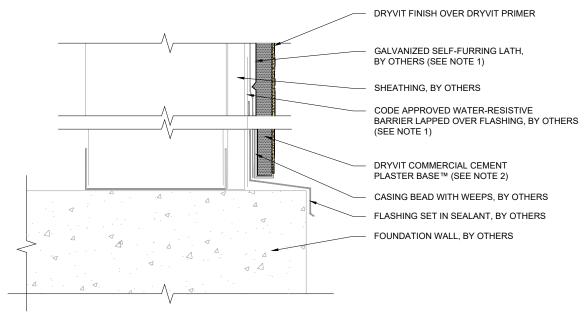
Scale: NTS

www.tremccopg.com

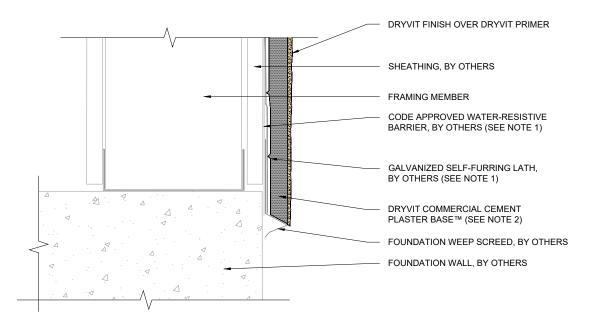
File Name:

CCP-2 6





### **CASING BEAD AT CONCRETE FOUNDATION**



## WEEP SCREED AT CONCRETE FOUNDATION

#### NOTE:

- BUILDING CODES REQUIRE 2 LAYERS OVER WOOD BASED SUBSTRATES. COMPLY WITH ALL LOCAL CODE REQUIREMENTS.
- 2. OTHER APPROVED SCRATCH AND BROWN COATS MAY BE ACCEPTABLE. CONSULT DRYVIT FOR SPECIFICS.

The architecture, engineering, and design of the project using the Dryvit products are the responsibility of the project's design professional. All products and systems must comply with local building codes and standards. This detail is for general information and guidance only and Dryvit specifically disclaims any liability for the use of this detail. The project design professional determines, in its sole discretion, whether this detail or a functionally equivalent detail is best suited for the project. This detail is subject to change without notice. Contact Dryvit to ensure you have the most recent version.

### **Commercial Cement Plaster 2™**

Date: 4/2022

Scale: NTS

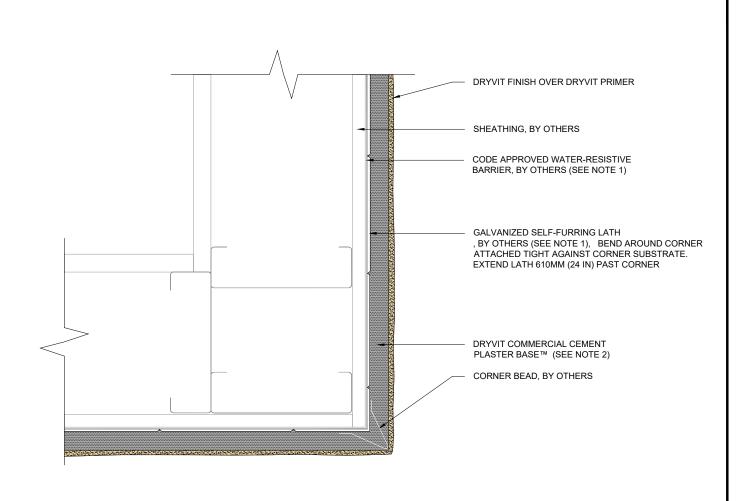


Drawn by: KAB | Checked by: KK | S

File Name:

CCP-27





- BUILDING CODES REQUIRE 2 LAYERS OVER WOOD
   BASED SUBSTRATES. COMPLY WITH ALL LOCAL CODE
   PEOLIDEMENTS.
- 2. OTHER APPROVED SCRATCH AND BROWN COATS MAY BE ACCEPTABLE. CONSULT DRYVIT FOR SPECIFICS.

The architecture, engineering, and design of the project using the Dryvit products are the responsibility of the project's design professional. All products and systems must comply with local building codes and standards. This detail is for general information and guidance only and Dryvit specifically disclaims any liability for the use of this detail. The project design professional determines, in its sole discretion, whether this detail or a functionally equivalent detail is best suited for the project. This detail is subject to change without notice. Contact Dryvit to ensure you have the most recent version.

**CCP-28** 

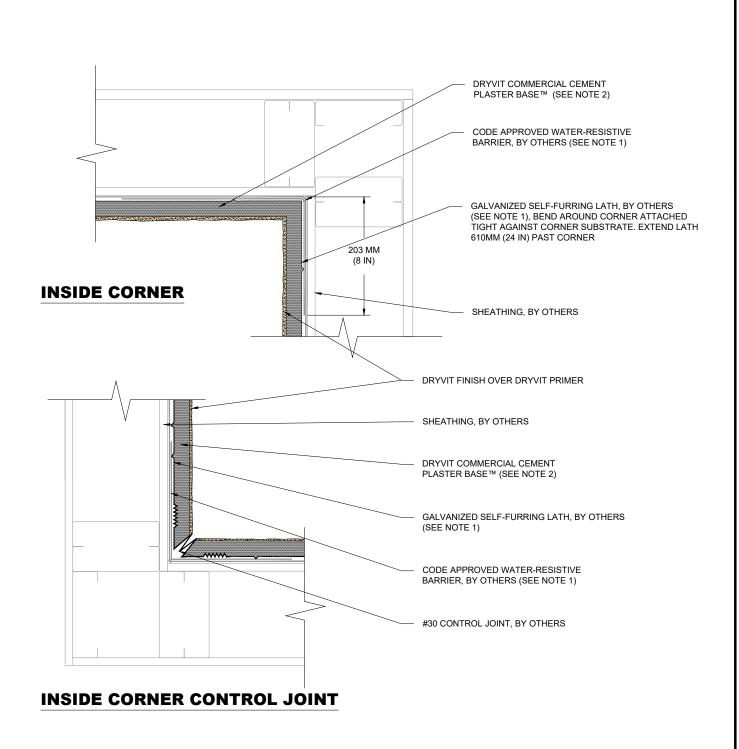
### **Commercial Cement Plaster 2™**



Detail: Outside Corner

Drawn by: KAB Checked by: KK Scale: NTS Date: 4/2022





- BUILDING CODES REQUIRE 2 LAYERS OVER WOOD BASED SUBSTRATES. COMPLY WITH ALL LOCAL CODE REQUIREMENTS.
- 2. OTHER APPROVED SCRATCH AND BROWN COATS MAY BE ACCEPTABLE. CONSULT DRYVIT FOR SPECIFICS.

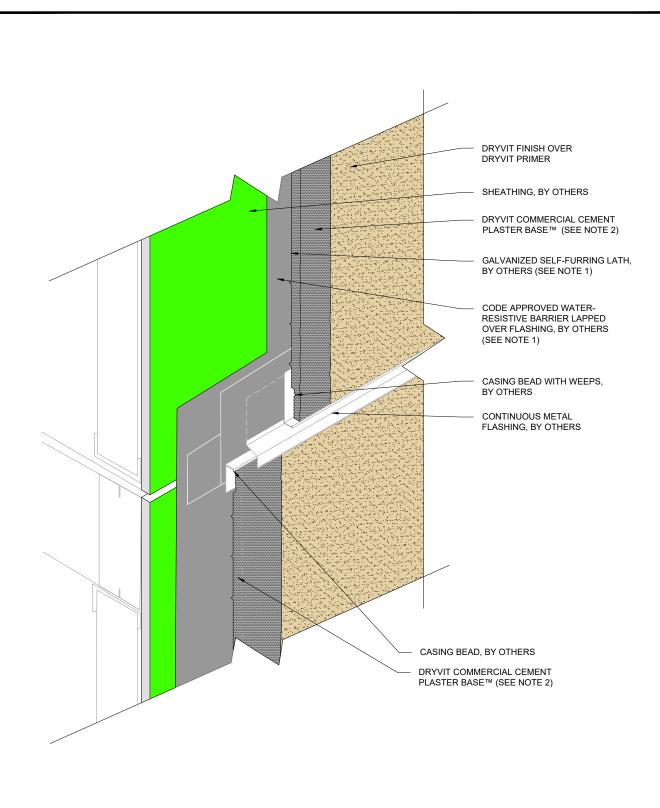
The architecture, engineering, and design of the project using the Dryvit products are the responsibility of the project's design professional. All products and systems must comply with local building codes and standards. This detail is for general information and guidance only and Dryvit specifically disclaims any liability for the use of this detail. The project design professional determines, in its sole discretion, whether this detail or a functionally equivalent detail is best suited for the project. This detail is subject to change without notice. Contact Dryvit to ensure you have the most recent version.

#### **Commercial Cement Plaster 2™**



Detail: Inside Corne	File Name:					
Drawn by: KAB	Checked by: KK	Scale: NTS	Date: 4/2022	CCP-2 9		





- BUILDING CODES REQUIRE 2 LAYERS OVER WOOD BASED SUBSTRATES. COMPLY WITH ALL LOCAL CODE REQUIREMENTS.
- 2. OTHER APPROVED SCRATCH AND BROWN COATS MAY BE ACCEPTABLE. CONSULT DRYVIT FOR SPECIFICS.

The architecture, engineering, and design of the project using the Dryvit products are the responsibility of the project's design professional. All products and systems must comply with local building codes and standards. This detail is for general information and guidance only and Dryvit specifically disclaims any liability for the use of this detail. The project design professional determines, in its sole discretion, whether this detail or a functionally equivalent detail is best suited for the project. This detail is subject to change without notice. Contact Dryvit to ensure you have the most recent version.

### **Commercial Cement Plaster 2™**

www.tremcocpg.com



Detail: Horizontal Flashing & Expansion Joint

Drawn by: KAB

Checked by: KK

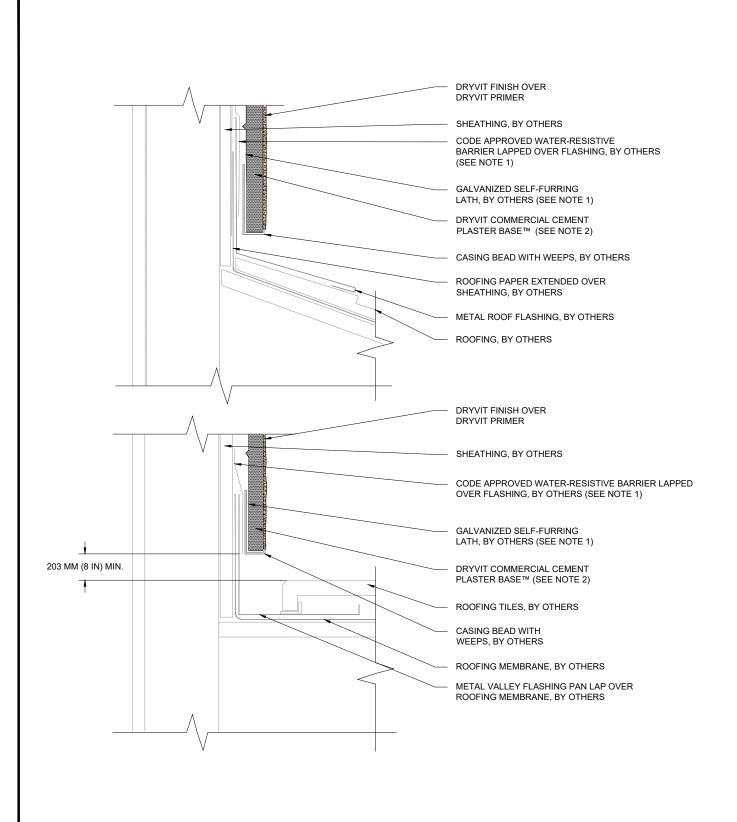
Scale: NTS

Date: 4/2022

File Name:

CCP-2 10





- BUILDING CODES REQUIRE 2 LAYERS OVER WOOD BASED SUBSTRATES. COMPLY WITH ALL LOCAL CODE REQUIREMENTS.
- 2. OTHER APPROVED SCRATCH AND BROWN COATS MAY BE ACCEPTABLE. CONSULT DRYVIT FOR SPECIFICS.

The architecture, engineering, and design of the project using the Dryvit products are the responsibility of the project's design professional. All products and systems must comply with local building codes and standards. This detail is for general information and guidance only and Dryvit specifically disclaims any liability for the use of this detail. The project design professional determines, in its sole discretion, whether this detail or a functionally equivalent detail is best suited for the project. This detail is subject to change without notice. Contact Dryvit to ensure you have the most recent version.

### **Commercial Cement Plaster 2™**

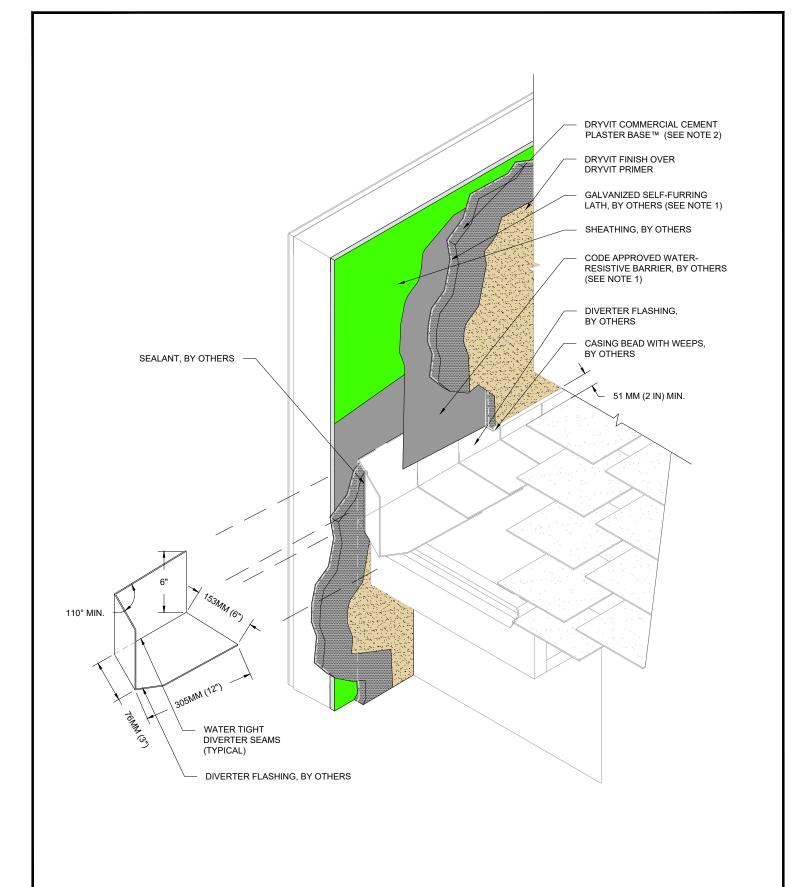


Detail: Termination at Roof

Drawn by: KAB Checked by: KK Scale: NTS Date: 4/2022

CCP-2 11





- BUILDING CODES REQUIRE 2 LAYERS OVER WOOD BASED SUBSTRATES. COMPLY WITH ALL LOCAL CODE REQUIREMENTS.
- 2. OTHER APPROVED SCRATCH AND BROWN COATS MAY BE ACCEPTABLE. CONSULT DRYVIT FOR SPECIFICS.

The architecture, engineering, and design of the project using the Dryvit products are the responsibility of the project's design professional. All products and systems must comply with local building codes and standards. This detail is for general information and guidance only and Dryvit specifically disclaims any liability for the use of this detail. The project design professional determines, in its sole discretion, whether this detail or a functionally equivalent detail is best suited for the project. This detail is subject to change without notice. Contact Dryvit to ensure you have the most recent version.

### **Commercial Cement Plaster 2™**



Detail: Termination at Roof / Wall Intersection

Checked by: KK

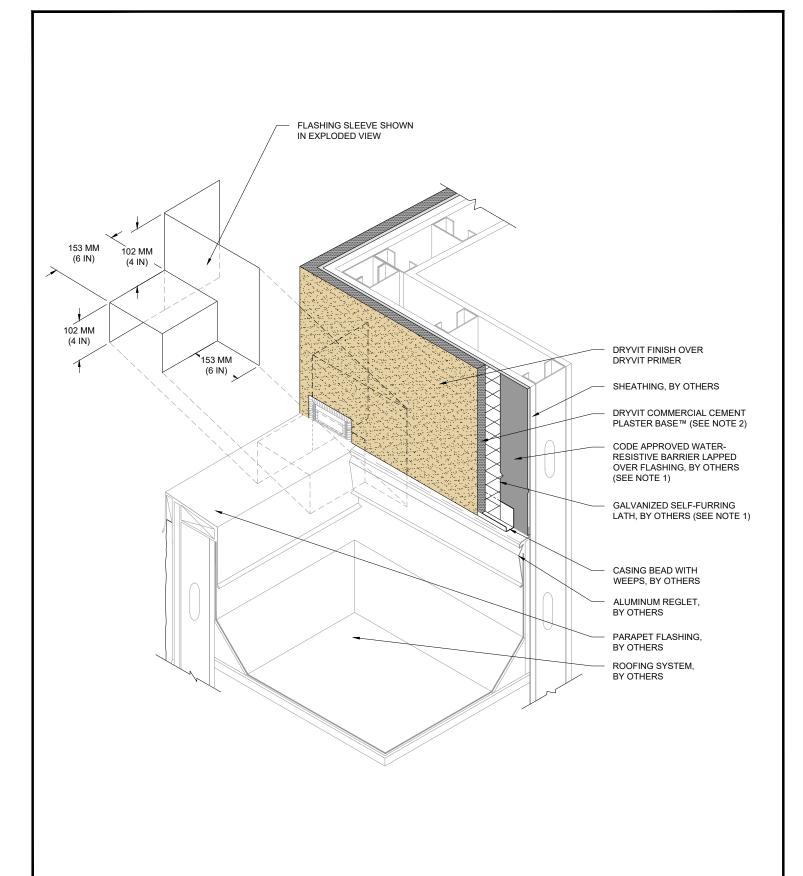
Drawn by: KAB

Scale: NTS Date: 4/2022

File Name:

CCP-2 12





- BUILDING CODES REQUIRE 2 LAYERS OVER WOOD BASED SUBSTRATES. COMPLY WITH ALL LOCAL CODE REQUIREMENTS.
- 2. OTHER APPROVED SCRATCH AND BROWN COATS MAY BE ACCEPTABLE. CONSULT DRYVIT FOR SPECIFICS.

The architecture, engineering, and design of the project using the Dryvit products are the responsibility of the project's design professional. All products and systems must comply with local building codes and standards. This detail is for general information and guidance only and Dryvit specifically disclaims any liability for the use of this detail. The project design professional determines, in its sole discretion, whether this detail or a functionally equivalent detail is best suited for the project. This detail is subject to change without notice. Contact Dryvit to ensure you have the most recent version.

### **Commercial Cement Plaster 2™**



Detail: Termination at Parapet / Wall Intersection

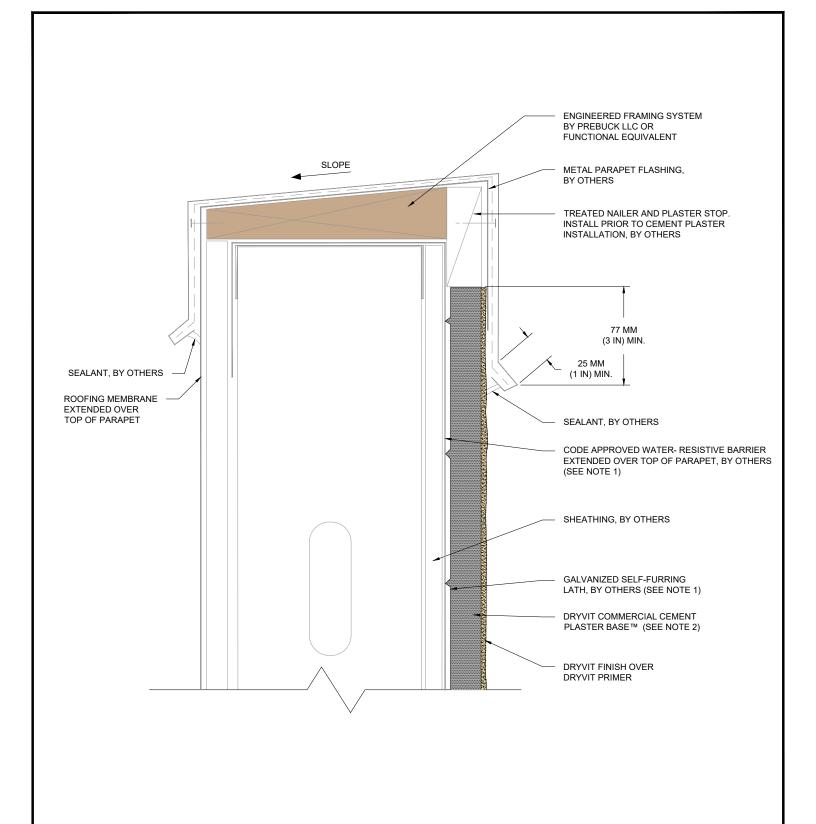
Drawn by: KAB | Checked by: KK | Scale: NTS

CCP-2 13

File Name:

TRENCO
Construction Products Group

Date: 4/2022



- BUILDING CODES REQUIRE 2 LAYERS OVER WOOD BASED SUBSTRATES. COMPLY WITH ALL LOCAL CODE REQUIREMENTS.
- 2. OTHER APPROVED SCRATCH AND BROWN COATS MAY BE ACCEPTABLE. CONSULT DRYVIT FOR SPECIFICS.

The architecture, engineering, and design of the project using the Dryvit products are the responsibility of the project's design professional. All products and systems must comply with local building codes and standards. This detail is for general information and guidance only and Dryvit specifically disclaims any liability for the use of this detail. The project design professional determines, in its sole discretion, whether this detail or a functionally equivalent detail is best suited for the project. This detail is subject to change without notice. Contact Dryvit to ensure you have the most recent version.

### **Commercial Cement Plaster 2™**



Detail: Parapet Flashing

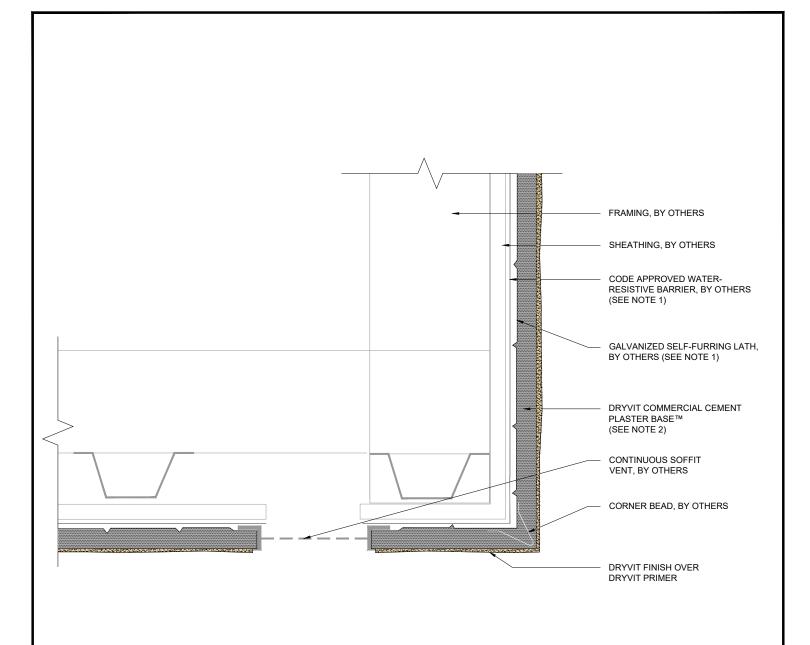
Drawn by: KAB Checked by: KK Scale: NTS Date: 4/2022

Www.tremcocpg.com

File Name:

CCP-2 14





#### NOTE:

- BUILDING CODES REQUIRE 2 LAYERS OVER WOOD BASED SUBSTRATES. COMPLY WITH ALL LOCAL CODE REQUIREMENTS.
- 2. OTHER APPROVED SCRATCH AND BROWN COATS MAY BE ACCEPTABLE. CONSULT DRYVIT FOR SPECIFICS.

The architecture, engineering, and design of the project using the Dryvit products are the responsibility of the project's design professional. All products and systems must comply with local building codes and standards. This detail is for general information and guidance only and Dryvit specifically disclaims any liability for the use of this detail. The project design professional determines, in its sole discretion, whether this detail or a functionally equivalent detail is best suited for the project. This detail is subject to change without notice. Contact Dryvit to ensure you have the most recent version.

### **Commercial Cement Plaster 2™**



Detail: Soffit with Continuous Vent

Drawn by: KAB

Checked by: KK

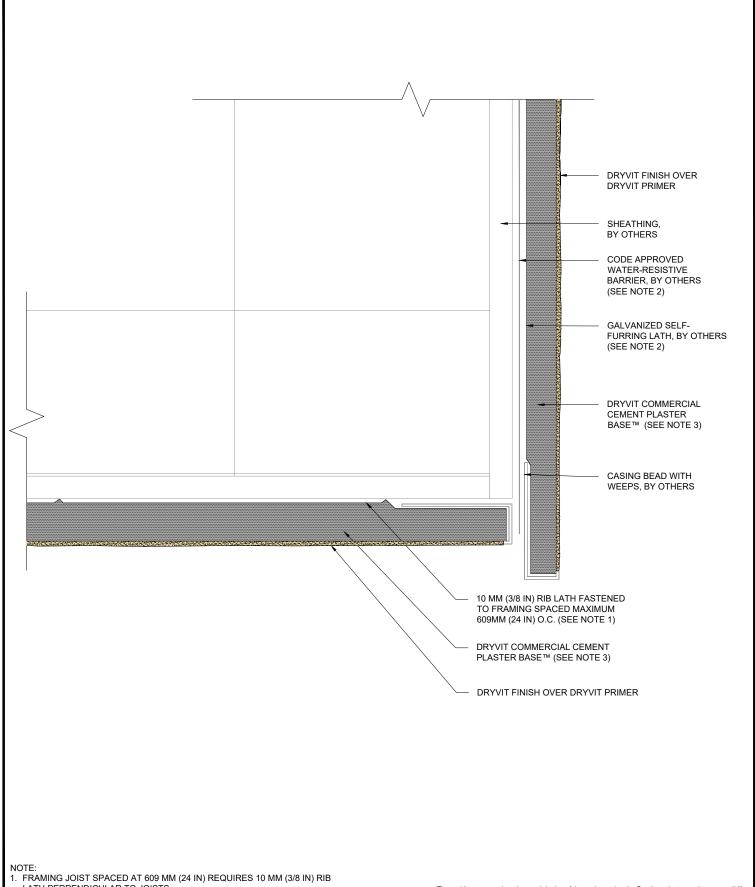
Scale: NTS

Date: 4/2022

File Name:

CCP-2 15





- LATH PERPENDICULAR TO JOISTS.
- 2. BUILDING CODES REQUIRE 2 LAYERS OVER WOOD BASED SUBSTRATES. COMPLY WITH ALL LOCAL CODE REQUIREMENTS.
- 3. OTHER APPROVED SCRATCH AND BROWN COATS MAY BE ACCEPTABLE. CONSULT DRYVIT FOR SPECIFICS.

The architecture, engineering, and design of the project using the Dryvit products are the responsibility of the project's design professional. All products and systems must comply with local building codes and standards. This detail is for general information and guidance only and Dryvit specifically disclaims any liability for the use of this detail. The project design professional determines, in its sole discretion, whether this detail or a functionally equivalent detail is best suited for the project. This detail is subject to change without notice. Contact Dryvit to ensure you have the most recent version.

### **Commercial Cement Plaster 2™**



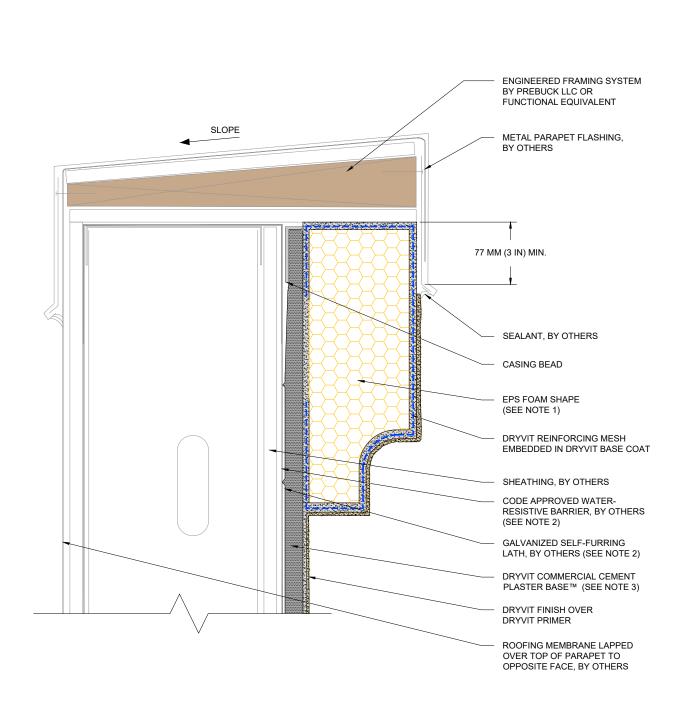
Detail: Soffit / Fascia Intersection Drawn by: KAB Checked by: KK

Scale: NTS Date: 4/2022 www.tremcocpg.com

CCP-2 16

File Name:





- ADHESIVLY ATTACH EPS SHAPE TO CEMENT PLASTER BASE COAT WITH DRYVIT GENESIS® OR GENESIS® DM BASE COAT.
- 2. BUILDING CODES REQUIRE 2 LAYERS OVER WOOD BASED SUBSTRATES. COMPLY WITH ALL LOCAL CODE REQUIREMENTS.
- 3. OTHER APPROVED SCRATCH AND BROWN COATS MAY BE ACCEPTABLE. CONSULT DRYVIT FOR SPECIFICS.

The architecture, engineering, and design of the project using the Dryvit products are the responsibility of the project's design professional. All products and systems must comply with local building codes and standards. This detail is for general information and guidance only and Dryvit specifically disclaims any liability for the use of this detail. The project design professional determines, in its sole discretion, whether this detail or a functionally equivalent detail is best suited for the project. This detail is subject to change without notice. Contact Dryvit to ensure you have the most recent version.

### **Commercial Cement Plaster 2™**



Detail: EPS Cornice

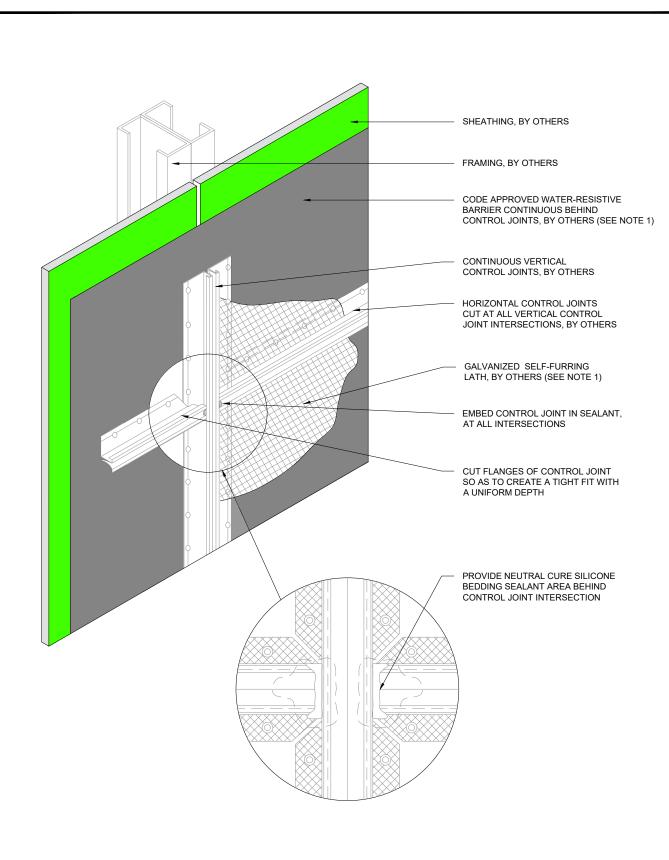
Drawn by: KAB Checked by: KK Scale: NTS Date: 4/2022

Www.tremcocpg.com

File Name:

CCP-2 17





- BUILDING CODES REQUIRE 2 LAYERS OVER WOOD BASED SUBSTRATES. COMPLY WITH ALL LOCAL CODE REQUIREMENTS.
- 2. LATH TO LAP OVER CONTROL JOINT FLANGES.
- 3. FRAMING BACKING IS REQUIRED AT ALL CONTROL JOINTS.

The architecture, engineering, and design of the project using the Dryvit products are the responsibility of the project's design professional. All products and systems must comply with local building codes and standards. This detail is for general information and guidance only and Dryvit specifically disclaims any liability for the use of this detail. The project design professional determines, in its sole discretion, whether this detail or a functionally equivalent detail is best suited for the project. This detail is subject to change without notice. Contact Dryvit to ensure you have the most recent version.

### **Commercial Cement Plaster 2™**



Detail: Expansion Joint Intersection

Drawn by: KAB

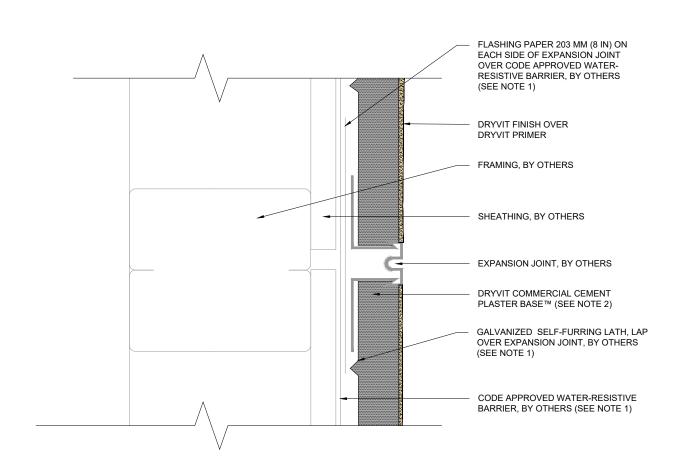
Checked by: KK

Scale: NTS

Date: 4/2022

CCP-2 18





- 1. BUILDING CODES REQUIRE 2 LAYERS OVER WOOD BASED SUBSTRATES. COMPLY WITH ALL LOCAL CODE REQUIREMENTS.
- 2. OTHER APPROVED SCRATCH AND BROWN COATS MAY BE ACCEPTABLE. CONSULT DRYVIT FOR SPECIFICS.

The architecture, engineering, and design of the project using the Dryvit products are the responsibility of the project's design professional. All products and systems must comply with local building codes and standards. This detail is for general information and guidance only and Dryvit specifically disclaims any liability for the use of this detail. The project design professional determines, in its sole discretion, whether this detail or a functionally equivalent detail is best suited for the project. This detail is subject to change without notice. Contact Dryvit to ensure you have the most recent version.

### **Commercial Cement Plaster 2™**

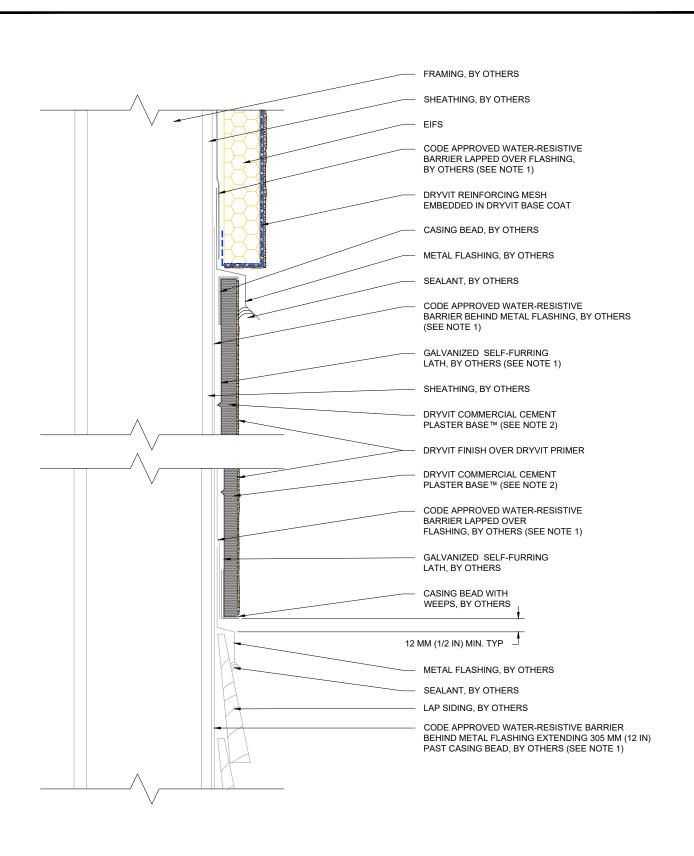


Detail: Horizontal or Vertical Expansion Joint Drawn by: KAB Checked by: KK Scale: NTS File Name:

TREMCO CCP-2 19

www.tremcocpg.com

Date: 4/2022



- BUILDING CODES REQUIRE 2 LAYERS OVER WOOD BASED SUBSTRATES. COMPLY WITH ALL LOCAL CODE REQUIREMENTS.
- 2. OTHER APPROVED SCRATCH AND BROWN COATS MAY BE ACCEPTABLE. CONSULT DRYVIT FOR SPECIFICS.

The architecture, engineering, and design of the project using the Dryvit products are the responsibility of the project's design professional. All products and systems must comply with local building codes and standards. This detail is for general information and guidance only and Dryvit specifically disclaims any liability for the use of this detail. The project design professional determines, in its sole discretion, whether this detail or a functionally equivalent detail is best suited for the project. This detail is subject to change without notice. Contact Dryvit to ensure you have the most recent version.

### **Commercial Cement Plaster 2™**



Detail: Termination at EIFS / Lap Siding

Drawn by: KAB

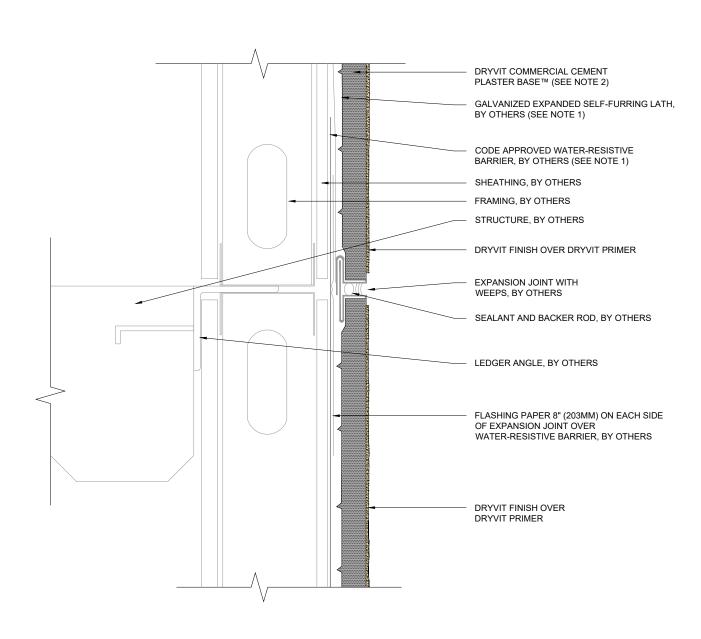
Checked by: KK

Scale: NTS

Date: 4/2022

CCP-2 20





- BUILDING CODES REQUIRE 2 LAYERS OVER WOOD BASED SUBSTRATES. COMPLY WITH ALL LOCAL CODE REQUIREMENTS.
- 2. OTHER APPROVED SCRATCH AND BROWN COATS MAY BE ACCEPTABLE. CONSULT DRYVIT FOR SPECIFICS.

The architecture, engineering, and design of the project using the Dryvit products are the responsibility of the project's design professional. All products and systems must comply with local building codes and standards. This detail is for general information and guidance only and Dryvit specifically disclaims any liability for the use of this detail. The project design professional determines, in its sole discretion, whether this detail or a functionally equivalent detail is best suited for the project. This detail is subject to change without notice. Contact Dryvit to ensure you have the most recent version.

### **Commercial Cement Plaster 2™**

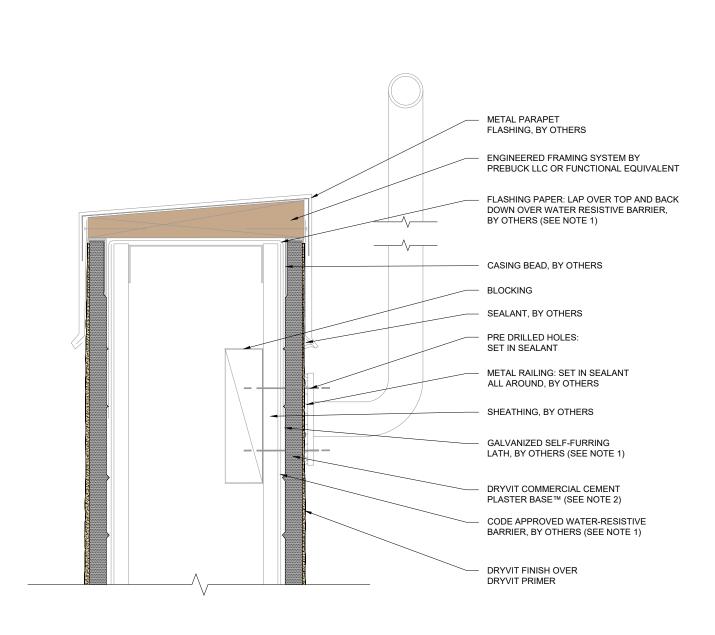


Detail: Two-Piece Horizontal Expansion Joint

Drawn by: Checked by: KK Scale: NTS Date: 4/2022

Www.tremcocpg.com





- BUILDING CODES REQUIRE 2 LAYERS OVER WOOD BASED SUBSTRATES. COMPLY WITH ALL LOCAL CODE REQUIREMENTS.
- 2. OTHER APPROVED SCRATCH AND BROWN COATS MAY BE ACCEPTABLE. CONSULT DRYVIT FOR SPECIFICS.

The architecture, engineering, and design of the project using the Dryvit products are the responsibility of the project's design professional. All products and systems must comply with local building codes and standards. This detail is for general information and guidance only and Dryvit specifically disclaims any liability for the use of this detail. The project design professional determines, in its sole discretion, whether this detail or a functionally equivalent detail is best suited for the project. This detail is subject to change without notice. Contact Dryvit to ensure you have the most recent version.

### **Commercial Cement Plaster 2™**

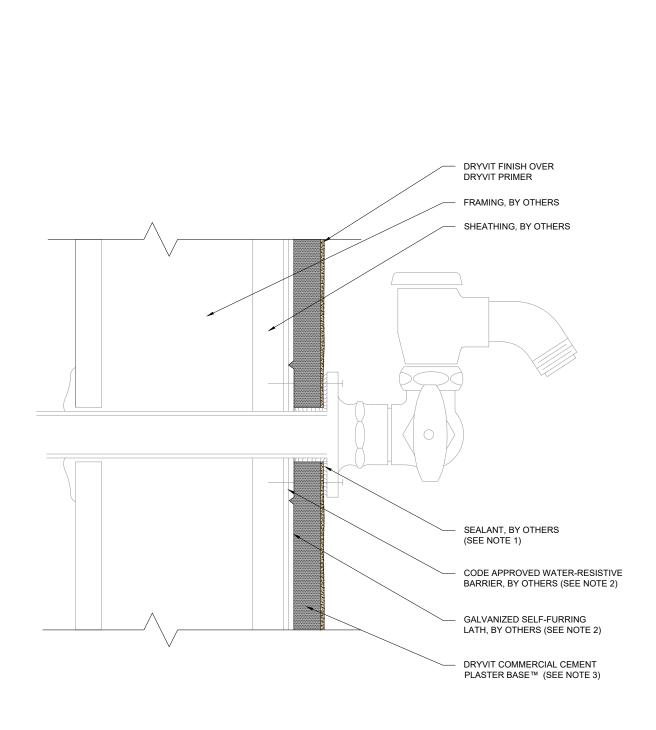


Detail: Pipe Railing Attachment

Drawn by: Checked by: KK Scale: NTS Date: 4/2022

Www.tremcocpg.com





- 1. PRE-DRILLED HOLES SET IN SEALANT.
- 2. BUILDING CODES REQUIRE 2 LAYERS OVER WOOD BASED SUBSTRATES. COMPLY WITH ALL LOCAL CODE REQUIREMENTS.
- 3. OTHER APPROVED SCRATCH AND BROWN COATS MAY BE ACCEPTABLE. CONSULT DRYVIT FOR SPECIFICS.

The architecture, engineering, and design of the project using the Dryvit products are the responsibility of the project's design professional. All products and systems must comply with local building codes and standards. This detail is for general information and guidance only and Dryvit specifically disclaims any liability for the use of this detail. The project design professional determines, in its sole discretion, whether this detail or a functionally equivalent detail is best suited for the project. This detail is subject to change without notice. Contact Dryvit to ensure you have the most recent version.

### Commercial Cement Plaster 2™



Detail: Hose Bib Penetration

Drawn by:

Checked by: KK

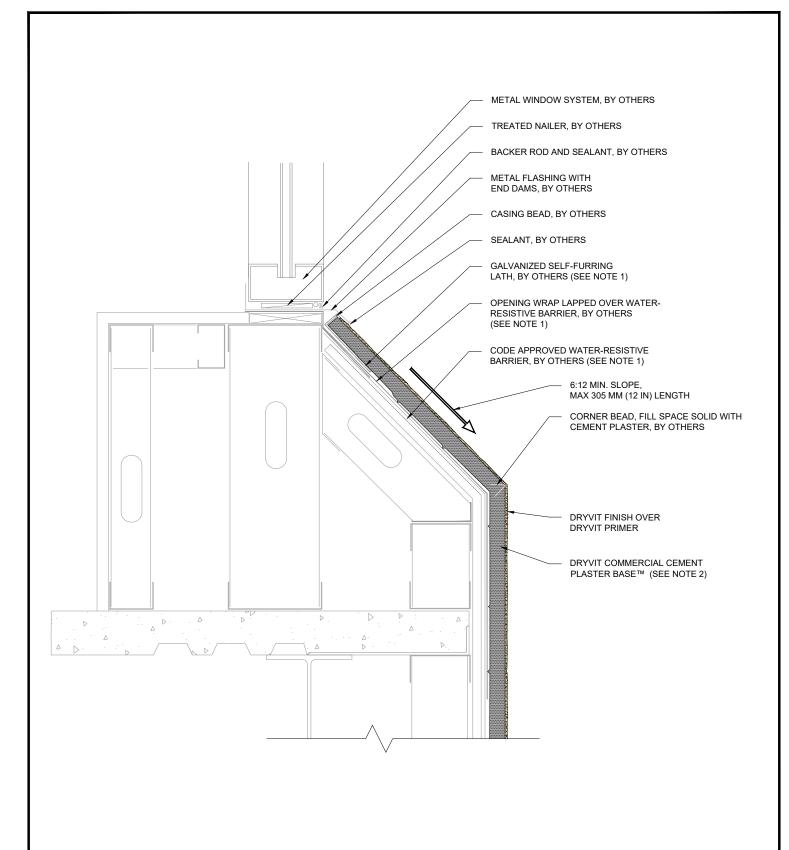
Scale: NTS

Date: 4/2022

File Name:

CCP-2 23





- BUILDING CODES REQUIRE 2 LAYERS OVER WOOD BASED SUBSTRATES. COMPLY WITH ALL LOCAL CODE REQUIREMENTS.
- 2. OTHER APPROVED SCRATCH AND BROWN COATS MAY BE ACCEPTABLE. CONSULT DRYVIT FOR SPECIFICS.

The architecture, engineering, and design of the project using the Dryvit products are the responsibility of the project's design professional. All products and systems must comply with local building codes and standards. This detail is for general information and guidance only and Dryvit specifically disclaims any liability for the use of this detail. The project design professional determines, in its sole discretion, whether this detail or a functionally equivalent detail is best suited for the project. This detail is subject to change without notice. Contact Dryvit to ensure you have the most recent version.

### **Commercial Cement Plaster 2™**



Detail: Sloped Sill

Drawn by: Checked by: KK Scale: NTS Date: 4/2022

Www.tremcoopg.com

