Commercial Cement Plaster 5[™]



A Furred Rainscreen, Fiberglass Reinforced Portland Cement Plaster with Backstop® NTX[™] Air/Water-Resistive Barrier and Fiberglass Reinforced Surface Impact Layer DS828

Commercial Cement Plaster (CCP) 5 Installation Details

Table of Contents

Detail

CCP-5 CUTAWAY	CCP-5 1
FLOOR LINE JOINT WITH FLASHING	CCP-5 2
OPENING PREPARATION-	CCP-5 3
BACKSTOP® NTX/AQUAFLASH® SYSTEM	
SYSTEM INSTALLATION AT WINDOW	CCP-54
TERMINATION AT FLANGED WINDOW- SILL / JAMB	CCP-55
TERMINATION AT FLANGED WINDOW- HEAD / JAMB	CCP-5 6
TERMINATION AT STOREFRONT WINDOW-	CCP-5 7
SILL / JAMB	
TERMINATION AT STOREFRONT WINDOW-	CCP-5 8
HEAD / JAMB	
TERMINATION AT RAILING ATTACHMENT	CCP-5 9
TERMINATION AT DRYER VENT	CCP-5 10
TERMINATION AT ROOF / PARAPET	CCP-5 11
TERMINATION AT ROOF / WALL INTERSECTION	CCP-5 12
TERMINATION AT PARAPET / WALL INTERSECTION	CCP-5 13
TERMINATION AT DECK	CCP-5 14
TERMINATION AT SOFFIT	CCP-5 15
CEMENT PLASTER CONTROL JOINTS	CCP-5 16
	00.010

NOTE:

DRYVIT MAKES NO REPRESENTATION REGARDING CONFORMITY OF ITS SUGGESTIONS TO MODEL BUILDING CODES, ENGINEERING CRITERIA, SPECIFIC APPLICATIONS, OR PROJECT LOCATIONS. ALL COMPONENTS INDICATED IN ILLUSTRATIONS, AS WELL AS OTHERS THAT MAY BE REQUIRED FOR THE INTEGRITY OF THE SYSTEM SHALL BE DESIGNED, DETAILED, AND ENGINEERED BY REPRESENTATIVES OF THE ARCHITECT, OWNER, OR CONTRACTOR TO BE IN CONFORMANCE WITH MODEL CODES, ARCHITECTURAL, AND ENGINEERING REQUIREMENTS PERTAINING TO SPECIFIC BUILDING PROJECTS.

DRYVIT MAKES NO WARRANTY, EXPRESSED OR IMPLIED, AS TO THE ARCHITECTURAL DESIGN, ENGINEERING, OR WORKMANSHIP OF PROJECTS UTILIZING DRYVIT SYSTEMS OR PRODUCTS.

THE LIABILITIES OF DRYVIT SHALL BE AS STATED IN THE DRYVIT STANDARD WARRANTY. CONTACT DRYVIT FOR A FULL AND COMPLETE COPY OF THE WARRANTY. The architecture, engineering, and design of the project using the Dryvit products are the responsibility of the project's design professional. All products and systems must comply with local building codes and standards. This detail is for general information and guidance only and Dryvit specifically disclaims any liability for the use of this detail. The project design professional determines, in its sole discretion, whether this detail or a functionally equivalent detail is best suited for the project. This detail is subject to change without notice. Contact Dryvit to ensure you have the most recent version.

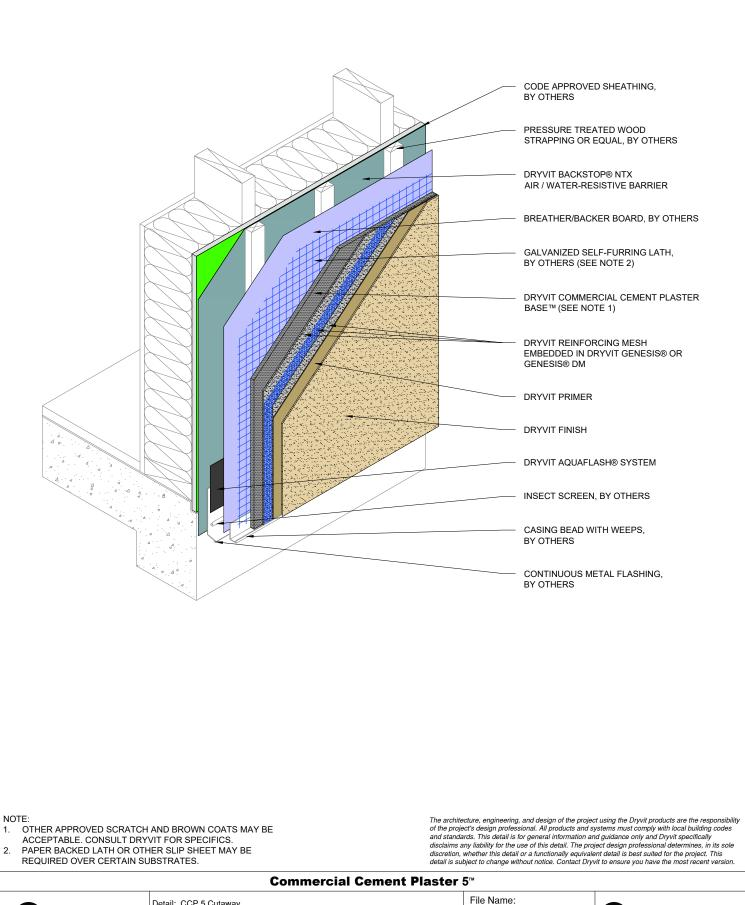
Commercial Cement Plaster 5™



 Detail: Table of Contents
 File Name:

 Drawn by: KAB
 Checked by: KK
 Scale: NTS
 Date: 4/2022
 CCP-5 TOC





Detail: CCP 5 Cutaway
Dryvit Technical Support: 800-556-7752
Detail: CCP 5 Cutaway
Drawn by: KAB
Checked by: KK

www.tremcocpg.com

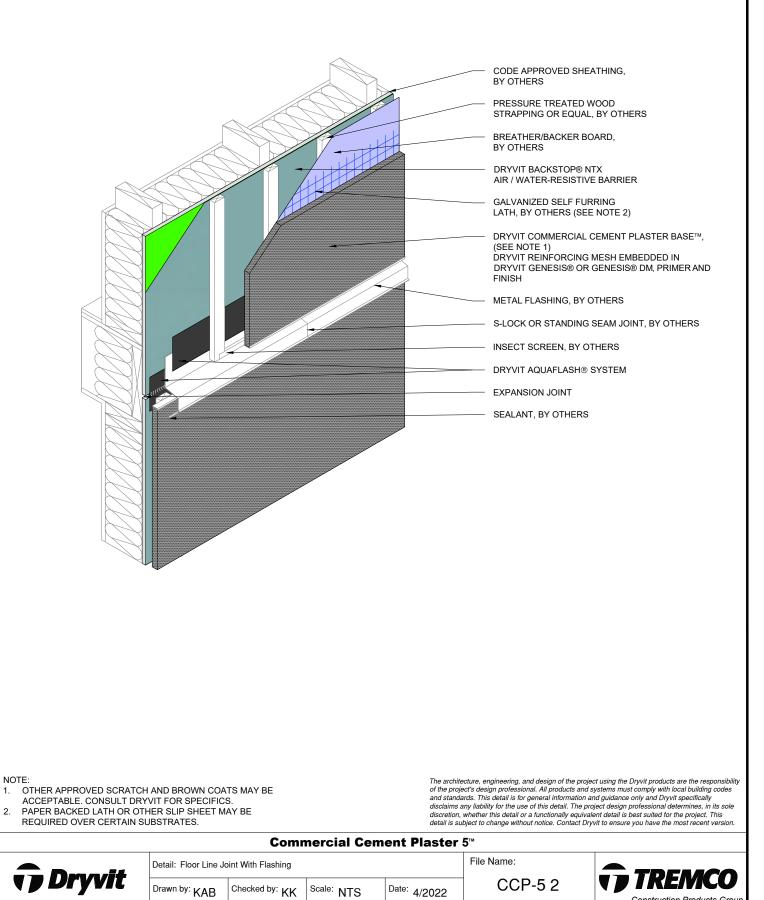
Date: 4/2022

Scale: NTS

CCP-5 1

TREMCO

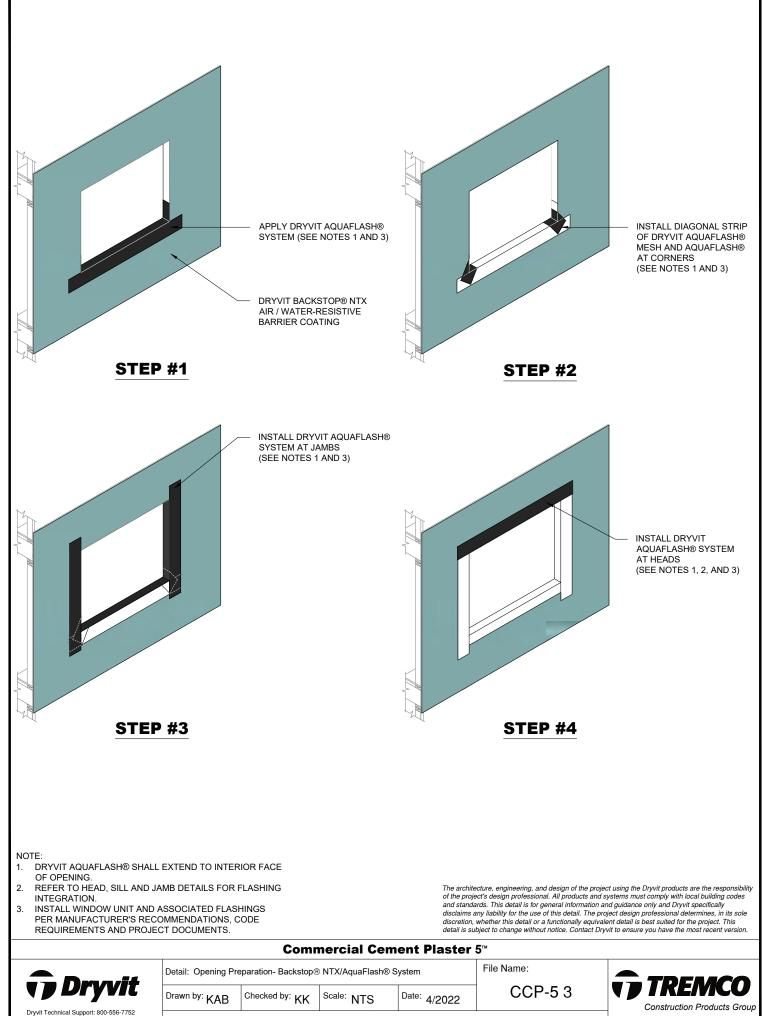
Construction Products Group



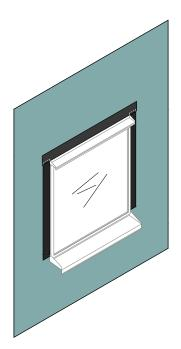
Dryvit Technical Support: 800-556-7752

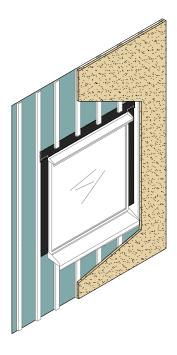
www.tremcocpg.com

Construction Products Group



cocpg.com





INSTALL WINDOW, SILL AND HEAD FLASHING AND APPLY DRYVIT AQUAFLASH® SYSTEM OVER HEAD FLASHING

INSTALL STRAPPING AND CEMENT PLASTER SYSTEM

The architecture, engineering, and design of the project using the Dryvit products are the responsibility of the project's design professional. All products and systems must comply with local building codes and standards. This detail is for general information and guidance only and Dryvit specifically disclaims any liability for the use of this detail. The project design professional determines, in its sole discretion, whether this detail or a functionally equivalent detail is best suited for the project. This detail is subject to change without notice. Contact Dryvit to ensure you have the most recent version.

Scale: NTS

Detail: System Installation at Window

Drawn by: KAB

Checked by: KK



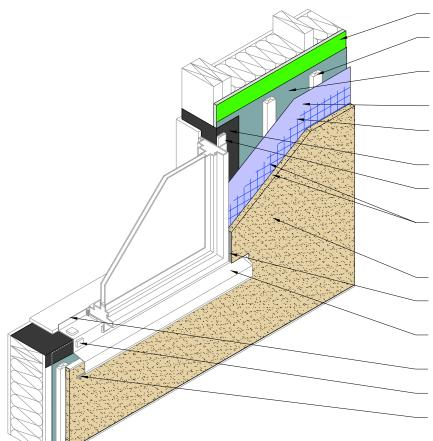
Commercial Cement Plaster 5™

File Name: CCP-5 4



www.tremcocpg.com

Date: 4/2022



CODE APPROVED SHEATHING, BY OTHERS

PRESSURE TREATED WOOD STRAPPING OR EQUAL, BY OTHERS

DRYVIT BACKSTOP® NTX AIR / WATER-RESISTIVE BARRIER

BREATHER/BACKER BOARD, BY OTHERS

GALVANIZED SELF-FURRING LATH, BY OTHERS (SEE NOTE 2)

DRYVIT AQUAFLASH® SYSTEM

CONTINUOUS WINDOW PERIMETER STRAPPING, BY OTHERS

DRYVIT COMMERCIAL CEMENT PLASTER BASE™, (SEE NOTE 1) DRYVIT REINFORCING MESH EMBEDDED IN DRYVIT GENESIS® OR GENESIS® DM

DRYVIT PRIMER AND DRYVIT FINISH

MIN. 13 MM (1/2 IN) SEALANT JOINT WITH CLOSED CELL BACKER ROD, BY OTHERS

WINDOW BASE FLASHING WITH END DAMS, BY OTHERS

METAL ANGLE, BY OTHERS

INTERMITTENT SHIM, BY OTHERS

SEALANT, BY OTHERS

NOTE:

1. OTHER APPROVED SCRATCH AND BROWN COATS MAY BE

Drawn by: KAB

ACCEPTABLE. CONSULT DRYVIT FOR SPECIFICS. 2. PAPER BACKED LATH OR OTHER SLIP SHEET MAY BE REQUIRED OVER CERTAIN SUBSTRATES. The architecture, engineering, and design of the project using the Dryvit products are the responsibility of the project's design professional. All products and systems must comply with local building codes and standards. This detail is for general information and guidance only and Dryvit specifically disclaims any liability for the use of this detail. The project design professional determines, in its sole discretion, whether this detail or a functionally equivalent detail is best suited for the project. This detail is subject to change without notice. Contact Dryvit to ensure you have the most recent version.



Commercial Cement Plaster 5™

Scale: NTS

Detail: Termination at Flanged Window- Sill / Jamb

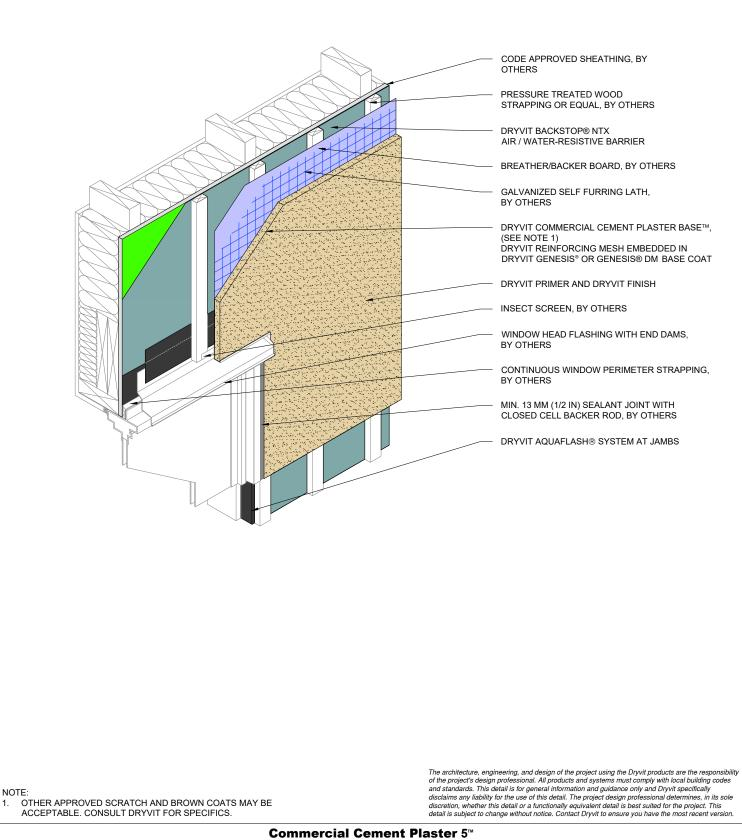
Checked by: KK

File Name: CCP-5 5



www.tremcocpg.com

Date: 4/2022





1.

Detail: Termination at Flanged Window-Head / Jamb

Checked by: KK

Drawn by: KAB

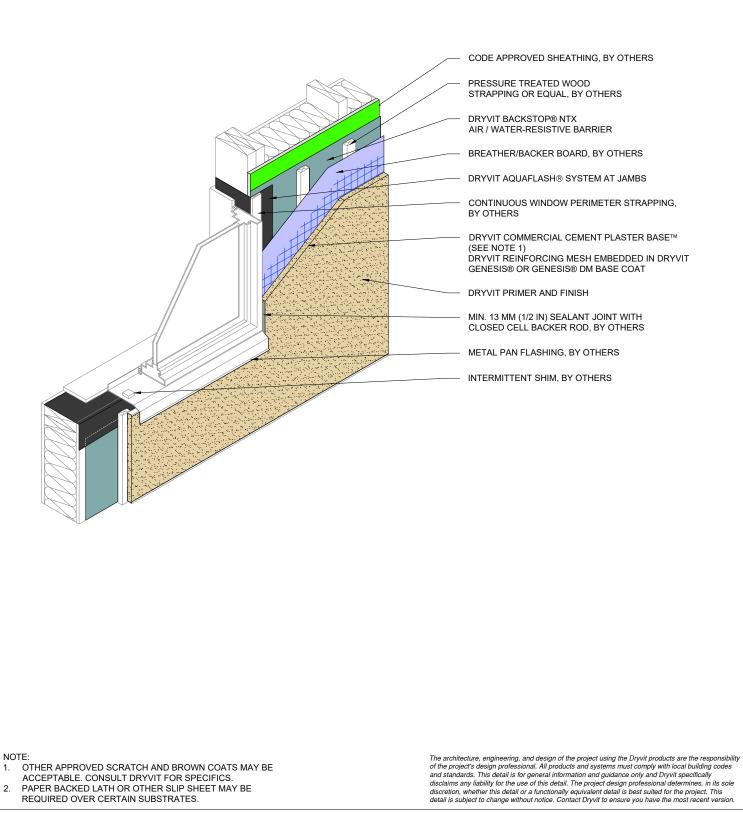
File Name: CCP-5 6



www.tremcocpg.com

Date: 4/2022

Scale: NTS



Commercial Cement Plaster 5™



www.tremcocpg.com

Date: 4/2022

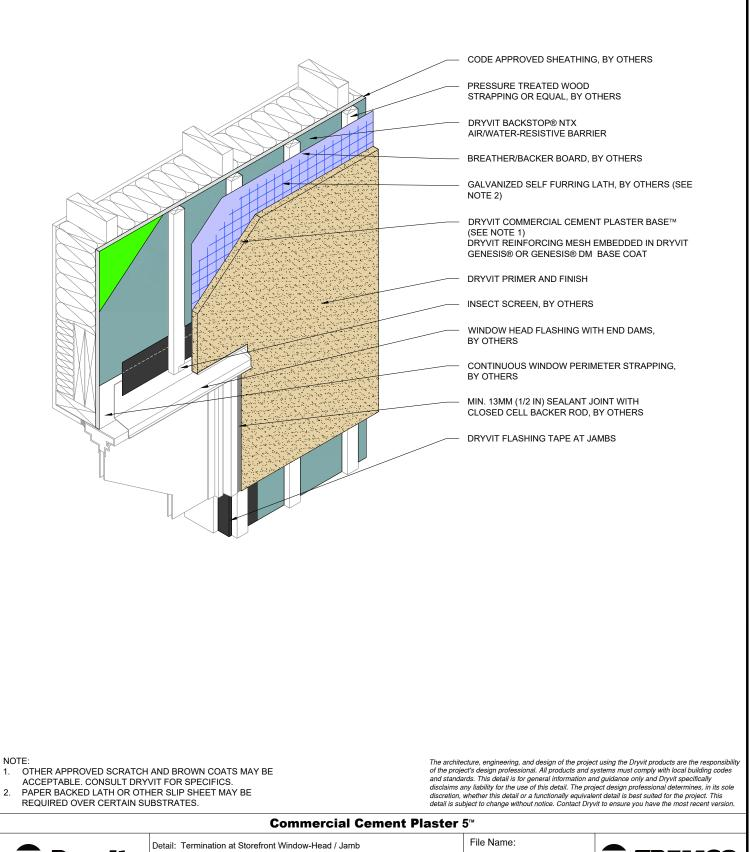
Scale: NTS

Checked by: KK

CCP-57

File Name:







CCP-58



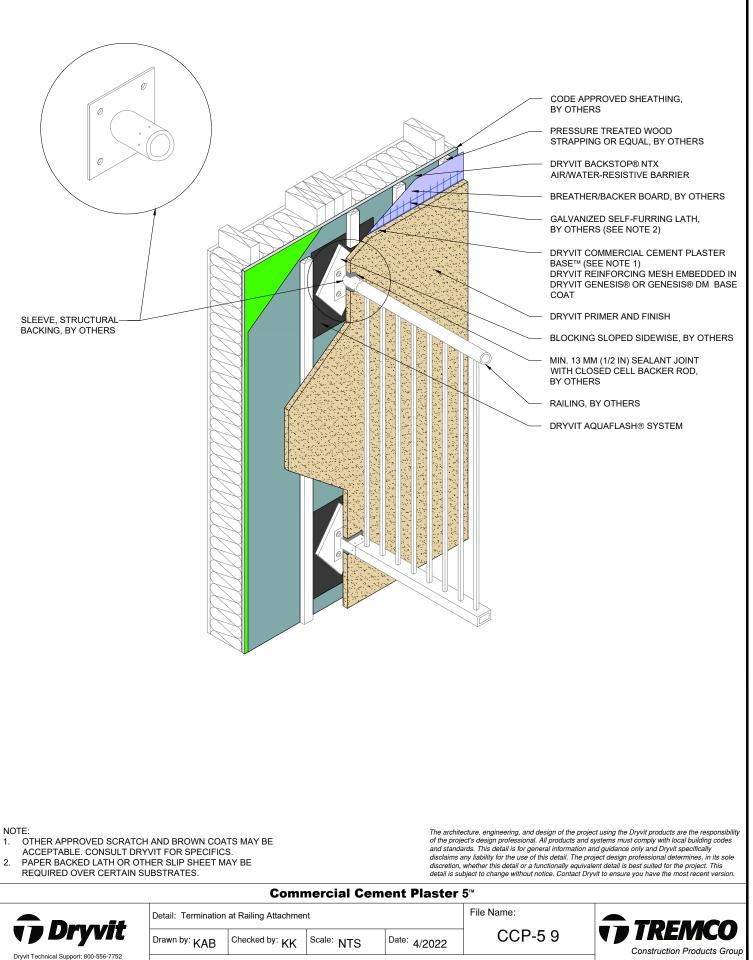
www.tremcocpg.com

Date: 4/2022

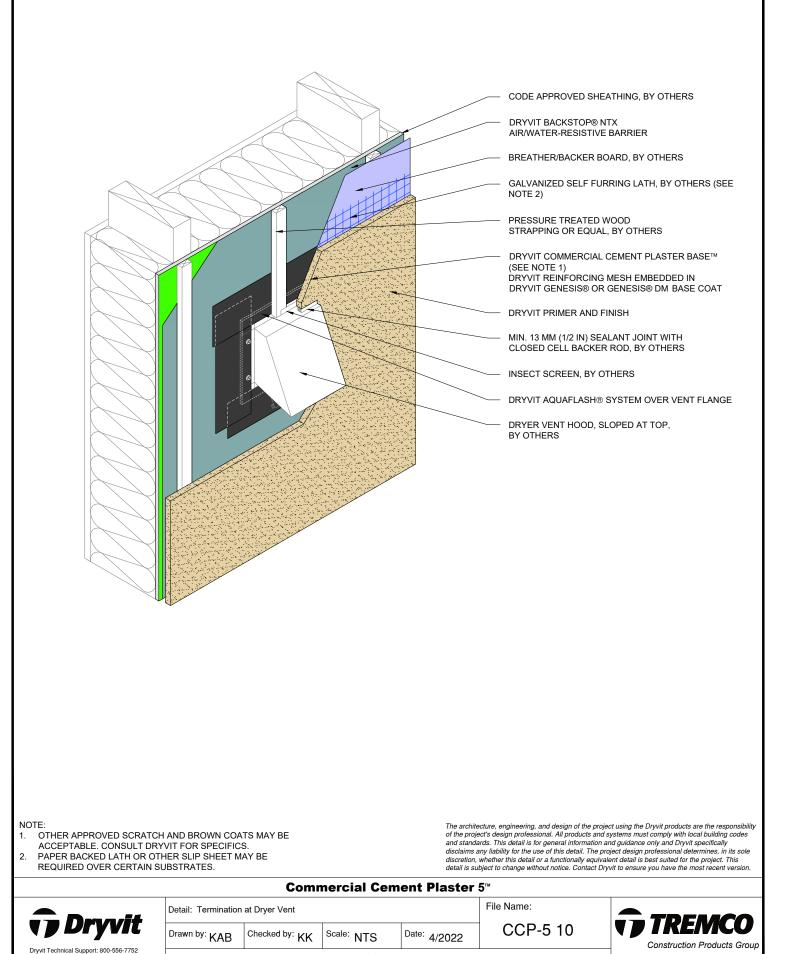
Scale: NTS

Checked by: KK

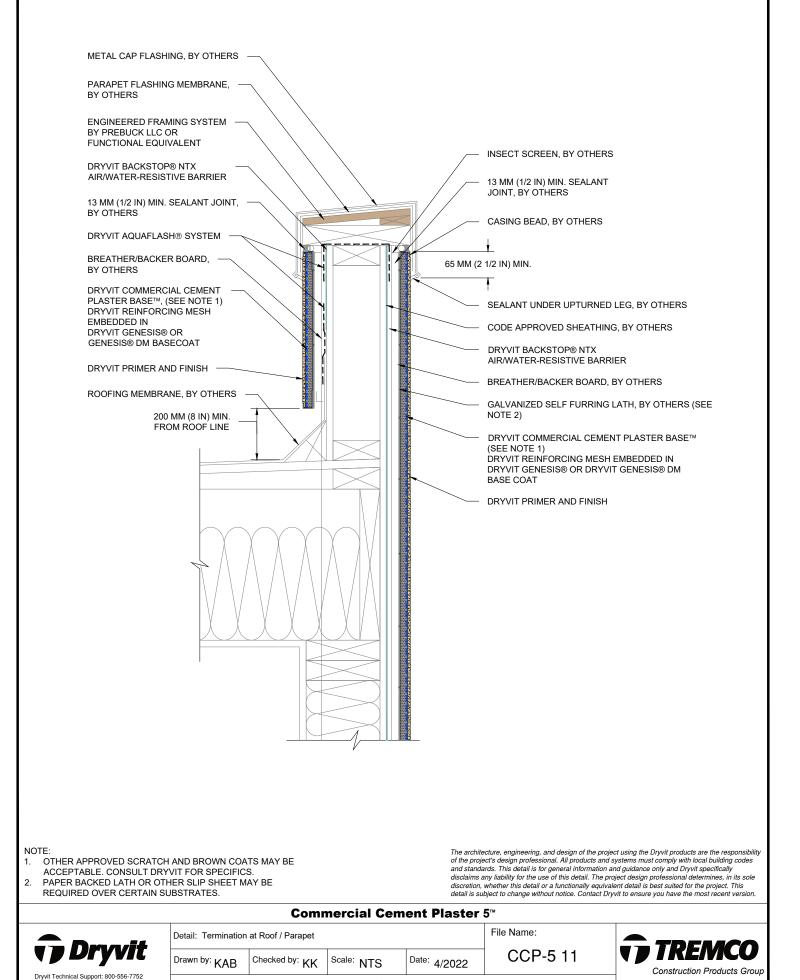
Drawn by: KAB

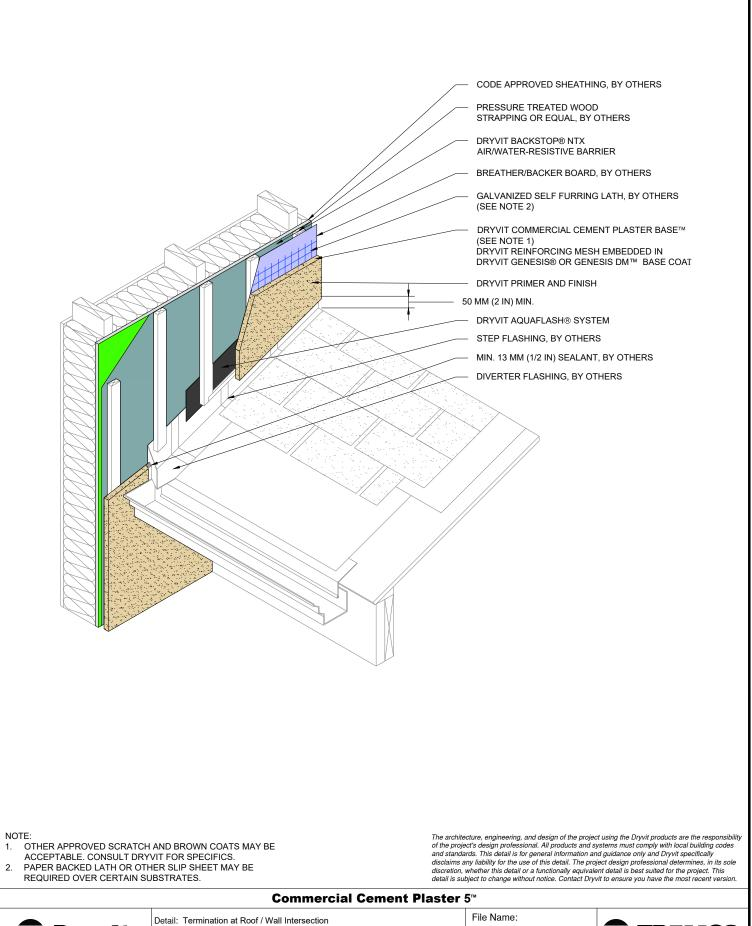


emcocpg.com



emcocpg.com





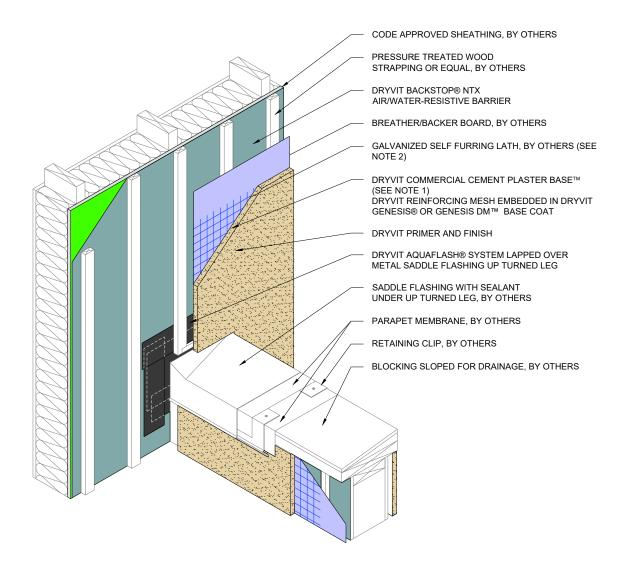
Drawn by: KAB

www.tremcocpg.com

Scale: NTS

Checked by: KK

Date: 4/2022 CCP-5 12



NOTE:

1. OTHER APPROVED SCRATCH AND BROWN COATS MAY BE ACCEPTABLE. CONSULT DRYVIT FOR SPECIFICS.

Drawn by: KAB

Detail: Termination at Parapet / Wall Intersection

Checked by: KK

The architecture, engineering, and design of the project using the Dryvit products are the responsibility of the project's design professional. All products and systems must comply with local building codes and standards. This detail is for general information and guidance only and Dryvit specifically disclaims any liability for the use of this detail. The project design professional determines, in its sole discretion, whether this detail or a functionally equivalent detail is best suited for the project. This detail is subject to change without notice. Contact Dryvit to ensure you have the most recent version.

Dryvit Technical Support: 800-556-7752

Commercial Cement Plaster 5™

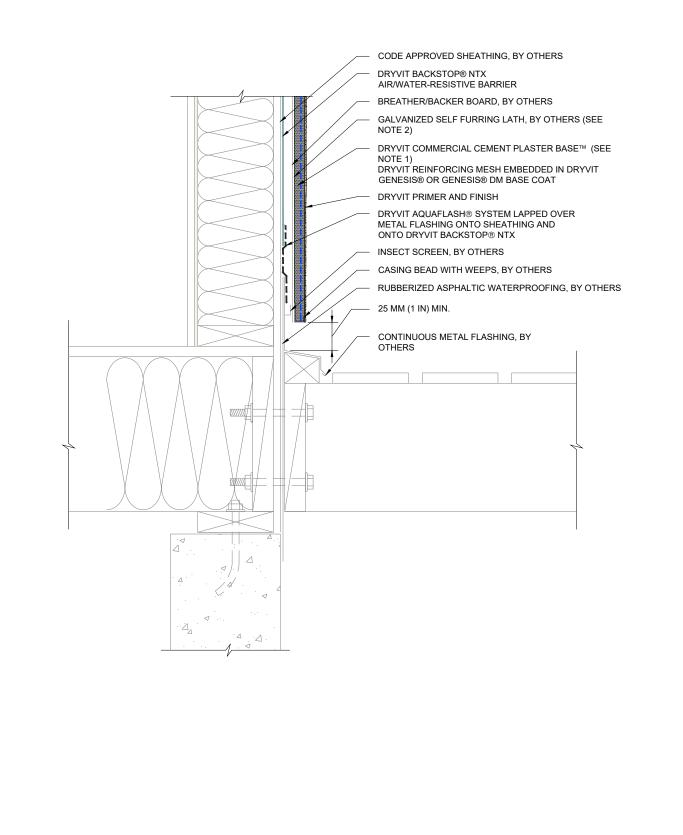
File Name: CCP-5 13



www.tremcocpg.com

Date: 4/2022

Scale: NTS



NOTE:

- 1. OTHER APPROVED SCRATCH AND BROWN COATS MAY BE
- ACCEPTABLE. CONSULT DRYVIT FOR SPECIFICS. 2. PAPER BACKED LATH OR OTHER SLIP SHEET MAY BE REQUIRED OVER CERTAIN SUBSTRATES.

The architecture, engineering, and design of the project using the Dryvit products are the responsibility of the project's design professional. All products and systems must comply with local building codes and standards. This detail is for general information and guidance only and Dryvit specifically disclaims any liability for the use of this detail. The project design professional determines, in its sole discretion, whether this detail or a functionally equivalent detail is best suited for the project. This detail is subject to change without notice. Contact Dryvit to ensure you have the most recent version.

Commercial Cement Plaster 5™



 Detail: Termination at Deck
 File Name:

 Drawn by: KAB
 Checked by: KK
 Scale: NTS
 Date: 4/2022



