

# PRODUCT DATA SHEET DSF System

NSF-Compliant Watertight Joint System



DSF sample shown here is displayed in substrate mock-up

### **Product Description**

Featuring a silicone-bellows sealing surface and backed by an integral, pressure-resisting impregnated foam backing, the **DSF System** by Sika Emseal provides a lasting solution to joint sealing applications in environments needing to adhere to NSF standards. The silicone bellows are compliant to NSF/ANSI Standard 61 for contact with food in food production and preparation areas. It also provides a seal which will not pose a contamination risk to liquids or solids which may be ingested.

The **DSF System** is also in compliance with FDA Regulation CFR 177.2600 for indirect contact with food. The system is comprised of (see Figure 1) precompressed, silicone-and-impregnated-foam hybrid installed into field-applied epoxy adhesive on the joint faces with the silicone bellows locked to the joint faces with a silicone sealant band. The DSF system features EMSEAL's microsphere-modified acrylic adhesive infused into the cellular foam base material.

### **Uses and Applications**

Manufactured to resist and not contaminate conditions found when expansion systems contact food products. Some examples are:

- Food Production Plants
- Restaurants
- Cafeterias
- Food Storage
- Food Preparation Areas
- Spill Guards
- · Proximity to Cleanable, Wipeable, Nonporous Surfaces

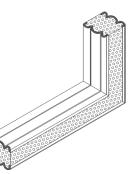
### Features

**Watertight** – DSF System is installed with the tensionless silicone bellows facing the liquid ensuring that watertightness is achieved.

**BUILDING TRUST** 

**Non-Invasive Anchoring** – there are no hard metal-to-substrate connections with DSF System. This includes embedded pins, anchors, screws, bolts or tracks, trays or rails. The system is locked to the joint faces by means of the 1) backpressure of the foam; 2) the epoxy adhesive, and 3) the injected silicone sealant band at the joint face to foam-and-silicone-bellows interface.

Continuity of Seal — as in all Emseal expansion joint systems, continuity of seal through changes in plane and direction is an essential performance differentiator. DSF System is manufactured in straightrun sticks which are joined in the field with Emseal's exclusive "Universal-90's" which are factoryfabricated single-piece 90-degree units. In addition to guaranteeing watertightness, Emseal's "Universal-90's" allow for much faster and secure installation by eliminating field cutting at angles. And because they are coated on both sides they can easily be installed at inside and outside corners as needed. (See Figure 3)

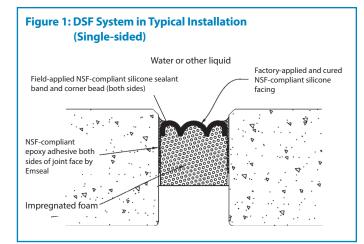


Emseal's Factory-fabricated Universal-90 US Patent No. 9,200,437 Patent Pending

**Double-Sided Straight-Run Option** – DSF System is also available with double-sided protection manufactured with the chemicalresistant bellows on both sides of straight lengths for use in applications where contamination from two sides is possible. (See Figure 2)

**Movement Capability** – +25% and -25% (50% total) of nominal material size. (See "Performance")

**Versatility** – The standard DSF System silicone color is white. Uniform bellows appearance, chemical resistance, and ability to handle variations in joint size through size-switching are among other system features.



### Figure 2: DSF System in Installation Where Contamination from Both Sides is Possible (Double-sided)

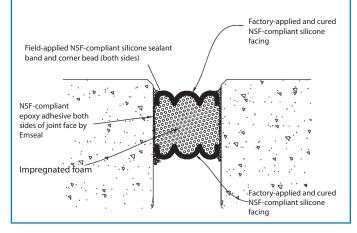
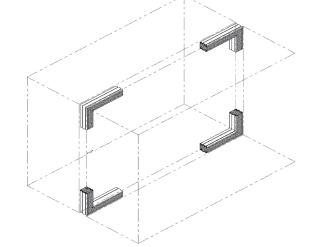


Figure 3: EMSEAL's warranted-watertight, factory-fabricated Universal-90's at inside and outside corners ensure continuity of seal while eliminating field execution of directional changes.



### Performance

Capable of movements of +25%, -25% (50% total) of nominal material size.

Standard sizes from 1/2" (12mm) to 4" (100mm).

Substrates must be solid, parallel, plumb and capable of resisting 2.5 psi backpressure from the foam

DSF will maintain its watertight capabilities and shape under a constant submerged depth (headwater pressure) of up to 5 feet. For greater depths consider Emseal's Submerseal (up to 30 feet).

For continuous immersion and in depths with a head pressure greater than 5-feet, Emseal recommends the substitution of it single-bellows, NSF/ANSI Standard 61 compliant SUBMERSEAL.

## **Composition**

- DSF is produced by coating an impregnated cellular foam with a chemical-resistant silicone liquid sealant.
- The silicone external facing is factory-applied to the foam at a width greater than the maximum offered extension and is cured before final compression.
- Silicone application and curing takes place in a factory-controlled environment. In contrast to field-applied liquid sealant and backer rod installations, no movement takes place during curing that can cause deformation or stresses in the material.
- When compressed, a bellows is created in the coating. As joint movement occurs the bellows simply folds and unfolds free of tension on the bondline, and virtually free of tensile stresses in the silicone material.
- The foam provides a resilient backing to the silicone coating, making the system capable of resisting head pressure and reasonable transient point loads.
- DSF is supplied in 6.56 LF (2m) shrink-wrapped lengths (sticks). "Universal-90" factory-fabricated corners with a standard length of 6-inches (one leg) and 12-inches (other leg) are also available. DSF is precompressed to less than the joint size for easy insertion. After removal from the shrink-wrap and hard board restraining packaging, it expands gradually.





Table 1: Typical Physical Properties of DSF Impregnated Foam							
Property	Value	Test Method					
Base Material	Cellular, high density, polyurethane foam	N/A					
Impregnation	Proprietary, modified, water-based, acrylic	N/A					
Temp. Service Range High Low	185°F (85°C) -40°F (-40°C)	ASTM C711					
UV Resistance*	No Changes – 2000 hours	ASTM G155-00A					
Resistance to Aging*	No Changes – 2000 hours	ASTM G155-00A					
Bleeding: -40°F to 180°F (-40°C to 85°C)	No bleeding when compressed to minimum of claimed movement, i.e25% of nominal size and when simultaneously heated to 185°F (85°C) for 3 hours						
Compression Set	Material recovers to +25% of nominal size within 24 hours after compression to -25% and simultaneous heating to 180°F (85°C) for 3 hours						

(\*Accelerated Weatherometer)

### Installation

IMPORTANT: The following instructions are a summary. Refer to "DSF Install Data" and job-specific instructions of an Emseal technician for complete procedures. FOR PROFESSIONAL USE ONLY. KEEP OUT OF REACH OF CHILDREN.

- Store indoors at room temperature. Expansion is quicker when warm, slower when cold. Substrate temperature must range between 40°F (5°C) and 110°F (43°C). Shelf Life: One year in original unopened packaging stored at temperatures not to exceed 80°F (26°C).
- **Precautions** Wear chemical-resistant gloves and/or barrier hand cream when handling liquid silicone sealant or epoxy. Remove promptly from skin with a commercial hand cleaner before eating or smoking. Avoid inhaling vapors.
- Sequencing Install factory-fabricated transition and/or termination pieces first. Connect straight run material to in-place terminations and transitions. Cut closing pieces 3/8-inch (10mm) longer than the opening to be joined. Compress material longitudinally to fit.
- Ensure nominal material size matches joint size.
- Mix epoxy and trowel a thin layer onto the joint faces to at least the depth of the DSF foam.
- Remove shrink-wrap packaging and hardboard.
- Wipe silicone facing using clean lint-free rag made damp with solvent.
- Insert material into joint to determined depth below the substrate surface.
- The silicone liquid sealant is shipped in 10 oz. tubes (as used in standard caulking gun).
- Inject a band of liquid silicone between mating bellows' faces.
- Join lengths by pushing silicone-coated ends firmly together.

# Table 2: Typical Physical Properties of Silicone Coating

Property	Value	Test Method
Specific Gravity, 77°F (25°C)	1.33	ASTM D70
Peel Strength	25%	
Hardness (Shore A)	35	ASTM D2240
Tack Free	30 minutes	
Elongation	350%	ASTM D412
Tensile Strength	275 psi	ASTM D412

- Before the epoxy or the mixed silicone cures, force the tip of the bulk-gun cone between the foam and the substrate and inject a silicone sealant band. Tool the overflow sealant into a cover bead between the top of the silicone bellows and the substrate.
- Tool the silicone between joined lengths so that the bellows are not restrained by excess silicone. *NOTE: It is critical that any exposed foam ends or any other foam exposed during installation be field coated with the liquid silicone sealant supplied. The resilient foam backing is not resistant to chemical exposure.*
- **Clean Up** Remove silicone sealant from equipment before it cures using Acetone or other solvents. These solvents are not effective after the silicone has cured. Cured material may be removed by cutting it away with sharp tools, sandpapering or softening with chlorinated solvents\*.

\*(Observe solvent manufacturer's precautions and refer to Material Safety Data Sheets as well as local and federal requirements for same handling and use).

• **Maintenance** – If the silicone bellows or sealant bands are damaged but remain intact, cut out the damaged area and recaulk. No primer is required. If the bond has been affected or the foam backing of the DSF is compromised, remove the damaged area, clean and prepare the substrates in accordance with instructions and reinstall new material.





Table 3: DSF Sizing											
Nominal		Minimum		Maximum		Total		Depth			
Material Size		(close to)		(opens to)		Movement		of Seal			
at Mean T°											
1/2 in	(13mm)	3/8 in	(10mm)	5/8 in	(16mm)	1/4 in	(6mm)	1 3/4 in	(45mm)		
3/4	(19)	9/16	(14)	15/16	(24)	3/8	(10)	1 3/4 in	(45mm)		
1	(25)	3/4	(19)	1 1/4	(30)	1/2	(13)	2	(50)		
1 1/4	(30)	7/8	(22)	1 5/8	(42)	3/4	(19)	2	(50)		
1 1/2	(40)	1 1/8	(28)	2	(50)	7/8	(22)	2 1/2	(60)		
1 3/4	(45)	1 1/4	(30)	2 1/4	(55)	1	(25)	2 1/2	(60)		
2	(50)	1 1/2	(40)	2 5/8	(67)	1 1/8	(28)	2 1/2	(60)		
2 1/4	(55)	1 5/8	(42)	2 7/8	(73)	1 1/4	(30)	2 1/2	(60)		
2 1/2	(65)	1 7/8	(47)	3 1/4	(85)	1 3/8	(35)	2 3/4	(70)		
2 3/4	(70)	2	(50)	3 1/2	(90)	1 1/2	(40)	3 1/4	(80)		
3	(75)	2 1/4	(55)	3 7/8	(98)	1 5/8	(42)	3 1/4	(80)		
3 1/4	(85)	2 1/2	(65)	4 1/4	(110)	1 3/4	(45)	3 1/2	(90)		
3 1/2	(90)	2 5/8	(67)	4 1/2	(115)	1 7/8	(47)	3 1/2	(90)		
3 3/4	(95)	2 3/4	(70)	4 7/8	(123)	2 1/8	(53)	4	(100)		
4	(100)	3	(75)	5 1/4	(135)	2 1/4	(55)	4	(100)		
4 1/4	(110)	3 1/8	(78)	5 3/8	(140)	2 3/8	(60)	4 3/8	(110)		
4 1/2	(115)	3 3/8	(85)	5 5/8	(145)	2 1/2	(65)	4 3/8	(110)		
4 3/4	(120)	3 1/2	(90)	6	(150)	2 5/8	(67)	4 3/4	(120)		
5	(125)	3 3/4	(95)	6 1/4	(160)	2 3/4	(70)	4 3/4	(120)		
5 1/4	(135)	4	(100)	6 1/2	(165)	2 7/8	(72)	5	(125)		
5 1/2	(140)	4 1/8	(105)	6 7/8	(170)	3	(75)	5	(125)		
5 3/4	(145)	4 3/8	(112)	7 1/7	(180)	3 1/8	(80)	5 3/4	(145)		
6	(150)	4 1/2	(125)	7 1/2	(185)	3 1/4	(85)	6	(150)		

### **Emseal's Submerseal Alternative**

Submerseal is recommended for use in most submerged applications. Its single bellows construction and increased silicone thickness makes it ideally suited to accommodate the significant head-pressure of continuous submersion. Submerseal has the same NSF/ANSI Standard 61-compliant physical properties as DSF. Whereas Submerseal is always constructed with a single bellows, at widths of 1 1/2-inch (40mm) and above DSF is constructed with multiple bellows.

### **CAD & Guide Specs**

Guide Specifications and <u>CAD details</u> are available online at Emseal.com or by <u>contacting Sika Emseal.</u>

### Warranty

Standard or project-specific warranties are available from Sika Emseal on request.

### **Availability & Price**

DSF is available for shipment internationally. Prices are available from local distributors and representatives or direct from the manufacturer. Product range is continually being updated, and accordingly Sika Emseal reserves the right to modify or withdraw any product without prior notice.

#### EMSEAL JOINT SYSTEMS, LTD

25 Bridle Lane Westborough, MA 01581 USA Phone: 508.836.0280 Fax: 508.836.0281 www.emseal.com EMSEAL, LLC

111 Royal Group Crescent Woodbridge, ON L4H 1X9 Canada Phone: +1-416-740-2090 Fax: +1-416-740-0233 www.emseal.com

### SIKA CORPORATION

201 Polito Avenue Lyndhurst, NJ 07071 USA Phone: +1-800-933-7452 Fax: +1-2019336225 www.usa.sika.com **Product Data Sheet** Emseal DSF System May 2022 Version SE-1.0



