
PLANK AND PANELS

Beautiful Wainscoting for Secondary Spaces







Markets Served


Healthcare Facilities
Schools & Universities
Restaurants
Hotels & Casinos
Houses of Worship

Transportation Terminals
Office & Residential Buildings
Fitness Centers & Spas
Grocery, Convenience & Drug Stores
Government Buildings

Walls That work

Secondary Spaces: Dining rooms, patient rooms, fitness areas, kitchens, restrooms, merchandising displays, service counters

Functional
Easy to Clean
Safe
Secure
Protective
Useful







Plank and Panels

Plank and Wood Molding is an interlocking wainscoting system featuring 16" wide tongue and groove panels in a variety of durable, yet affordable finish options. When used in conjunction with score lines, the panel joint is completely inconspicuous. Finishes are also available in 4'x8' and 4'x10' panels.

Features and Benefits

- 16" wide panels are easy to handle, easy to fabricate and produce minimal waste.
- High Density Fiberboard (HDF) core provides outstanding durability and moisture resistance.
- Pre-finished panel ensures color variation control and eliminates the need for jobsite sanding, staining or painting.
- Tongue and groove joinery creates an inconspicuous joint when used in conjunction with score lines and requires no visual fasteners.
- Wood Molding includes chamfered rabbet profiles making them easy to apply and mistake-proof.


Plank Dimensions – 16" x 8' x 1/4" (nominal)

Panel Dimensions – 4' x 8' x 1/4" (nominal) 4' x 10' x 1/4" (nominal)

Exclusive Marlite Finish



The Exclusive Marlite Finish is a richly detailed and easy-to-maintain surface that is more economical than decorative laminates. The base coat, precision coat, print coats and melamine top coat are all applied to the most select substrate. Each panel is then baked, creating a tough, durable finish that is easy to maintain.



Plank and Panels Finish Options

Faux Woodgrains

192 Laramie

193 Rawlins



194 Cody

195 Saratoga

Plank and Panels Trim and Wood Molding Options

Standard Molding Chamfered Profile Maple, Oak & Poplar - 8' - 10' random lengths



WG 477 Large Chair Rail



WG 475 Small Chair Rail



WG 474 Double Rabbet Chair Rail



WG 474 & WG 475 Small Chair Rail as Cap

Base, Corner & Edge Molding Maple, Oak & Poplar - 8' - 10' random lengths



WG 1261 Base Molding



WG 1647 I/O Corner Molding



WG 2620 Edge Molding

Aluminum TrimPre-finished aluminum trim in 8' lengths, painted to match



M451 90° Inside Corner



M460 90° Outside Corner



M465 Division (for use with panels)



M470 Edge

Wood Molding FinishingMoldings are stained to match or accent



WG 477 Single Chair Rail WG 1261 Base Molding



WG 475 Small Chair Rail WG 1261 Base Molding



WG 474 Double Rabbet Chair Rail WG 1261 Base Molding



WG 474
Double Rabbet Chair
Rail
WG 475
Small Chair Rail
WG 1261
Base Molding

Marlite offers other dynamic products for commercial interiors. Please visit www.marlite.com for more details.



Walls That welcome

Primary Spaces: Atriums, lobbies, main corridors, executive suites, conference rooms, offices

Surface Systems[®]
Modules[™]
Sieva[™]



Walls That

Feature Walls: Focal areas and special accent walls.

Perfect for branding.

Myriad[™] Volta[™] Volta Flex[™]



Walls That work

Secondary Spaces: Dining rooms, patient rooms, gymnasiums, kitchens, restrooms

Induro FRP Artizan FRP Symmetrix FRP Envue FRP Standard FRP

Laminated FRP Plank and Panels Slatwall Slatwall EQ





Dover, Ohio 44622 www.marlite.com Ph: 800.377.1221 info@marlite.com

Form No. PK47-12151 Effective Date: 12/31/15 Printed in USA

Marlite is committed to protecting our environment and sustaining resources for future generations.