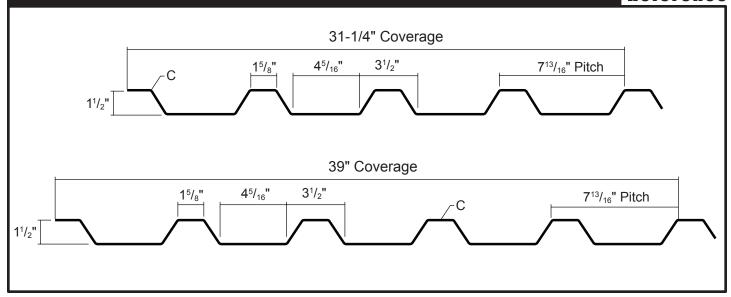
T7-A ROOF PANEL



ARCHITECTURAL COMMERCIAL INDUSTRIAL PANEL

EXPOSED FASTENED

31¹/₄" OR 39" COVERAGE MINIMUM SLOPE 1:12

OPEN FRAMING OR SOLID SUBSTRATE

PANEL OVERVIEW

► Finishes: Standard: PVDF

Optional: Multi-pass Kynar®, Marblique, Plastisol, Polyester and MS Colorfast45®

► Corrosion Protection: AZ55 per ASTM A 792 for unpainted Galvalume®

AZ50 per ASTM A 792 for painted Galvalume®

G90 per ASTM A 653 for Galvanized

► Gauges: 24 ga, 22 ga, 20 ga and 18 ga

▶ 31¹/₄" or 39" panel coverage, 1¹/₂" rib height

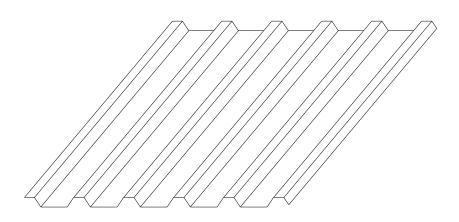
► Trapezoidal ribs on 7¹³/₁₆" centers

▶ Panel Length: 5' minimum, 31'-10" maximum

Exposed Fastened Panel

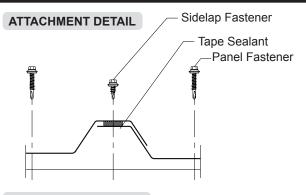
► Minimum Roof Slope 1:12

Optional material availablity: Stainless Steel, Copper and Aluminum



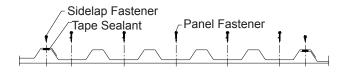
াটি Metal Sales

T7-A ROOF PANEL

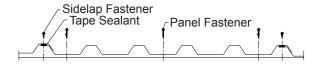


FASTENING PATTERNS

Ends of Panel



Field of Panel



FASTENER INFORMATION

Overdriven fasteners will cause panel distortion.

Panel fasteners should extend 1/2" or more past the inside face of the support material.

Thick panels (ex. 18 ga) or supports (ex. 1/2" steel) may require predrilling of holes for screws.

Panel Fastener:

Attaching to Wood: #10-14 XL Wood Screw

Attaching to Steel: #12-14 XL Self Drilling Screw

Sidelap Fastener:

1/4"-14 x 7/8" XL Stitch Screw

Trim Fastener:

1/8" x 3/16" Pop Rivet 1/4"-14 x 7/8" XL Stitch Screw

SECTION PROPERTIES									ALLOWABLE UNIFORM LOADS, psf For various fastener spacings											
Ga	Width in	Yield ksi	Weight psf	Top in Compression		Bottom in Compression		Inward Load						Outward Load						
				lxx in⁴/ft	Sxx in³/ft	lxx in⁴/ft	Sxx in³/ft													
								5'	6'	7'	8'	9'	10'	5'	6'	7'	8'	9'	10'	
24	39	50	1.16	0.1046	0.1035	0.0794	0.0941	86	60	44	34	27	22	95	66	49	37	29	22	
22	39	50	1.52	0.1477	0.1488	0.1138	0.1392	128	89	66	51	39	28	137	95	70	54	39	28	
20	39	33	1.86	0.1969	0.2080	0.1569	0.2031	123	86	63	49	38	31	125	88	65	50	39	32	

1. Theoretical section properties have been calculated per AISI 2016 'North American Specification for the Design of Cold-Formed Steel Structural Members'. Ixx and Sxx are effective section properties for deflection and bending.

166 | 116 | 85 | 66

0.2748

- Allowable load is calculated in accordance with AISI 2016 specifications considering bending, shear, combined bending and shear and deflection. Allowable load considers the 3 or more equal spans condition. Allowable load does not address web crippling, fasteners, support material or load testing. Panel weight is not considered.
- 3. Deflection consideration is limited by a maximum deflection ratio of L/180 of span.

0.2775

4. Allowable loads do not include a 1/3 stress increase for wind.

0.2646

Metal Sales

metalsales.us.com

Anchorage, AK 866.640.7663 Bay City, MI 888.777.7640 Deer Lake, PA 800.544.2577 Denver, CO 800.289.7663

18

Detroit Lakes, MN 888.594.1394 Fontana, CA 800.782.7953 Fort Smith, AR 877.452.3915 Independence, MO 800.747.0012

0.2277

Jacksonville, FL 800.394.4419 Jefferson, OH 800.321.5833 Mocksville, NC 800.228.6119 Nashville, TN 800.251.8508 Rock Island, IL 800.747.1206 Rogers, MN 800.328.9316

52

42

167

117

Seattle, WA 800.431.3470 Sellersburg, IN 800.999.7777 Sioux Falls, SD 888.299.0024 Spokane, WA 800.572.6565 Temple, TX 800.543.4415 Woodland, CA 800.759.6019