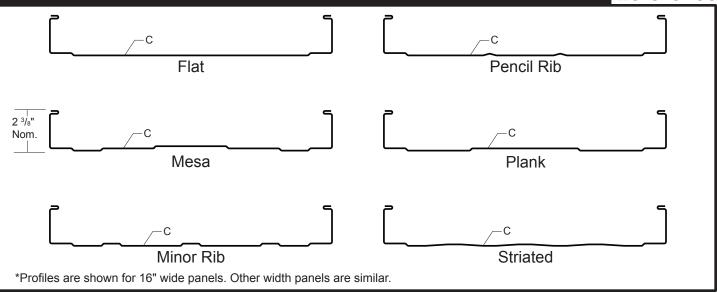
2-3/8" T-ARMOR - Aluminum





ARCHITECTURAL COMMERCIAL INDUSTRIAL PANEL

CONCEALED FASTENED

12", 16" OR 18" COVERAGE MINIMUM SLOPE 1/2:12

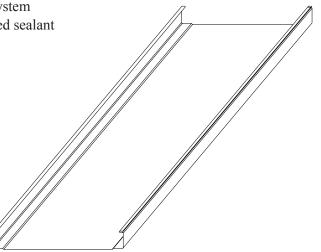
OPEN FRAMING OR SOLID SUBSTRATE

PANEL OVERVIEW

- Finishes: PVDF and Mill Finish
- ► Material: 3003-H14 Aluminum per ASTM B 209
- ► Thickness: 0.032"
- ▶ 12", 16" or 18" panel coverage, 2 ³/₈" rib height
- ▶ Panel Length: Minimum: 6', Maximum: 80'
- Architectural, structural vertical rib standing seam roof system
- ▶ Integral mechanically seamed side lap with factory-applied sealant
- ► Minimum roof slope: 1/2:12
- Accommodates ¹/₂" to 6" blanket insulation

TESTING AND APPROVALS

- ▶ UL 2218 Impact Resistance Class 4
- ▶ UL 790 Fire Resistance Rating Class A, per building code
- ▶ UL 263 Fire Resistance Rating per assembly
- ► ASTM E 1680 Air Leakage
- ► ASTM E 1646 Water Penetration None
- ► ASTM E 1592 Structural Performance
- ▶ UL 580 Uplift Resistance Class 90 Constructions: #268, #268A and #268B
- ► ICC Evaluation Report ESR-3743
- ► FM 4471 Roof Approval 1-90

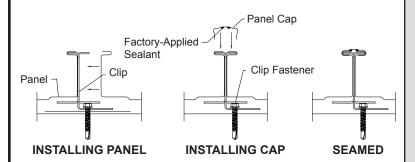


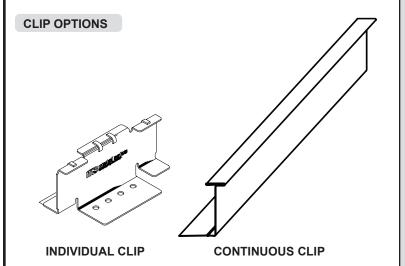
Metal Sales

2-3/8" T-ARMOR - Aluminum

Condensed Technical Reference

ATTACHMENT DETAILS





FASTENING INFORMATION

▶ Clips

Clip spacing is based upon the design loads, the spanning capacity of the panels, the fasteners and the support members.

Individual clips are 0.060" thick, G90 is standard, 410 stainless is optional. Continuous clips are 24 or 22 ga.

Both individual and continuous clips can accomodate practically unlimited thermal movement in each direction.

▶ Fasteners

Overdriven fasteners will cause panel distortions.

Fasteners should extend 1/2" or more past the inside face of the support material.

Clip Fasteners:

Attaching to Wood:

#12-11 x 1-1/2" Wood Screw

Attaching to Steel:

<18 ga: 1/4"-14 Deck Screw

>=18 ga, <=12 ga: 1/4"-14 Driller, No Washer

>12 ga: 1/4"-24 Driller, No Washer

Exposed End Fasteners:

At Eave Plate or Back-Up Channel:

#12-14 BiMetal Driller (Stainless Steel)

Concealed End Fasteners:

At Eave Plate or Back-Up Channel:

#12-14 BiMetal Driller (Stainless Steel)

Trim Fasteners:

#14-11x1" Stitch Screw (Stainless Steel)

1/8" x 3/16" Pop Rivet

SECTION PROPERTIES								ALLOWABLE UNIFORM LOADS, psf (3 or More Equal Spans)											
Thick in	Width in	Yield ksi	Weight psf	l in⁴/ft	S _{Top} in³/ft	S _{Bottom} in³/ft	Inward Load						Outward Load						
							2'	2.5'	3'	3.5'	4'	5'	2'	2.5'	3'	3.5'	4'	5'	
0.032	12	17	0.73	0.5110	0.3093	0.7391	144	94	65	48	31	24	121	109	98	87	75	53	
0.032	16	17	0.65	0.4200	0.2378	0.7261	106	69	48	35	27	18	93	84	76	67	59	42	
0.032	18	17	0.63	0.3867	0.2129	0.7222	93	61	42	31	24	15	82	74	67	59	51	35	

- 1. Theoretical section properties have been calculated per Aluminum Association's 2010 'Aluminum Design Manual'. I, S_{Top} and S_{Bottom} are section properties for deflection and bending.
- 2. Allowable loads are calculated in accordance with ADM 2010 specification considering bending, shear, combined bending and shear, deflection and ASTM E 1592 uplift load testing on 16 ga purlins. Allowable loads consider the 3 or more equal spans condition. Panel weight is not considered.
- 3. Deflection consideration is limited by a maximum deflection ratio of L/180 of span.
- 4. Allowable loads do not include a 1/3 stress increase for wind.

@MSMC/3-2023

াটি Metal Sales

metalsales.us.com