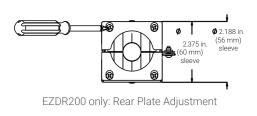


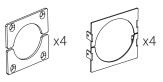
## INSTALLATION INSTRUCTIONS

## **Retrofit Device Adapter Plates** (Part Numbers: EZPR150, EZPR300)



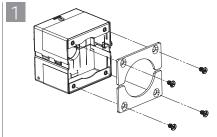


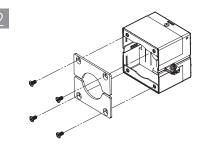
**Optional Ground** Attachment



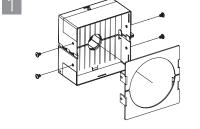
Parts Included (Not to Scale)

FZPR150 Installation





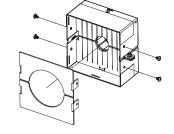
## EZPR300 Installation



Note: Cables are deliberately not shown in any of the images to clarify device installation. However, a visual cable loading of 50 to 100% is required. For cable types and sizes, refer to applicable UL Certified Systems. For more information on firestop installation, refer to ASTM E3157.



Specified Technologies Inc. Somerville, NJ 08876 USA



Page 1 of 1 Warranty: www.stifirestop.com/legal/warranty Made in USA • Printed in USA ZIS1278 3579

