

MIAMI-DADE COUNTY PRODUCT CONTROL SECTION

11805 SW 26 Street, Room 208 Miami, Florida 33175-2474 T (786) 315-2590 F (786) 315-2599

www.miamidade.gov/economy

DEPARTMENT OF REGULATORY AND ECONOMIC RESOURCES (RER) BOARD AND CODE ADMINISTRATION DIVISION

NOTICE OF ACCEPTANCE (NOA)

Sto Corporation 3800 Camp Creek Parkway, Bldg. 1400 Ste. 120 Atlanta, GA 30331

SCOPE:

This NOA is being issued under the applicable rules and regulations governing the use of construction materials. The documentation submitted has been reviewed and accepted by Miami-Dade County RER-Product Control Section to be used in Miami-Dade County and other areas where allowed by the Authority Having Jurisdiction (AHJ).

This NOA shall not be valid after the expiration date stated below. The Miami-Dade County Product Control Section (In Miami-Dade County) and/ or the AHJ (in areas other than Miami-Dade County) reserve the right to have this product or material tested for quality assurance purposes. If this product or material fails to perform in the accepted manner, the manufacturer will incur the expense of such testing and the AHJ may immediately revoke, modify, or suspend the use of such product or material within their jurisdiction. RER reserves the right to revoke this acceptance if it is determined by Miami-Dade County Product Control Section that this product or material fails to meet the requirements of the applicable building code.

This product is approved as described herein and has been designed to comply with the Florida Building Code, including the High Velocity Hurricane Zone.

DESCRIPTION:

Sto Powerwall HI Wall Panel System with Wire Lath and Stucco over 5/8" eXP. Gypsum Sheathing

APPROVAL DOCUMENT: Drawing No. **PW-HI-0107** Rev #3, titled "Sto Powerwall HI", sheets 1 through 3 of 3, prepared by the manufacturer, dated 10/21/2014 and last revised on June 22, 2021, signed and sealed by Kurt W. Heinrichs, P.E., bearing the Miami-Dade County Product Control renewal stamp with the Notice of Acceptance number and expiration date by the Miami-Dade County Product Control Section.

MISSILE IMPACT RATING: Large and Small Missile Impact Resistant.

LABELING: Each unit shall bear a permanent label with the manufacturer's name or logo, model (Powerwall HI), city, state and following statement: "Miami-Dade County Product Control Approved", unless otherwise noted herein. Each container (bucket or drum) needs to be labeled. Unit is further defined as each roll of reinforcing mat or mesh.

RENEWAL of this NOA shall be considered after a renewal application has been filed and there has been no change in the applicable building code negatively affecting the performance of this product.

TERMINATION of this NOA will occur after the expiration date or if there has been a revision or change in the materials, use, and/ or manufacture of the product or process. Misuse of this NOA as an endorsement of any product, for sales, advertising or any other purposes shall automatically terminate this NOA. Failure to comply with any section of this NOA shall be cause for termination and removal of NOA.

ADVERTISEMENT: The NOA number preceded by the words Miami-Dade County, Florida, and followed by the expiration date may be displayed in advertising literature. If any portion of the NOA is displayed, then it shall be done in its entirety.

INSPECTION: A copy of this entire NOA shall be provided to the user by the manufacturer or its distributors and shall be available for inspection at the job site at the request of the Building Official.

This NOA renews NOA # 21-0708.09 and consists of this page 1 and evidence pages E-1, E-2 and E-3, as well as approval document mentioned above.

The submitted documentation was reviewed by Carlos M. Utrera, P.E.

MIAMI-DADE COUNTY
APPROVED

NOA No. 22-0713.05 Expiration Date: August 2, 2023 Approval Date: August 4, 2022

Page 1

NOTICE OF ACCEPTANCE: EVIDENCE SUBMITTED

1. EVIDENCE SUBMITTED UNDER PREVIOUS NOA'S

- A. DRAWINGS "Submitted under NOA # 15-0603.06"
 - 1. Drawing titled "Sto Powerwall HI", sheets 1 through 3 of 3, prepared by the manufacturer, dated 10/21/2014, signed and sealed by Kurt W. Heinrichs, P.E.
- B. TESTS "Submitted under NOA # 07-0625.11"
 - 1. Test reports on 1) Air Infiltration Test, per FBC, TAS 202-94
 - 2) Uniform Static Air Pressure Test, Loading per FBC TAS 202-94
 - 3) Water Resistance Test, per FBC, TAS 202-94
 - 4) Large Missile Impact Test per FBC, TAS 201-94
 - 5) Cyclic Wind Pressure Loading per FBC, TAS 203-94

along with marked-up drawings and installation diagram of Powerwall HI Wall Panels, prepared by Hurricane Test Laboratory, LLC, Test Report No. **G064-0101-07**, dated 01/15/2007, signed and sealed by Vinu J. Abraham, P.E.

- C. CALCULATIONS
 - 1. None.
- D. **OUALITY ASSURANCE**
 - 1. Miami-Dade Department of Regulatory and Economic Resources (RER)
- E. MATERIAL CERTIFICATIONS
 - 1. None
- F. STATEMENTS "Submitted under NOA # 15-0603.06"
 - 1. Statement letter of code conformance to the 5th edition (2014) FBC issued by NOVA Engineering and Environmental, LLC, dated 04/09/2015, signed and sealed by Kurt W. Heinrichs, P.E.

"Submitted under NOA # 07-0625.11"

- 2. Code compliance letter issued by Hurricane Test Laboratory, LLC, dated 01/15/2007, signed and sealed by Vinu J. Abraham, P.E.
- 3. No financial interest and code compliance letter issued by Cerny & Ivey Engineers, Inc., dated 06/07/2007, signed and sealed by Christopher B. Shiver, P.E.

Carlos M. Utrera, P.E.
Product Control Examiner
NOA No. 22-0713.05

Expiration Date: August 2, 2023 Approval Date: August 4, 2022

Sto Corporation

NOTICE OF ACCEPTANCE: EVIDENCE SUBMITTED

2. EVIDENCE SUBMITTED UNDER NOA # 17-0725.02

A. DRAWINGS

Drawing No. **PW-HI-0107**, titled "Sto Powerwall HI", sheets 1 through 3 of 3, prepared by the manufacturer, dated 10/21/2014, with revision **3** dated 05/04/2018, signed and sealed by Kurt W. Heinrichs, P.E.

B. TESTS

- 1. Test reports on 1) Air Infiltration Test, per FBC, TAS 202-94
 - 2) Uniform Static Air Pressure Test, Loading per FBC TAS 202-94
 - 3) Water Resistance Test, per FBC, TAS 202-94
 - 4) Large Missile Impact Test per FBC, TAS 201-94
 - 5) Cyclic Wind Pressure Loading per FBC, TAS 203-94

along with marked-up drawings and installation diagram of Powerwall HI Wall Panels, prepared by Intertek/ Architectural Testing, Inc., Test Report No. **G5683.06-550-18**, dated 05/26/2017, revised on 11/29/2017, signed and sealed by Justin P. McDonald, P.E.

C. CALCULATIONS

1. None.

D. QUALITY ASSURANCE

1. Miami-Dade Department of Regulatory and Economic Resources (RER).

E. MATERIAL CERTIFICATIONS

1. None.

F. STATEMENTS

- 1. Statement letter of financial interest, issued by NOVA Engineering and Environmental, LLC, dated 02/07/2018, signed and sealed by Kurt W. Heinrichs, P. E.
- 2. Statement letter of code conformance to the 6th edition (2017) FBC, issued by NOVA Engineering and Environmental, LLC, dated 03/07/2018, signed and sealed by Kurt W. Heinrichs, P. E.

Carlos M. Utrera, P.E. Product Control Examiner NOA No. 22-0713.05 Expiration Date: August 2, 2023

Approval Date: August 4, 2022

Sto Corporation

NOTICE OF ACCEPTANCE: EVIDENCE SUBMITTED

3. EVIDENCE SUBMITTED UNDER NOA # 21-0708.09 AND NEW

A. DRAWINGS

1. Drawing No. **PW-HI-0107 rev** #3, titled "Sto Powerwall HI", sheets 1 through 3 of 3, prepared by the manufacturer, dated 10/21/2014, and last revised on June 22, 2021, signed and sealed by Kurt W. Heinrichs, P.E.

B. TESTS

1. None.

C. CALCULATIONS

1. Supplement attachment screw verification calculation dated 09/08/21, prepared, signed and sealed by Kurt W. Heinrichs, P.E.

D. QUALITY ASSURANCE

1. Miami-Dade Department of Regulatory and Economic Resources (RER).

E. MATERIAL CERTIFICATIONS

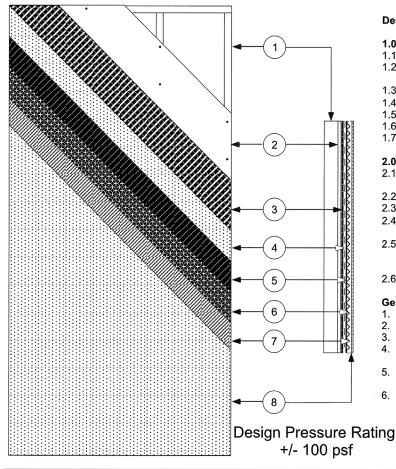
1. None.

F. STATEMENTS

- 1. Statement letter of code conformance to **FBC** 7th **Edition (2020)**, issued and prepared by NOVA Engineering and Environmental, dated 06/22/2021, signed and sealed by Kurt W. Heinrichs, P.E.
- 2. Statement letter dated June 16, 2021, issued by Sto requesting Product FBC 2020 update without change, signed by Kevin Schroeder, Senior Tech Rep.
- 3. Statement letter dated 09/08/21, justifying change of screws, prepared, signed and sealed by Kurt W. Heinrichs, P.E.
- **4.** Performed testing letter, issued by Intertek, dated 06/28/2022, signed by Jim Blakely.

Carlos M. Utrera, P.E.
Product Control Examiner
NOA No. 22-0713.05

Expiration Date: August 2, 2023 Approval Date: August 4, 2022



KEY:

- (1)1 5/8" by 6", 18 ga steel studs at 16" o.c.
- (2) 5/8" National Gypsum eXP ASTM C1177 compliant sheathing fastened with No. 8 bugle head screws at 8" o.c.
- (3) Sto Armor Mat XX embedded in Sto Primer/Adhesive-B
- (4) StoGuard with Sto EmeraldCoat
- (5) One layer Type D No. 15 asphalt saturated kraft paper slip sheet
- (6) 2.5 lb/yd² galv. expanded metal lath fastened to studs at 7" o.c.
- 7 StoPowerwall Stucco
- (8) Sto finish

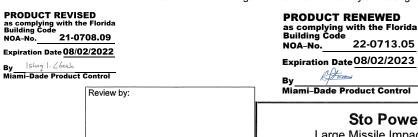
Description:

- Substrates and Sto products approved with the system
- 18 ga., 6" x 1 5/8" steel studs at 16" o.c.
- 5/8" National Gypsum eXP ASTM C 1177 compliant sheathing fastened to framing with No. 8 bugle head screws at 8" o.c. along studs and perimeter
- 1.3 Sto Primer/Adhesive-B polymer modified portland cement base coat used to embed reinforcing mesh on sheathing
- Sto Armor Mat XX, 20 oz./yd² glass fiber reinforcing embedded in Sto Primer/Adhesive-B on sheathing 1.4
- StoGuard with Sto EmeraldCoat air and moisture barrier coating applied to dry Sto Primer/Adhesive-B
- Sto Powerwall Stucco: pre-bagged portland cement stucco mixed with sand and water in the field 1.6
- Sto finish: Ready-to-use polymeric finish 1.7

Application 2.0

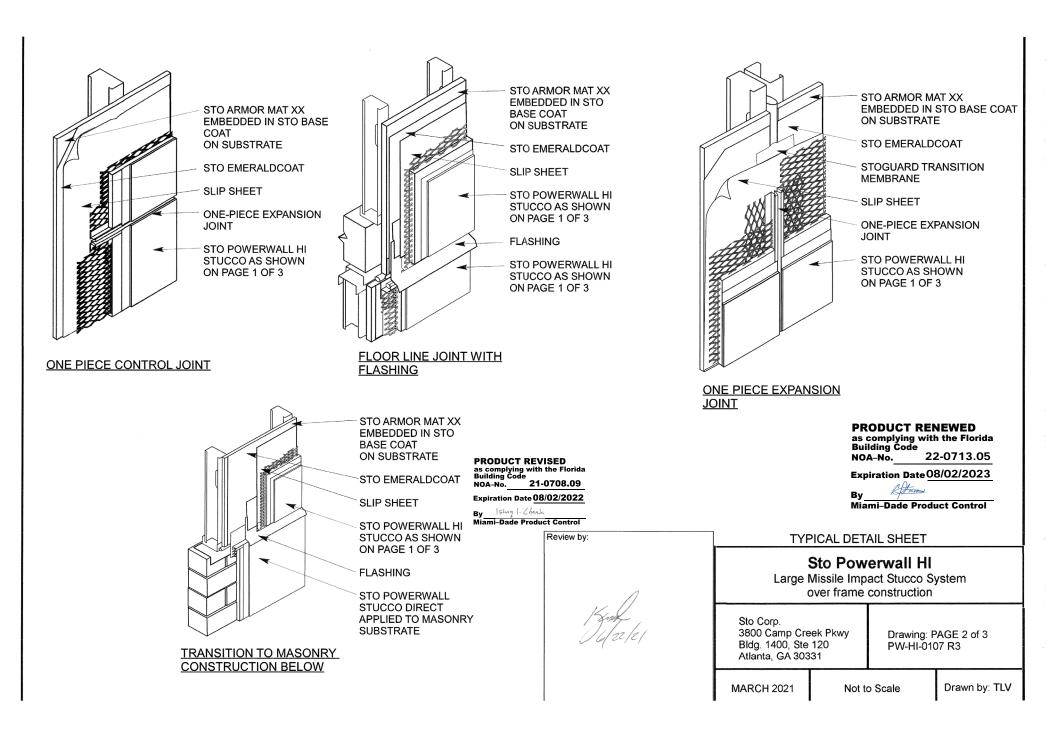
- 2.1 Sto Primer/Adhesive-B base coat is mixed in accordance with written instructions on the bag and used to fully embed Sto Armor Mat XX reinforcing mesh on the sheathing surface. Base coat is allowed to dry overnight.
- Sto Guard with Sto EmeraldCoat is applied to the dry base coat in accordance with Sto written instructions.
- One layer of Type D, No. 15 asphalt saturated kraft paper is placed over dry Sto EmeraldCoat as a slip-sheet.
- Fasten 2.5 lb/vd² self-furring, galvanized expanded metal lath to the framing at 7" o.c. using No. 8 x 1 1/2" wafer head screws in accordance with ASTM C 1063.
- 2.5 Apply Sto Powerwall stucco as scratch and brown coat. Mix stucco with approximately 200 lbs of clean sand and potable water in accordance with instructions printed on bag. Moist cure brown coat minimum 48 hours, then allow to dry, before applying
- Mix Sto finish to a uniform consistency and apply with a clean stainless steel trowel.

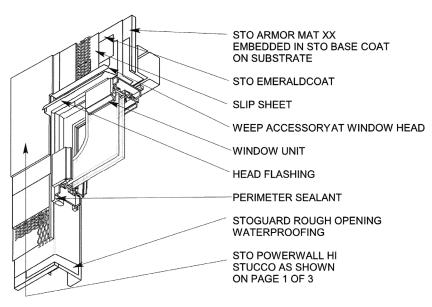
- This system has been designed in accordance with the Florida Building Code, 2020 Edition.
- This system has been tested in accordance with Florida Building Code TAS 201, TAS 202, and TAS 203.
- This system shall be applied by a licensed plastering contractor.
- The Engineer or Architect of Record for each project using this system shall design the framing and sheathing as required by governing codes and this document.
- All studs used with this system shall be completely sheathed at the interior flange or bridged at a maximum every 5 ft. of stud length or as specified by stud manufacturer.
- All steel studs shall be structural with 1 5/8" minimum flange width and a minimum yield strength of 33000 psi.

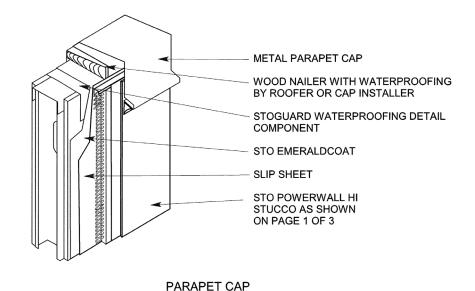


Expiration Date 08/02/2023 Miami-Dade Product Control Sto Powerwall HI Large Missile Impact Stucco System over frame construction Sto Corp. 3800 Camp Creek Pkwy Drawing: Bldg. 1400, Ste 120 PW-HI-0107 R3 Atlanta, GA 30331 March 2021 Not to Scale Drawn by: TLV

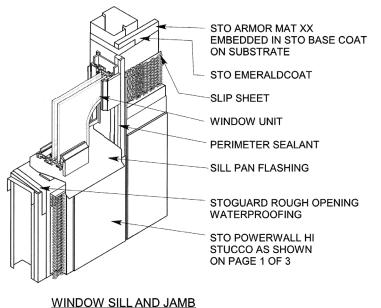
22-0713.05







WINDOW HEAD AND JAMB



PRODUCT REVISED
as complying with the Florida
Building Code
NOA-No. 21-0708.09 Expiration Date 08/02/2022

By Sheg I. Chank
Miami-Dade Product Control

Review by:

TYPICAL DETAIL SHEET

NOA-No.

PRODUCT RENEWED as complying with the Florida Building Code

Expiration Date 08/02/2023

Miami-Dade Product Control

22-0713.05

Sto Powerwall HI Large Missile Impact Stucco System over frame construction Sto Corp. 3800 Camp Creek Pkwv Drawing: PAGE 3 OF 3 Bldg. 1400, Ste 120 PW-HI-0107 R2 Atlanta, GA 30331

MARCH 2021

Not to Scale

Drawn by: TLV