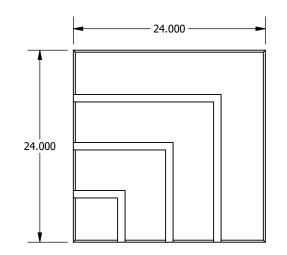
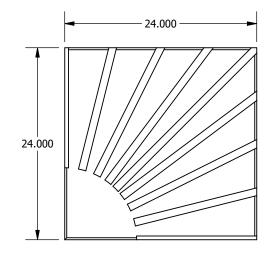


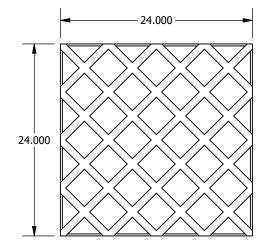
BP5421D03T10 Arcs Direct Attach Ceiling & Wall Panel



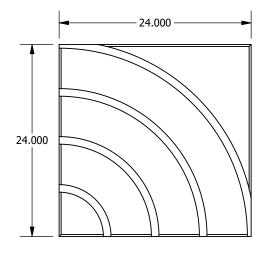
BP5421D07T10 Steps Direct Attach Ceiling & Wall Panel



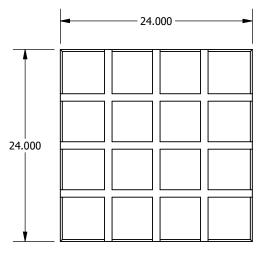
BP5421D05T10 Rays Direct Attach Ceiling & Wall Panel



BP5421D01T10 Hatches Direct Attach Ceiling & Wall Panel



BP5421D04T10 Rings Direct Attach Ceiling & Wall Panel

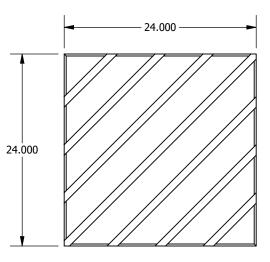


BP5421D06T10 Checkers Direct Attach Ceiling & Wall Panel

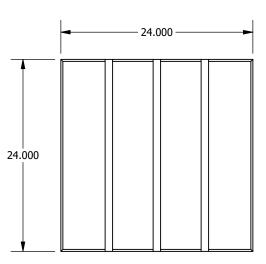


Tectum DesignArt Lines - Direct Attach Ce

These drawings show typical conditions which the Armstrong products depicted are installed. They are not a substitute for an architect's or engineer's plan and regulations (Legal Requirements) that may be applicable for a particular installation. Armstrong does not warrant, and assumes no liability for the accuracy or constructions and the particular locale of the installation to assure compliance with all legal requirements. Armstrong

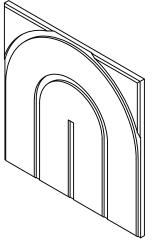


BP5421D02T10 Tilts Direct Attach Ceiling & Wall Panel

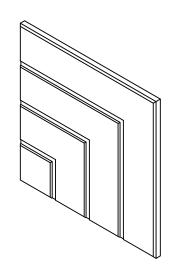


BP5421D08T10 Bands Direct Attach Ceiling & Wall Panel

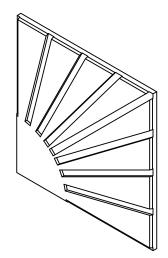
iling & Wall Panels	DRAWN BY: MAD	DATE: 9/20/2021	PD			
l do not reflect the unique requirements of local building codes, laws, statutes, ordinances, rules and ompleteness of the drawings for a particular installation or their fitness for a particular purpose. The user						
ong is not licensed to provide professional architecture or engineering design services.						



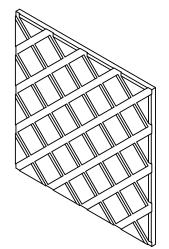
BP5421D03T10 Arcs Direct Attach Ceiling & Wall Panel



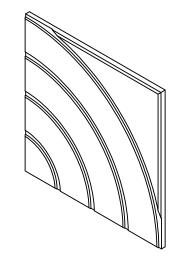
BP5421D07T10 Steps Direct Attach Ceiling & Wall Panel



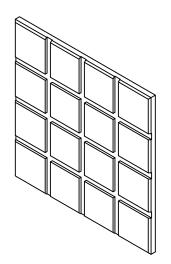
BP5421D05T10 Rays Direct Attach Ceiling & Wall Panel



BP5421D01T10 Hatches Direct Attach Ceiling & Wall Panel



BP5421D04T10 Rings Direct Attach Ceiling & Wall Panel

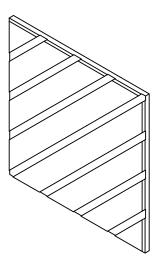


BP5421D06T10 Checkers Direct Attach Ceiling & Wall Panel

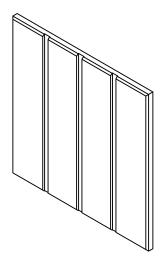


Tectum DesignArt Lines - Direct Attach Ceiling & Wall Panels

These drawings show typical conditions which the Armstrong products depicted are installed. They are not a substitute for an architect's or engineer's plan and do not reflect the unique requirements of local building codes, laws, statutes, ordinanc regulations (Legal Requirements) that may be applicable for a particular installation. Armstrong does not warrant, and assumes no liability for the accuracy or completeness of the drawings for a particular installation or their fitness for a particular planticular planticular installation or their fitness for a particular planticular be applicable for a particular installation or their fitness for a particular planticular planticular planticular be applied to consult with a duly licensed architect or engineer in the particular locale of the installation to assure compliance with all legal requirements. Armstrong is not licensed to provide professional architecture or engineering design services.



BP5421D02T10 Tilts Direct Attach Ceiling & Wall Panel



BP5421D08T10 Bands Direct Attach Ceiling & Wall Panel

DRAWN BY: MAD DATE: 9/20/2021 PD

e requirements of local build	ding codes, laws, statutes	, ordinances, rules and	
ings for a particular installat	tion or their fitness for a n	articular nurnose. The up	ser