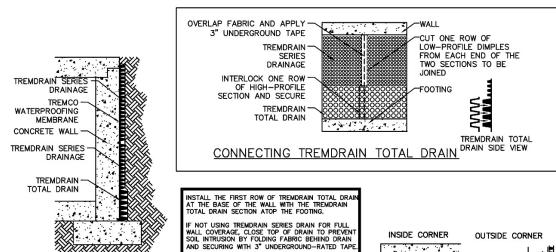
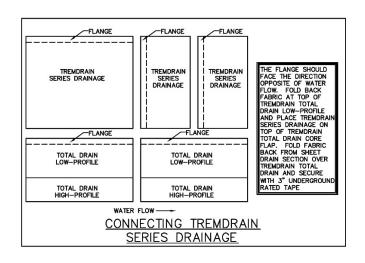


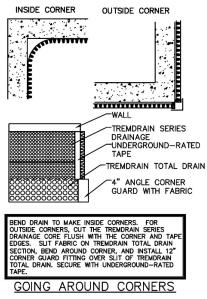
### **APPLICATION DETAIL**

TREMDrain® Total Drain and Drainage Mats may be used with TREMproof® and Paraseal® waterproofing membranes to serve as both a protection course and replacement for traditional pipe and stone drainage systems. Consult your Tremco Representative for details appropriate for your job-site conditions.

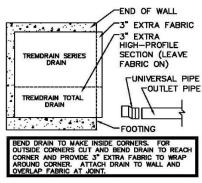


### INSTALLING FIRST ROW OF DRAIN

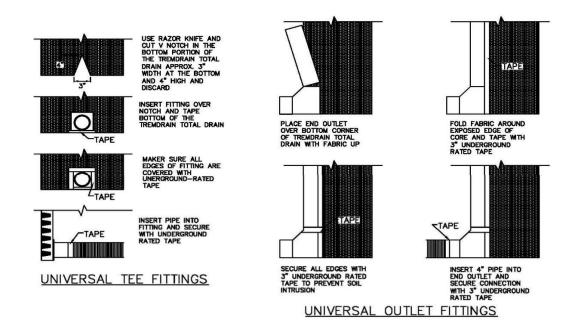




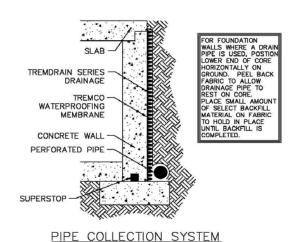


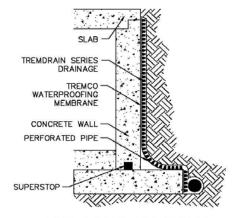


GOING AROUND CORNERS



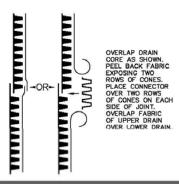






PIPE COLLECTION SYSTEM OPTIONAL CONSTRUCTION

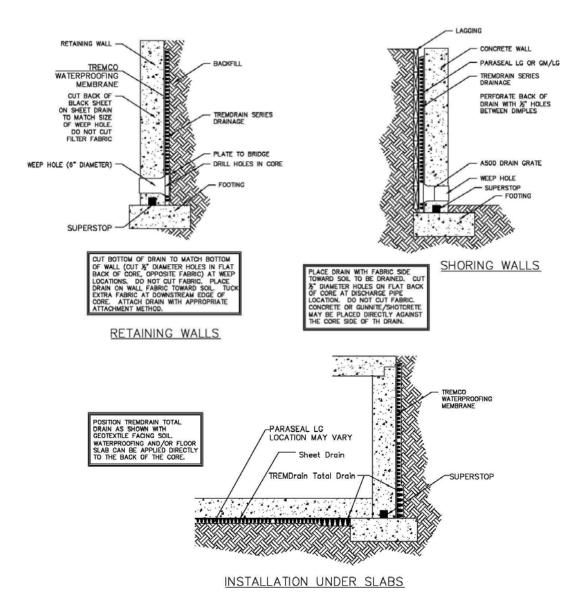
FOLD BACK EDGE
OF FABRIC ON
LOWER
(DOWNSTREAM)
DRAIN. DO NOT
DETACH FROM
DIMPLES. PLACE
CONES OF UPPER
(UPSTREAM) DRAIN
OVER FLANGE OF
LOWER DRAIN
OVERLAP FABRIC
OVER ID OF UPPER DRAIN
SEAL SEAM WITH 3"
UNDERGROUND
RATED TAPE.



FOR EITHER METHOD, OVERLAP FABRIC IN DIRECTION OF WATER FLOW, USE TAPE OR SPRAY ADHESIVE, IF NECESSARY, TO KEEP FABRIC AT JOINT IN PLACE PRIOR TO BACKFILLING. ALL EDGES OF DRAIN SHOULD HAVE EXTRA FABRIC TUCKED BEHIND CORE EDGE TO PREVENT SOIL FROM ENTERING CORE

ATTACHING NEXT ROLL OF SHEET DRAIN





### 0118/TDDSAD-DC

Please refer to our website at www.tremcosealants.com for the most up-to-date application instructions.

#### **Tremco Commercial Sealants & Waterproofing**

3735 Green Rd Beachwood OH 44122 216.292.5000 / 800.321.7906 1451 Jacobson Ave Ashland OH 44805 419.289.2050 / 800.321.6357 220 Wicksteed Ave Toronto ON M4H1G7 416.421.3300 / 800.363.3213 1445 Rue de Coulomb Boucherville QC J4B 7L8 514.521.9555