


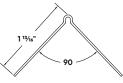
Jumbo Archway Bead

Jumbo Archway is a supersized tweak on our classic corner bead design, featuring a slight radius on its nose. The bead helps to prevent cracking on lofts, balconies and all bridging, with extra-wide $1\frac{3}{4}$ " mud legs. With this single solution, you're able to finish up to two full layers of $\frac{5}{8}$ " drywall.



Installation Guide

Technical Specs









Scan Below for

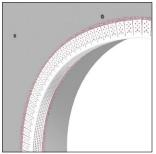
Installation Video




Step 1:







Step 4:



Before Installation:

Measure, cut and dry fit the bead, leaving a $1\!\!\!/ _2''$ gap at the floor.

Step 1:

Coat both the bead and edge of drywall with Trim-Tex 847 Spray Adhesive.

Step 2:

Press the bead in place, applying pressure to the mud legs.

Step 3:

Staple every 6"-8" using ½" staples. Note: for smaller arches, stapling each tab may be necessary.

Step 4:

Finish with drywall compound.

