

## 2023 DRYWALL SOLUTIONS CATALOG

P: (800) 874-2333 F: (800) 644-0216 trim-tex.com

54





## SUPERIOR SOLUTIONS

Trim-Tex is the manufacturer of the world's strongest and most versatile line of corner beads, all produced in the USA. Made from a proprietary blend of at least 70% recycled vinyl materials, Trim-Tex corner beads are the most durable in their class; will never rust; and have standardized, efficient install processes that cut down on material costs. Since 1969, we have been creating paint-ready interior finishing solutions alongside contractors, architects and engineers that save you time, money and headaches on the job.

Our award-winning customer service team is available to answer your questions and assist in getting you the product you need. With same-day shipping and hundreds of products always in stock, we can help you prevent jobsite delays.

Whether you need one box or a truckload, Trim-Tex has you covered.

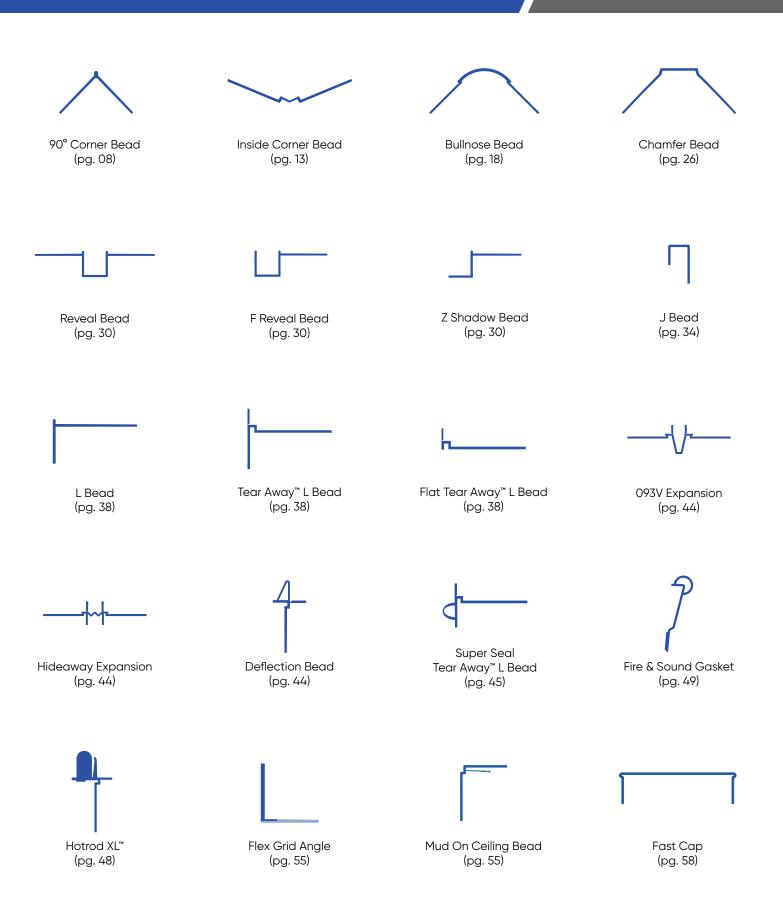


06	
10	
14	
16	Bullnose
22	Influencer Spotlight: Refresh Home Improvements
24	Chamfer
28	Reveal & Shadow Beads
32	J Beads
36	L Beads
40	
42	
46	Code Compliance
50	Sound Gasket Case Study: Chula Vista, CA
52	Acoustical & Ceiling Beads
56	
60	
66	Technical Specifications
70	Index



Escanee aquí para descargar una copia del catálogo en español





## SOFT PROFILE

These Soft Profile corner beads – featuring a tasteful, slightly rounded corner and simple glue-and-staple installation method – are Trim-Tex's bread and butter, giving drywall pros a smooth finish that will look pristine for years to come.







#### Corner Bead and Archway

Why use vinyl corner beads? They're more durable, more flexible and more sustainable (each Trim-Tex bead is made from at least 70% recycled materials) than their steel counterparts – and that's just the tip of the iceberg. Trim-Tex's standard Corner Bead & Archway is our touchstone for finishing 90-degree corners, while the bendable archway variety is the perfect choice for curved surfaces.

#### Jumbo Corner Bead and Archway

Jumbo Corner Bead & Archway is a supersized tweak on our classic corner bead design, featuring a slight radius on its nose. The bead helps to prevent cracking on lofts, balconies and all bridging, with extra-wide 1<sup>3</sup>/<sub>4</sub>" mud legs. With this single solution, you're able to finish up to two full layers of 5/8" drywall.

STOCK NO.	LENGTH	PCS. PER BOX
400609	6' 9"	50
4008	8'	50
4009	9'	50
4010	10'	50
4012	12'	50
<b>ARCHWAY</b> 4110	10'	50



STOCK NO.	LENGTH	PCS. PER BOX
300L	8'	40
J009	9'	40
J010	10'	40
ARCHWAY	10	10
JA10	10'	40



#### Outside Splayed Corner Bead

Drywall finishers need to be prepared for more than just your average 90-degree corners, which makes a box or two of Splayed Corner Bead a downright necessary part of your inventory. This solution suits a range of splayed outside corner angles, from 120 degrees to 140 degrees.





#### Jumbo Splayed Corner

The strength, ease of use and durability of Jumbo Corner Bead is now available for splayed outside corners, with extra-wide 1<sup>3</sup>/<sub>4</sub>" mud legs. The bead is formed for a true 135-degree splayed outside corner, but can be adjusted in the field without any tools to fit other splayed outside angles, from 120 degrees to 140 degrees.






## THESE CORNER BEADS WERE HIT WITH THE SAME FORCE.



## SHARP PROFILE

For a sharper angle that's easy on the eyes, our selection of Sharp Profile beads provide flawlessly crisp corners, with a variety of installation methods to choose from: classic glue-and-staples application, Mud Set for unmatched durability and Fast Edge® for finishing in a flash.







#### Rigid Low Profile Corner Bead and Archway

The Rigid Low Profile Corner Bead & Archway is a variation on our standard 90-degree vinyl corner bead that requires less mud and no setback to finish. With its sharp rigid nose, this is a great choice for a level-five finish. Available with an 81-degree closed angle (CA) for use with bad framing.

STOCK NO.	LENGTH	PCS. PER BO)
R010LP	10'	45
R008CA	8'	45
R009CA	9'	45
R010CA	10'	45
ARCHWAY RA10LP	10'	45



#### Mud Set Rigid Low Profile Corner Bead

Mud Set Beads are the strongest and most impact-resistant corner solutions on the market, and the Mud Set Rigid Low Profile Corner Bead is a great go-to choice for heavy-duty 90-degree corners, with no setback required. This extra-resilient solution also saves you 25% on labor by allowing the fill coat to be applied the same day as installation.

STOCK NO.	LENGTH	PCS. PER BOX
MSR008LP	8'	50
MSR009LP	9'	50
MSR010LP	10'	50



#### Rigid Jumbo Low Profile Corner Bead and Archway

The Rigid Jumbo Low Profile Corner Bead & Archway comes equipped with extra-wide mud legs, and requires less mud and no setback to finish. With its sharp rigid nose, this is a great choice for a level-five finish in schools, hospitals, office buildings and more. Will finish up to two layers of 5%" drywall.

#### Mud Set Rigid Jumbo Low Profile Corner Bead

Mud Set Beads are the strongest and most impact-resistant corner solutions on the market, and this Jumbo version of our Mud Set Rigid Low Profile Corner Bead comes with extra-wide 1<sup>3</sup>/<sub>4</sub>" mud legs for heavy-duty 90-degree corners. Ideal for a level-five finish, with no setback required, this solution easily finishes two layers of 5%" drywall.

LENGTH	PCS. PER BOX
10'	45
10'	45
10'	45
	10' 10'










#### Rigid Splayed Adjustable Corner Bead

The Rigid Splayed Adjustable Corner Bead is a variation on our standard splayed vinyl corner bead that requires less mud and no setback to finish. With a sharp rigid nose, its hinged design allows the bead to adjust to finish an outside corner from 115 to 155 degrees.



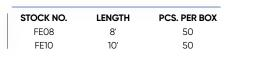
#### Adjustable Inside Corner Bead

Your inside corners deserve a little more love than just taping them – our Adjustable Inside Corner Bead is designed to create inside corners that are more impact-resistant, straighter and sharper than paper tape for crisp paint lines. Its design allows the bead to adjust to finish an inside corner from 70 to 150 degrees.



#### Fast Edge®

Fast Edge features a sharp nose with no mud bump, and tapered legs to significantly reduce mud usage and drastically speed up installation. With no holes, Fast Edge cuts down installation and finishing time significantly, and the patented mud locks keep the corner held firmly in place without the need for staples or adhesives.



#### Fast Edge® Paper

Fast Edge Paper could be the most advanced 90-degree corner bead Trim-Tex has ever made. Made of laminated paper over a vinyl core, the bead's patented mud locks keep the corner held firmly in place without the need for staples or adhesives. Fast Edge Paper gives you a quicker finish – while using the least amount of joint compound – over any other solution on the market.

		PCS. PER BOX	LENGTH	STOCK NO.
		50	8'	FEP08
		50	9'	FEP09
		50	10'	FEP10
	4	50	12'	FEP12
et	A THE A			
all.				
C RIII		1		

# FAST EDGE® ROLLS

PAST EDEE

TRIMITEX

LEIM-LEX

FASTEDGE

Roll with the best! Fast Edge – the next generation of corner bead, known far and wide for having the quickest installation on the market while using the least amount of mud – is now available in a convenient, highly flexible rolled form in four widths: 2.75", 3.25", 3.75" and 4.50". Tackle off-angle inside and outside corners faster than ever, while our patented mud locks featured on the bead's papercovered vinyl core provide unmatched bond strength and durability.

NUMBER OF THE TOOL IS OF THE

1	STOCK NO.	WIDTH	LENGTH
2	FE275R	2.75"	100'
8	FE325R	3.25"	100'
1	FE375R	3.75"	100'
	FE450R	4.50"	100'

TTL. EL EVELTIE

:

NUERCER PRO FOCK APOINTEDA

3900

TRI



#### <sup>66</sup>THIS IS MY NEW GO-TO.<sup>99</sup>

"I've used Trim-Tex beads for years. When Fast Edge Paper came out, that was it – I knew that these were going to be the only beads I'd ever use. I just knew right away, this is a game-changer. Using Fast Edge Roll along with Fast Edge Paper – it's a great combination!"

NEW LOCK TICH

LEVA

TRIM-TEX

CAMABIA MEDRYWA

RE TAP

LEVI

MITEX

XET-MURT

#### - Phil Ciufo, PRC Taping

XEL-WILL


FASTEDES


EINISH'S

O @prctaping

## BULLNOSE

Bullnose corner beads, with their soft, rounded profiles, create striking and unmistakable details, and can spice up your interior design with a sprinkling of Southwestern flavor.







#### <sup>3</sup>/16" Small Bullnose Corner Bead

Introducing the smallest-radius Bullnose bead on the market! The tightly rounded profile of 3/16" Small Bullnose Corner Bead is contemporary and subtle, yet nonetheless distinct. A drywall corner outfitted with this soft edge shows that its owner has a uniquely modern sense of style, without sacrificing functionality or durability.

#### 3/8" Medium Bullnose Corner Bead and Archway

#### \*Also known as 350 Bull\*

With a stylish <sup>3</sup>/<sub>8</sub>" radius, the medium-sized Bullnose Corner Bead provides a more subtle bullnose finish to corners and archways than its larger-radius cousins. A perfect pick for those looking for an alternative to straight 90-degree corners. Like all our Bullnose profiles, its PVC construction allows it to stand up to abuse.

#### Mud Set <sup>3</sup>/8" Medium Bullnose Corner Bead

#### \*Also known as 350 Bull\*

Mud Set Beads are the strongest and most impact-resistant corner solutions on the market, and this style offers all that durability in the form of a <sup>3</sup>/<sub>8</sub>" Bullnose edge. This soft, rounded corner bead provides a unique style that is a safer alternative to 90-degree corner beads, great for schools and healthcare facilities.

#### 3/8" Medium Bullnose Splayed Corner Bead

#### \*Also known as 350 Bull\*

If you need a highly protective solution for obtuse angles that's still stylish and modern, look no further – Trim-Tex's 3%" Medium Bullnose Splayed Corner Bead is made specifically for off-angles, with a soft rounded profile that adds a contemporary flourish to any corner. This unique bead is flexible enough to accommodate most off-angle applications.

STOCK NO.	LENGTH	PCS. PER BOX
35008	8'	35
35009	9'	35
35010	10'	35
<b>ARCHWAY</b> 35020	10'	25

LENGTH

10'

PCS. PER BOX

50

STOCK NO.

31610



STOCK NO.	LENGTH	PCS. PER BOX
MS35010	10'	50



STOCK NO.	LENGTH	PCS. PER BOX
35030	10'	35





#### 3/8" Medium Bullnose Kerfed Bead

#### \*Also known as 350 Bull\*

A kerfed bead like this one is an ideal solution to make drywall terminations into windows and doors, providing a clean contemporary look without traditional millwork. This profile is made with a medium-sized 3/6" radius, and would work well alongside the rest of our 3/6" Medium Bullnose family to complete the look throughout any room.

#### 3/8" Medium Bullnose Molded Corners & Accessories

#### \*Also known as 350 Bull\*

A perfect finish doesn't always have to mean spending lots of time and money, and in areas where multiple <sup>3</sup>/<sub>8</sub>" Medium Bullnose beads meet, these molded corners are the perfect accessories for a faster finish. Bullnose base adapters transition rounded beads to 90-degree corners for installing baseboards.


#### <sup>3</sup>/<sub>4</sub>" Large Bullnose Corner Bead and Archway

With its soft, rounded profile, it's no wonder that the <sup>3</sup>/<sub>4</sub>" Large Bullnose Corner Bead & Archway remains one of Trim-Tex's most popular corner trim designs! Whether you're looking to soften your corners for a safer recreational environment or add a traditional/southwestern look to your room, Trim-Tex offers the most complete line of <sup>3</sup>/<sub>4</sub>"-radius Bullnose products in the industry.

#### <sup>3</sup>/<sub>4</sub>" Large Bullnose Splayed Corner Bead

With a soft, rounded profile, our <sup>3</sup>/<sub>4</sub>" Large Bullnose Splayed Corner Bead is designed to fit off-angle 135-degree outside corners. Whether you're looking to soften your corners for a safer recreational environment or add a traditional/ southwestern look to your room, you can't go wrong with this popular style.

PCS. PER BOX	
50	
50	
10	
50	
50	
922M	923 926
	50 10 50 50





STOCK NO.

35080

LENGTH

10'

PCS. PER BOX

35



#### <sup>3</sup>/<sub>4</sub>" Large Bullnose Kerfed Bead

Doorways and windows are fantastic areas to get creative with your finish options. The leg of our <sup>3</sup>/<sub>4</sub>" Large Bullnose Kerfed Bead can be inserted into the channel of many preformed door and window jambs to create attractive rounded encasements.


PCS. PER BOX	
35	
	.00
	00,00
	04.00

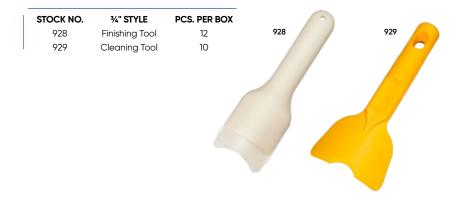
#### <sup>3</sup>/<sub>4</sub>" Large Bullnose Molded Corners & Accessories

A perfect finish doesn't always have to mean spending lots of time and money, and in areas where multiple Bullnose beads meet, these <sup>3</sup>/<sub>4</sub>"-radius molded corners are the perfect accessories for a faster finish. Bullnose base adapters transition rounded beads to 90-degree corners for installing baseboards.



Due to its rounded surface, a <sup>3</sup>/<sub>4</sub>" Large Bullnose Corner Bead provides a unique finish, but can present a challenge during the mudding process. This polypropylene Bullnose Cleaning Tool is designed to allow finishers to easily wipe down compound from this bead (including its splayed version), minimizing your time spent sanding.





#### 1<sup>1</sup>/<sub>2</sub>" Jumbo Bullnose Corner Bead and Archway

Our largest bullnose profile creates sweeping rounded edges! Whether you're looking to soften your corners for a safer recreational environment or add a traditional/Southwestern look to your room, Trim-Tex's 11/2" Jumbo Bullnose Corner Bead & Archway is always a great choice to elevate a room beyond the ordinary. 
 STOCK NO.
 LENGTH
 PCS. PER BOX

 7099
 10'
 30

 ARCHWAY
 7199
 10'
 30





#### 1<sup>1</sup>/<sub>2</sub>" Jumbo Bullnose Molded Corners & Accessories

A perfect finish doesn't always have to mean spending lots of time and money, and in areas where multiple Bullnose beads meet, these 1½"-radius molded corners are the perfect accessories for a faster finish. Bullnose base adapters transition rounded beads to 90-degree corners for installing baseboards.

			914
STOCK NO.	1 1/2" STYLE	PCS. PER BOX	
914	3-Way Outside	50	
915	3-Way Inside	50	
916	6 ½" Base Adapter	35	
		915	916

#### Finishing Tool

Archway Bullnose Corner Bead gives you a rounded, unique finish, but can be a challenge to coat with compound. By using this finishing tool for each coat, you will wipe the bead clean and fill the bead's notched slots with mud. Suitable for both <sup>3</sup>/<sub>4</sub>" Large and 1 <sup>1</sup>/<sub>2</sub>" Jumbo Bullnose Archway corners.

#### 1<sup>1</sup>/<sub>2</sub>" Jumbo Bullnose Inside Corner Bead

Inside corners, while not always thought of as areas where one can implement interesting design choices, present a great opportunity to add subtle flair to any room. The 1½" Jumbo Bullnose Inside Corner Bead brings the soft, rounded style of our popular Bullnose family of solutions to 90-degree inside corners, for a dash of added flavor.



 STOCK NO.
 LENGTH
 PCS. PER BOX

 7066
 10'
 30

## BOX

#### Quick Tip!

Don't forget to install the drywall with proper setback for your chosen bead. See the setback guides at the beginning of each section for best results.

## Q&A WITH REFRESH HOME IMPROVEMENTS

Aside from being successful rehabbers in their area, Dan and Steve Tuer of Refresh Home Improvements have become known for their funny, personable instructional videos. With hundreds of thousands of followers between their Instagram, TikTok and YouTube pages, the Toronto-based brothers take their fans behind the drywall to explain how to solve common problems.

#### Trim-Tex: Why do you use vinyl corner bead over other materials in your work?

**Dan:** We haven't been in the industry for 40 years, so we can't stand on that, but we can stand on is tests and how much easier it is for us to install it, and how much cleaner it looks when we install it.

**Steve:** That's the short answer, because we've done both. However many they are – I feel like we've done the paper, the metal, the vinyl. We've tried all of them, and we learned all of them. It wasn't like we were established in one method or another. They all started from a fairly equal standpoint.

**Dan:** Ultimately, Trim-Tex is the one we'd rather work with. What's great about our solving our drywall problems is we found a company that has solutions to all these things.

#### TT: In your videos, you explain how you do your work. If you do that job well, couldn't you be losing out on business?

Steve: We're magicians revealing our secrets.

#### TT: Yes. Why?

**Steve:** In my opinion, it's because I don't think that the trick has never been how it's done. It's, do you want to do it? Are you willing to do it? We



always say that the skill comes with time. The skill is acquired through practice and repetition. There shouldn't be a secret in how you do this stuff. This should be accessible to everyone.

**Dan:** The vast majority of tradespeople come home feeling great that we've built something that we're proud of. There is so much room for happiness in the trades and we love tapping into that!!

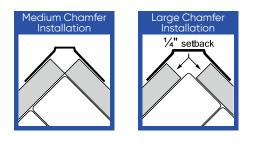



66 WE'RE MAGICIANS REVEALING OUR SECRETS.<sup>99</sup>





Bring sharp lines, soft edges and stark shadows by using Chamfer corner beads on your next project, adding a hint of elegance to every edge on which they're featured.







#### Medium Chamfer Bead® and Archway

#### \*Also known as 350 Chamfer\*

A popular style among architects, finishers and interior designers alike, Medium Chamfer Bead gives your corners a modern look with crisp lines and stark shadows. The bead's tighter, <sup>3</sup>/<sub>4</sub>"-wide chamfered surface can soften any room, and is available in an easy-to-flex archway version to handle openings of any shape.

#### STOCK NO. LENGTH PCS. PER BOX 9608 8' 30 9609 9' 30 9610 10' 30 ARCHWAY 9650 10' 30

LENGTH

10'

PCS. PER BOX

20

STOCK NO.

9670



#### Medium Chamfer Bead<sup>®</sup> Splayed

#### \*Also known as 350 Chamfer\*

A popular style among architects, finishers and interior designers alike, Medium Chamfer Bead gives your corners a modern look with crisp lines and stark shadows. This splayed version of the bead is a stylish choice for finishing off-angles, fitting a standard 135-degree outside corner.

#### Medium Chamfer Bead<sup>®</sup> Molded Corners & Accessories


#### \*Also known as 350 Chamfer\*

A perfect finish doesn't always have to mean spending lots of time and money, and in areas where multiple Medium Chamfer beads meet, these molded corners are the perfect accessories for a faster finish. Base adapters transition Chamfer beads to 90-degree corners for installing baseboards.

#### Large Chamfer Bead® and Archway

A popular style among architects, finishers and interior designers alike, Large Chamfer Bead gives your corners a modern look with crisp lines and stark shadows. The bead's larger, 11/8"-wide chamfered surface can soften any room, and is available in an easy-to-flex archway version to handle openings of any shape.

STOCK NO	D. 350 CHAMFER STYLE	PCS. PER BOX
941	3-Way	50
944	6 ½" Base Adapter	50
946	5 ¾" Splayed Base Adapte	er 25
948	Off-Angle 3-Way	25



STOCK NO.	LENGTH	PCS. PER BOX
9508	8'	30
9509	9'	30
9510	10'	30
<b>ARCHWAY</b> 9550	10'	30





#### Large Chamfer Bead<sup>®</sup> Splayed

A popular style among architects, finishers and interior designers alike, Large Chamfer Bead gives your corners a modern look with crisp lines and stark shadows. This splayed version of the bead is a stylish choice for finishing off-angles, fitting a standard 135-degree outside corner.





940

#### Large Chamfer Bead® Molded Corners & Accessories

A perfect finish doesn't always have to mean spending lots of time and money, and in areas where multiple Large Chamfer beads meet, these molded corners are the perfect accessories for a faster finish. Base adapters transition Chamfer beads to 90-degree corners for installing baseboards.

<b>STOCK NO.</b>	CHAMFER STYLE	PCS. PER BOX
940	3-Way	50
945	6 ¾" Base Adapter	50
946 6	" Splayed Base Adapte	er 25
947	Off-Angle 3-Way	25





## REVEAL & SHADOW BEADS

Feeling bold? Reveal & Shadow Beads raise the bar for modern trim designs, creating stylish reveal details for doors, windows, bare walls and other everyday essentials.





#### Architectural Reveal Bead

Reveals are a great way to add interesting design elements to a bare wall – they give any room in which they're installed a sleek, modern and unique quality. Trim-Tex's Architectural Reveal Bead creates the sharpest, cleanest aesthetic reveals in drywall you can get, with 1/8" of built-in expansion control.

#### Architectural F Reveal Bead

Architectural F Reveal Bead takes the trimless look to a whole new level, and subtly elevates everyday room details. This solution is your secret weapon for creating sharp, clean edge reveal effects when butting up to door jambs, windows and other unfinished interior architectural components.

STOCK NO.	SIZE	LENGTH	PCS. PER BOX
AS5150	1⁄4" x 1⁄4"	10'	25
AS5130	<sup>3</sup> /8" x <sup>3</sup> /8"	10'	20
AS5110	1⁄2" x 1⁄2"	10'	20
AS5325	5⁄8" x 5⁄8"	10'	15



STOCK NO.	SIZE	LENGTH	PCS. PER BOX
AS8720	<sup>3</sup> /8" x <sup>3</sup> /8"	10'	25
AS8710	1⁄2" x 1⁄2"	10'	25
AS8750	5⁄8" x 5⁄8"	10'	20



#### Architectural Z Shadow Bead

Architectural Z Shadow Bead is your key to executing so many elegant drywall designs, from stylishly trimless doors to walls that appear to float above the ground. The bead creates a sharp, clean edge reveal effect when butting up to ceilings, base trim and other finished interior architectural components.

#### Tear Away Shadow Bead and Archway with Flexible Leg

Add a dash of flavor to any room by using the Tear Away Shadow Bead & Archway to create a reveal effect when butting up to ceilings, base trims, and other finished interior architectural components. This solution features a tear-off strip to leave a clean finished edge. The archway version creates shadow effects along curved walls or soffits.

STOCK NO.	SIZE	LENGTH	PCS. PER BOX
AS5410	1⁄2" x 1⁄4"	10'	50
AS5510	1⁄2" x 1⁄2"	10'	50
AS5610	1⁄2" x 3⁄4"	10'	50
AS5810	5⁄8" x 1⁄2"	10'	50
AS6010	5⁄8" x 5⁄8"	10'	50
AS5910	5⁄8" x 3⁄4"	10'	50



STOCK NO.	SIZE	LENGTH	PCS. PER BOX
5510T	1⁄2" x 1⁄2"	10'	25
5520T	<sup>3</sup> ⁄8" X <sup>3</sup> ⁄8"	10'	25
ARCHWAY			
5550T	<sup>3</sup> /8" x <sup>3</sup> /8"	10'	25
5560T	1⁄2" x 1⁄2"	10'	25





These tables identify the minimum inside and outside radius a Shadow or Reveal bead requires to finish cleanly. Anything less than the minimum number listed for both inside and outside corners will not work.

REVEALS						
STOCK NO.	A+B SIZE	INSIDE	OUTSIDE			
AS5150	1⁄4" x 1⁄4"	1'	1'			
AS5130	<sup>3</sup> /8" × <sup>3</sup> /8"	1'	2'			
AS5110	1⁄2" x 1⁄2"	6'	3'			
AS5325	5⁄8" × 5⁄8"	9'	4'			

F REVEALS					
STOCK NO.	A+B SIZE	INSIDE	OUTSIDE		
AS8710	1⁄2" x 1⁄2"	7'	6'		
AS8720	<sup>3</sup> /8" × <sup>3</sup> /8"	5'	4'		
AS8750	5/8" x 5/8"	9'	7'		


Z-SHADOW						
STOCK NO.	A+B SIZE	INSIDE	OUTSIDE			
AS5410	1⁄2" x 1⁄4"	12'	20'			
AS5510	1⁄2" x 1⁄2"	12'	20'			
AS5610	1⁄2" x 3⁄4"	12'	20'			
AS5810	5⁄8" x 1⁄2"	20'	25'			
AS6010	5⁄8" x 5⁄8"	20'	25'			
AS5910	5⁄8" x 3⁄4"	20'	25'			







Cap unfinished drywall edges quickly and easily with the J Bead, the first vinyl drywall finishing bead ever manufactured, kicking off Trim-Tex as an industry powerhouse back in 1969.





#### J Bead

The bead that started it all! The world's first vinyl drywall finishing bead, this venerable profile still caps unfinished drywall with unparalleled ease – no mud required! Use this bead anywhere a finished drywall edge is called for.

STOCK NO.	SIZE	LENGTH	PCS. PER BOX
1010	3⁄8"	10'	50
1108	1⁄2"	8'	50
1110	1⁄2"	10'	50
1210	5⁄8"	10'	50



#### Mud On J Bead

An ideal profile to transition between drywall and another surface material such as tile, glass or wood. The bead installs with adhesive spray and staples for extra strength and finishes with mud for a seamless transition.

STOCK NO.	SIZE	LENGTH	PCS. PER BOX
1710	1⁄2"	10'	50
1810	5⁄8"	10'	50



#### Shadow Line J Bead

Perfect solution for capping unfinished drywall quickly and easily – no mud required! This bead has a slightly raised profile on one side that imparts a contemporary finish option.

_				
	STOCK NO.	SIZE	LENGTH	PCS. PER BOX
	1308	1⁄2"	8'	50
	1310	1⁄2"	10'	50
	1410	5⁄8"	10'	50




### **INSPIRATION** FROM DRYWALLERS LIKE YOU

With the right solutions and a little imagination, there are endless possibilities for drywall design. Trim-Tex users worldwide prove that every day – check out these eye-catching creations from real drywall finishers.

Go above and beyond on your next project, and tag Trim-Tex or use **#trimtex\_drywall** to possibly be featured on our social media feeds!

#### DRYWALL ISN'T FINISHED WITHOUT YOU!

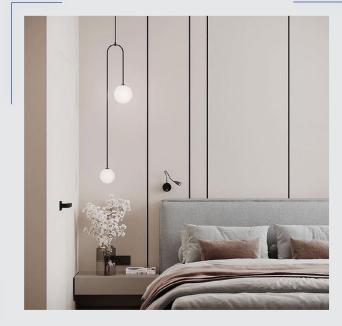














Whether you're working around window returns, base trims or countless other details, you can't find a cleaner or handier solution for finishing the rough edge of drywall than these L Beads.





## Architectural L Bead and Archway

Finish the rough edge of drywall with the sharpest and cleanest L Bead on the market. The possibilities with Architectural L Bead are practically endless, from flawless window returns to intricate ceiling designs to flush baseboards. Its Archway variety is great around ductwork and piping, as well as for finishing columns, curved walls and soffits.

STOCK NO.	SIZE	LENGTH	PCS. PER BOX
AS3206	3/8"	10'	80
AS3210	1⁄2"	10'	80
AS3310	5/8"	10'	80
AS3410	3/4"	10'	50
AS3510	1"	10'	50
AS3610	11⁄4"	10'	50
AS3650	11⁄2"	10'	50
ARCHWAY			
AS3266	3/8"	10'	50
AS3288	1⁄2"	10'	50
AS3299	5⁄8"	10'	50



# Tear Away® L Bead

This is the gold standard for finishing drywall around windows, doors and other essentials. Tear Away Bead features a convenient tear-off strip, which acts as a guide for your taping knife and a protective mask for mudding, resulting in smooth finished edges and far less cleanup.

STOCK NO.	SIZE	LENGTH	PCS. PER BOX
9002	1⁄4"	10'	50
9004	3⁄8"	10'	50
9008	1⁄2"	8'	50
9010	1⁄2"	10'	50
9012	1⁄2"	12'	50
9110	5⁄8"	10'	50



## Shower Bead

The must-have solution for finishing around showers and tubs! Shower Bead bridges gaps 2" or less between drywall and other substrates. But finishers especially love it for shower/tub enclosures because it uses significantly less mud than filling and papertaping those sizable gaps, offering a mold-free alternative to paper in damp areas like these.

\*Use 9358 for ½" drywall and 9368 for 5/8" drywall\*

## Flat Tear Away<sup>®</sup> L Bead

For finishing around building components like windows and doors, where the drywall is sometimes butted too close to slip a return leg behind it – or when backing materials, like acoustical sealant, have been added – Flat Tear Away can be a lifesaver. Its tear-off strip serves as a protective mask to create clean finished edges.

STOCK NO.	SIZE	LENGTH	PCS. PER BOX
9358	3⁄8"	8'	25
9368	1⁄2"	8'	25



 STOCK NO.
 SIZE
 LENGTH
 PCS. PER BOX

 9000
 Flat
 10'
 50





## Pullaway® L Bead

Got a messy job that needs maximum masking protection? This bead's for you! This Pullaway L Bead creates a smooth finished edge when drywall meets another substrate. Its removable strip pulls out easily after finishing, and provides up to ½" of masking protection. 
 STOCK NO.
 SIZE
 LENGTH
 PCS. PER BOX

 3010
 ½"
 10"
 35





# WHAT IS BUTTBOARD?

Buttboard is an OSB (oriented strand board) solution used to create flat butt joints using less mud, saving users both time and money. It's not just a regular plank of wood, though; it's uniquely engineered to be slightly thicker on each side than it is in the middle.

Meanwhile, a butt joint forms anytime two cut ends of drywall sheets meet, or "butt up," against each other – meaning, without the cavity created by factory-tapered edges, your finishing work will form a hump that must be feathered out properly to get a smooth, paint-ready surface. And hiding that joint is a slow and fussy process, requiring a considerable buildup of mud.

Since Buttboard has that sunken middle section, attaching your drywall sheets to this backing material instead of just your studs means it's able to pull back the cut edges of those sheets, simulating a factory edge. This way, we still get that recessed joint in the drywall, helping you to create perfectly flat walls using around half the time and material you would otherwise.

#### Installation is simple:

- Center joint between the studs do not attach the drywall to the studs on either side of the joint.
- Install Buttboard with the black dotted line (which you'll find running down the center of the plank) facing the drywall.
- Install screws every eight to 12 inches, one inch back from the drywall butt edge.
- Butt the end of the second drywall into place, leaving a slight gap, and attach to the Buttboard.
- Finally, install the screws on the adjoining studs.

See page 64 for more product info!



# MADE FOR MOVEMENT

Structural movement can be a finisher's worst enemy, causing cracks and costly damage – these sophisticated solutions eliminate this threat, creating faultless finishes that stand the test of time.





## Magic Corner™

For drywallers who have a lot of inside corners to finish and not a lot of time, Trim-Tex's Magic Corner Expansion Bead lives up to its name. Like magic, it installs quickly and easily, even on off-angles and vaulted ceilings. Magic Corner counteracts inside-corner cracking from structural movement, allowing up to 3/6" in controlled movement.

## 093V Expansion

Control joints have met their match! This bead is meticulously crafted of both rigid and flexible PVC to create a deep "V" that flexes to accommodate <sup>3</sup>/<sub>8</sub>" in building movement. Tear off strips make finishing easy.

STOCK NO.	LENGTH	PCS. PER BOX
4366	10'	50
4320	200'	1 Roll



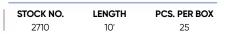
 STOCK NO.
 LENGTH
 PCS. PER BOX

 093V
 10'
 20



## Hideaway Expansion

This expansion bead features a shallow profile while still accommodating up to <sup>3</sup>/<sub>8</sub>" in building movement thanks to its rigid and flexible PVC construction. Finish is a breeze with its tear off strips. The finished result produces a very stealthy control joint.





## Deflection Bead

When a wall joint is subject to the stresses of building movement, the Wall Mounted Deflection Bead is the best solution for the job. Its flexible gasket is able to form a perfect seal within the joint, compressing and expanding during deflection (up to 7/16"), thus preventing inside corner cracking.

I	STOCK NO.	LENGTH	PCS. PER BOX
	9220	10'	48





## Flat Deflection Bead

This simple solution prevents inside corner cracking when installed against a ceiling or concrete deck that may be subject to movement, to be used alongside backing materials in the head-of-wall gap for a code-compliant assembly. Its flexible gasket compresses and expands, providing protection for up to  $\frac{1}{2}$ " of deflection, while its tear-off strip leaves a clean finished edge.

# STOCK NO. LENGTH PCS. PER BOX 9230 10' 60



# Super Seal Tear Away® L Bead

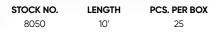
Super Seal Tear Away possesses a flexible bubble gasket, which forms a perfect, permanent seal around windows, doors and areas where drywall butts up to concrete walls. This reduces sound transmission, replacing acoustical caulk, and provides relief from the stresses of structural movement. The attached tear-off strip acts as a protective mask for mudding.





# Truss Backing Angle


Truss uplift can cause inside corner cracking on interior partition walls that can be costly and time-consuming to repair. Attaching your framing to Truss Backing Angle eliminates this risk entirely, allowing trusses to expand and contract independently while the drywall along your inside corners stays firmly in place.





# **CODE COMPLIANCE**

Combining the craftsmanship of Trim-Tex's tried-and-true vinyl beads with cutting-edge firestopping and soundproofing technology, these speedy code compliance solutions blaze past unreliable sealants and sprays to chart a new path forward.





## Fire Rated 093V Expansion

Building out fire-rated control joints on wall assemblies using traditional methods is costly and time consuming. Our fire rated 093X-V expansion bead revolutionizes this process. Integrated intumescent tape is fire rated up to 2 hours, and the flexible bead accommodates up to 3%" in building movement.

STOCK NO.	LENGTH	PCS. PER BOX
093X-V	10'	20



## Fire Bead™

Fast, simple and cost-effective, Fire Bead is the new go-to standard for firestopping in wall joints. Available in 1- and 2-hour fire ratings, Fire Bead provides protection for up to  $\frac{1}{2}$ " of building deflection with cuttingedge firestopping technology to halt the passage of smoke, fire and sound.

STOCK NO.	LENGTH	PCS. PER BOX
9250 – 1hr	10'	30
9260 - 2hr	10'	22



## Hotrod XL<sup>™</sup>

Hotrod XL is a powerful and versatile fire rated drywall accessory, built to slam the brakes on the passage of smoke, fire and sound. This solution combines Trim-Tex's Flat Deflection Bead with compressible foam and intumescent tape for a perfect seal along head-of-wall joints, providing a full <sup>3</sup>/<sub>4</sub>" of building movement. 
 STOCK NO.
 LENGTH
 PCS. PER BOX

 9280
 10'
 10



## Hotrod Type-X®

Combining compressible foam with intumescent tape that expands when exposed to intense heat, Hotrod Type-X replaces finicky fire sprays over mineral wool. Its rectangular profile is easily compressed into a deflection gap between drywall and its adjoining structure for a fast, simple firestopping solution. Pair with Flat Deflection Bead (page 45) for seamless results.

STOCK NO.	SIZE	LENGTH	PCS. PER BOX
9284	½" x 1"	4'	20
9285	1" x 1"	4'	10





## Fire Gasket<sup>™</sup>

Fire Gasket is the fastest firestopping solution for head-of-wall joints on the market, installing up to five times faster than traditional sealants and sprays. Fire Gasket is installed pre-drywall, and is available in three different sizes to provide a range of unencumbered movement – 0.5", 1" and 1.5".

## Sound Gasket™

Preventing the passage of noise through head-of-wall joints has never been easier or faster than installing Trim-Tex's Sound Gasket. This simple drywall accessory – a vinyl profile, bubble gasket (providing up to 1" of building movement) and adhesive foam – is the most advanced soundproofing solution for wall joints on the market.

## Smoke & Sound Stop

Smoke & Sound Stop is a compressible, rectangular length of foam, providing a flexible backing for smoke and sound abatement within interior building joints. Made from fabricated open-cell polyurethane, Smoke & Sound Stop is a simple, easily installed sound-dampening solution. Not recommended for wet areas.

STOCK NO.	SIZE	LENGTH	PCS. PER BOX
9265	1⁄2"	10'	20
9270	1"	10'	20
9275	1½"	10'	20





STOCK NO.

9290



# SOUND GASKET CASE STUDY: CHULA VISTA, CA

How Trim-Tex's Sound Gasket Revolutionized Soundproofing for This SoCal Luxury Apartment Complex

In Chula Vista, Calif., multifamily housing is being built almost as fast as you can find people to fill them. For builders, this kind of sky-high demand for luxury living spaces presents some serious challenges, especially when it comes to code compliance requirements, like dampening the passage of sound between units. Traditional methods of soundproofing for wall joints (i.e., acoustical caulks) are tricky to install, often requiring multiple trips by the finishing crews to get the job done correctly.



Tired of the labor/material costs and callbacks acoustical caulk so frequently requires, the team at Southern California Interiors, Inc., started to search for a better, faster way. And soon enough, they discovered Sound Gasket, the most advanced soundproofing solution for wall joints on the market. By using Sound Gasket on all bottomof-wall joints between units at The Avalyn - a luxury apartment complex project comprised of eight buildings and 480 individual units - they were able to take care of their soundproofing work up to five times faster than before; eliminate installer errors causing callbacks; and, instead of going into each unit two to five times to apply and re-apply caulk, each apartment only required one trip by one installer to get it right.


"Going back, refilling, doing it twice, three times – realistically, we don't have the money for that," said Southern California Interiors President/CEO


Jesse Rodriguez. "We get paid to caulk on the bottom regardless of the conditions, whether we do it once good, or whether we do it five times on our own dime ... Then, we compare it to [Sound Gasket] and say, okay, what the cost of your product is, based upon all the other things we have to buy to make sealants work – believe it or not, I'm saving money that way. Definitely, I'm saving money!"

"In my eyes, it's a superior product to the caulking all around," added Southern California Interiors Estimator/Project Manager Anthony Anderson. "In regards to 'training' our guys, if you will, there hasn't been a big learning curve. The guys have a unit down and, after that, they're pretty much on the ground running on all the other units as well. It's just overall better product. It's cleaner, it's faster and our guys are picking it up pretty quick."

# ACOUSTICAL & CEILING BEADS

Elevate your ability to work with ceiling tiles, getting the job done faster and easier than ever, while allowing you to shape your ceilings alongside curved wall surfaces.







## Flex Grid Angle

Acoustical tiles may be standard for commercial ceilings, but they can be limiting for designs that go beyond straight, squared walls. This is why we introduced Flex-Grid Angle, the ultimate way to easily finish acoustical ceilings terminating at curved walls or surfaces, with multiple radiuses to fit most contours.

# STOCK NO. SIZE LENGTH PCS. PER BOX 8158 7/8" 8' 63 8159 9/6" 8' 63



## Mud On Ceiling Bead


The Mud On Ceiling Bead makes working with drywall and drop ceilings faster and easier than ever. Use this solution wherever a new wall butts up against an existing drop ceiling, with ceiling tiles resting on its vinyl flange. The tear-off protective masking protects the visible flange from joint compound and paint for easy clean-up.

STOCK NO.	SIZE	LENGTH	PCS. PER BOX
5010	7⁄8"	10'	40
5012	7⁄8"	12'	40
5020	%16"	10'	40



# **RETURNS & JAMBS**

Finishing window returns, door jambs and rough drywall openings has never been easier thanks to these solutions. Rack up big time and material savings with these big beads!





## Fast Cap

For drywall pros searching for new ways to speed up their finishing jobs, we have the solution you're looking for: Fast Cap. Use this on doorways, wall ends, knee walls and closets to totally eliminate the need for finishing drywall faces and corner beads. 4  $\frac{5}{8}$ " Fast Cap is designed for 2 x 4 wood studs only; the 4  $\frac{7}{8}$ " Fast Cap can be used with wood studs or 3  $\frac{5}{8}$ " metal studs. Fast Cap 3  $\frac{1}{2}$ " and 3  $\frac{3}{4}$ " are designed to be used with 2  $\frac{1}{2}$ " metal studs.

STOCK NO.	SIZE	LENGTH	PCS. PER BOX
4410	4 5⁄8"	10'	10
4510	4 1⁄8"	10'	10
4883	3 1⁄2"	10'	10
4810	3 3/4"	10'	10



# Oversized L Bead

Finishing window returns can often require extra layers of drywall, lots of joint compound and a combination of corner beads. Or you can use just one solution – an Oversized L Bead. Designed to save labor and material, it features a pre-scored tear-off strip, making the bead fit two sizes in one ( $2 \frac{11}{6}$ " &  $2 \frac{1}{6}$ "). 
 STOCK NO.
 SIZE
 LENGTH
 PCS. PER BOX

 3611
 2 "1/16" & 2 ½"
 10'
 30




## Super L Bead and Archway

To save material and labor on larger surfaces of exposed drywall, like deep window returns, you can't beat the ease and efficiency of Super L Bead & Archway. This solution boasts a super-wide 3 1/8" return leg, and is pre-scored at 2 5/8", 2 1/8" and 1 5/8", making the bead fit four sizes in one. The archway version is great for finishing arched window returns.


## Giant L Bead and Archway

The largest vinyl L Bead you can get! Save material and labor on larger surfaces of exposed drywall, like deep window returns, with Giant L Bead & Archway. This solution boasts a giant  $5 \frac{5}{8}$ " return leg and is pre-scored at  $4 \frac{13}{16}$ ",  $4 \frac{5}{16}$ " and  $3 \frac{13}{16}$ ", making the bead fit four sizes in one. The archway version is great for finishing arched window returns.





IGTH PCS. PER BOX
10' 20
10' 20



# **TOOLS & ACCESSORIES**

From abrasives to drywall backers to access doors to installation aids, Trim-Tex has you covered, helping you execute a flawless finish on every job, every time.





## 847<sup>®</sup> Spray Adhesive

A must-have for pro drywall finishers, 847 Spray Adhesive is the key to flawlessly installing most Trim-Tex vinyl beads. A high-tack, pressure-sensitive spray, 847 is carefully formulated to provide extremely strong adhesion between vinyl beads and drywall. **STOCK NO.** 847 PCS. PER BOX 1 case = 12 cans



# Powdered Mud-Max®

If you want to easily improve the strength and adhesive performance of all drywall joint compounds, textures and plaster products, Powdered Mud-Max is your go-to solution. A single 2.5 gallon bucket of Powdered Mud-Max is good for up to 80 standardsize buckets of joint compound. STOCK NO. 855 PCS. PER BOX 14lb bucket



# Black Widow® Pro Sander

The Black Widow Pro Sander covers more surface area with less user fatigue, and no hard edges means no scuffing on inside corners. Its pole extends to 48", and its quick-change system makes this the go-to sanding tool of choice for drywall pros.


# STOCK NO.DESCRIPTIONPCS. PER BOX540Sander4540PSander & Pole4



## Black Widow® Sanding Pads

Black Widow Sanding Pads are the abrasives of choice for drywall pros. Each pad's abrasive grit is bonded directly to the foam, so there's no hard edges to scuff inside corners.

:	STOCK NO.	GRIT	PCS. PER BOX
	560-FX	Extra Fine	24 (4 packs of 6)
	560-F	Fine	24 (4 packs of 6)
	560-M	Medium	24 (4 packs of 6)
	560-C	Coarse	24 (4 packs of 6)
	560-CX	Extra Coarse	24 (4 packs of 6)





## Full Circle Sanding Tools

The Radius 360° Sanding Tool's unique round shape, die-cast aluminum head and wide pivot brackets speeds up the sanding process, allowing finishers to quickly maneuver in any direction without lifting the sanding pad. This tool is perfect for sanding large surface areas, with a variety of accessories to match any job.

STOCK NO.	STYLE	PCS. PER BOX
360	360 Sanding Tool	6
360-PWRPD	9" Power Pad	6
362	Std. Foam Repl. Pad	6
365-80	Sanding Disc 80 Grit	100
365-100	Sanding Disc 100 Grit	100
365-120	Sanding Disc 120 Grit	100
365-150	Sanding Disc 150 Grit	100
365-180	Sanding Disc 180 Grit	100
365-220	Sanding Disc 220 Grit	100
365-240	Sanding Disc 240 Grit	100
365-280	Sanding Disc 280 Grit	100



## Dual Angle Dual Grit Sanding Block

Pro drywallers handpick Trim-Tex's abrasives for a flawless finish. Our Dual Angle Sanding Block – which is 40% larger than standard blocks, measuring 5" x 31/4" – features two tapered edges to simplify corner sanding and two radius edges to prevent gouging and scuffing.

STOCK NO.	GRIT	PCS. PER BOX
885F	Fine/Fine	24
885F-BULK	Fine/Fine	100
885	Medium/Fine	24
885-BULK	Medium/Fine	100



## Single Angle Sanding Block

Pro drywallers handpick Trim-Tex's abrasives for a flawless finish. Our Single Angle Sanding Block is 40% larger than standard blocks, and features a steep tapered edge, designed to prevent unintentional sanding of the opposite wall. The opposite edge benefits from Trim-Tex's exclusive radius corner, which prevents scratching and gouging.

STOCK NO.	GRIT	PCS. PER BOX
888F	Fine	24
888F-BULK	Fine	100
888M	Medium	24
888M-BULK	Medium	100





# Buttboard<sup>™</sup> Drywall Backer

Trim-Tex's solution to eliminating butt-joint bulges is a favorite among pro drywall finishers. Buttboard Drywall Backer is a uniquely engineered OSB plank that pulls back the edges of the cut end of the drywall, creating a tapered edge that requires far less time and far less joint compound to finish.

BUTTBOA			
	PCS. PER BOX	LENGTH	STOCK NO.
	12	48"	825
Transa and a second	12	54"	826
	500	48"	825S
	500	54"	826S
a starter and			
the second second			
a second the second			
and the second			
a serie of the series of the s	1		
	E.		
and the stand			
and the second se			





## **Pro Series** 4-in-1 Hopper

For Fast Edge®, Mud Set Beads and more, you can't find a better companion tool for a quick and painless installation than the Pro Series 4-in-1 Hopper. Includes inserts to fit a variety of profiles. Simply fill the hopper with joint compound, slide the bead through and apply it directly to the drywall - that's all there is to it!

STOCK NO. DESCRIPTION PCS. PER BOX 390 Hopper 391 Stand 1



## **Pro Series Quad Roller**

Consider the Pro Series Quad Roller your magic wand for executing perfectly straight corner beads every time. Its four self-aligning wheels evenly apply pressure to the bead, with custom-built heads for flawlessly installing Fast Edge® or mud set corners. Includes a 54" aluminum pole.

STOCK NO.	DESCRIPTION	PCS. PER BOX
460	90° Mud Set	1
463	Fast Edge® Paper	1



## **Pop-Out Flat Access Door**

For quick access to plumbing parts, wiring or any other locations where access is required at regular intervals, a solid Flat Access Door Panel like this one is going to be crucial. Featuring a convenient pop-out door, this panel is designed to blend in with your drywall, and is created from glass fiber reinforced gypsum for increased strength. Available in rounded or squared corner styles.

\*Custom sizes available. Call for quote.\*

## **Hinged Flat Access Door**

For quick access to plumbing parts, wiring or any other locations where access is required at regular intervals, a solid Flat Access Door Panel like this one is going to be crucial. Featuring a convenient hinged door, this panel is designed to blend in with your drywall, and is created from glass fiber reinforced gypsum for increased strength. Available in rounded or squared corner styles.

\*Custom sizes available. Call for quote.\*

ş	STOCK NO.	SIZE	STYLE
	RC-12	12" x 12"	Radius Corner
	RC-16	16" x 16"	Radius Corner
	RC-18	18" x 18"	Radius Corner
	RC-24	24" x 24"	Radius Corner
	SQ-12	12" x 12"	Square Corner
	SQ-16	16" x 16"	Square Corner
	SQ-18	18" x 18"	Square Corner
	SQ-24	24" x 24"	Square Corner

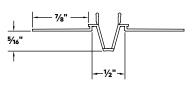


STOCK NO.	SIZE	STYLE
RCHG-12	12" x 12"	Slotted Radius Corner
RCHG-24	24" x 24"	Slotted Radius Corner
SQHG-12	12" x 12"	Slotted Square Corner
SQHG-24	24" x 24"	Slotted Square Corner

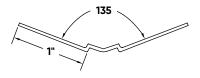




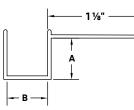
#### **093V Expansion**



#### Adjustable Inside Corner Bead

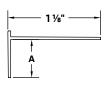


#### **Architectural F Reveal Bead**



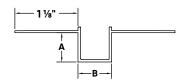
A+B SIZE
1⁄2" x 1⁄2"
<sup>3</sup> /8" × <sup>3</sup> /8"
<sup>5</sup> /8" × <sup>5</sup> /8"

#### Architectural L Bead & Archway



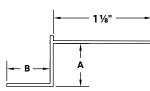
STOCK NO.	A SIZE
AS3206	3/8"
AS3210	1⁄2"
AS3310	5/8"
AS3410	3/4"
AS3510	1"
AS3610	11⁄4"
AS3650	1 1⁄2"
ARCHWAY	
AS3266	3/8"
AS3288	1⁄2"
AS3299	5/8"

#### Architectural Reveal Bead



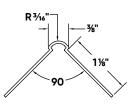
STOCK NO.	A+B SIZE
AS5150	1⁄4" x 1⁄4"
AS5130	<sup>3</sup> /8" × <sup>3</sup> /8"
AS5110	1⁄2" x 1⁄2"
AS5325	5⁄8" × 5⁄8"

#### Architectural Z Shadow Bead

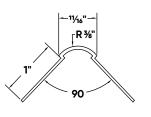


STOCK NO.	A+B SIZE
AS5410	1⁄2" x 1⁄4"
AS5510	1⁄2" x 1⁄2"
AS5610	1⁄2" x 3⁄4"
AS5810	5⁄8" x 1⁄2"
AS6010	5⁄8" X 5⁄8"
AS5910	<sup>5</sup> /8" x <sup>3</sup> /4"

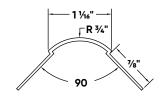
#### Bullnose Corner Bead, 3/16" Small



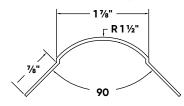
#### Bullnose Corner Bead & Archway, 3/8" Medium



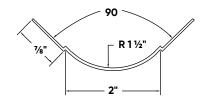
Bullnose Corner Bead & Archway, 3/4" Large



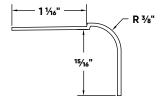
#### Bullnose Corner Bead & Archway, 1 1/2" Jumbo



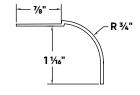
#### Bullnose Inside Corner Bead, 1 1/2" Jumbo



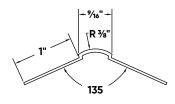
#### Bullnose Kerfed Bead, 3/8" Medium



#### Bullnose Kerfed Bead, 3/4" Large

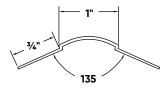


#### Bullnose Splayed Corner Bead, 3/8" Medium

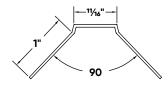




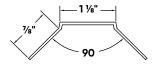




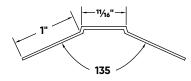
Chamfer Bead® & Archway, Medium



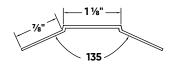
Chamfer Bead® & Archway, Large



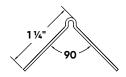
### Chamfer Bead® Splayed, Medium

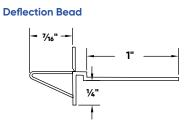


#### Chamfer Bead® Splayed, Large




#### **Corner Bead & Archway**



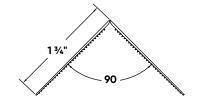




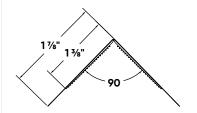


STOCK NO.	A SIZE
4410	4 5⁄8"
4510	4 1/8"
4883	3 1⁄2"
4810	3 3⁄4"
	4410 4510 4883

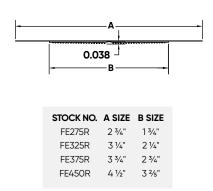


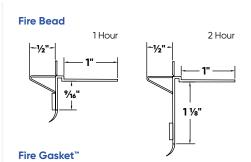


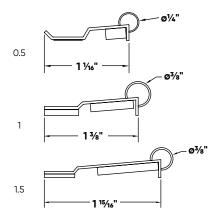
Fast Edge® Paper



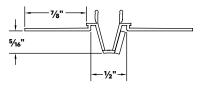
#### Fast Edge® Rolls



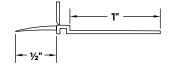




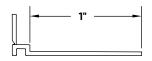
Fire Rated 093V Expansion



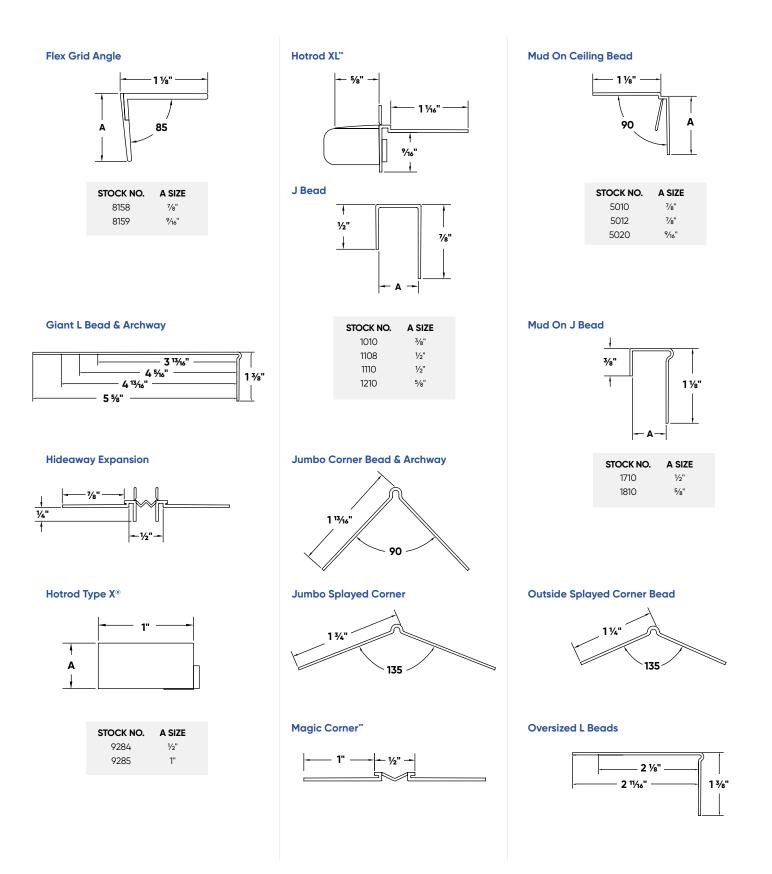
Flat Deflection Bead



Flat Tear Away® L Bead

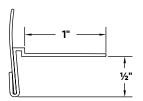




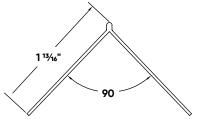




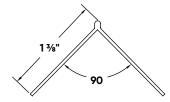
#### Pullaway® L Bead



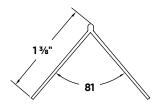
Rigid Jumbo Low Profile Corner Bead & Archway



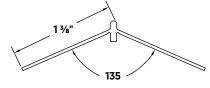
#### **Rigid Low Profile Corner Bead & Archway**



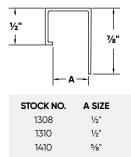
Closed Angle

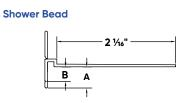


**Rigid Splayed Adjustable Corner Bead** 



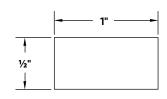
Shadow Line J Bead



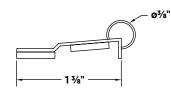


STOCK NO.	A SIZE	B SIZE
9358	3⁄8"	1⁄4"
9368	1⁄2"	3⁄8"

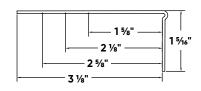
#### Smoke & Sound Stop



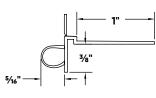
#### Sound Gasket<sup>™</sup>



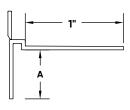
#### Super L Bead & Archway



#### Super Seal Tear Away® L Bead

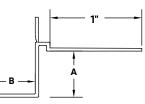


#### Tear Away® L Bead



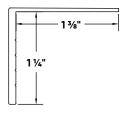
STOCK NO.	A SIZE
9002	1⁄4"
9004	3/8"
9008	1⁄2"
9010	1⁄2"
9012	1⁄2"
9110	5/8"

#### Tear Away Shadow Bead & Archway w/ Flexible Leg



STOCK NO.	A+B SIZE
5510T	1⁄2" x 1⁄2"
5520T	<sup>3</sup> /8" × <sup>3</sup> /8"
ARCHWAY	
ARCHWAY 5550T	<sup>3</sup> ⁄8" X <sup>3</sup> ⁄8"

#### **Truss Backing Angle**





### NUMERICAL

093V Expansion	44
847® Spray Adhesive	62

## Α

Adiustalala Insida Carner Deval	17
Adjustable Inside Corner Bead	13
Architectural F Reveal Bead	
Architectural L Bead and Archway	
Architectural Reveal Bead	
Architectural Z Shadow Bead	

### В

Black Widow <sup>®</sup> Pro Sander	
Black Widow <sup>®</sup> Sanding Pads	62
Bullnose Corner Bead, 3/16" Small	
Bullnose Corner Bead and Archway, 3/8" Medium	
Bullnose Corner Bead and Archway, 3/4" Large	
Bullnose Corner Bead and Archway, 11/2" Jumbo	
Bullnose Finishing and Cleaning Tools, 3/4" Large	20
Bullnose Finishing Tool, 11/2" Jumbo	21
Bullnose Inside Corner Bead, 11/2" Jumbo	
Bullnose Kerfed Bead, 3/8" Medium	
Bullnose Kerfed Bead, 3/4" Large	
Bullnose Molded Corners & Accessories, 3/8" Medium	
Bullnose Molded Corners & Accessories, 3/4" Large	20
Bullnose Molded Corners & Accessories, 11/2" Jumbo	21
Bullnose Splayed Corner Bead, 3/8" Medium	
Bullnose Splayed Corner Bead, 3/4" Large	
Buttboard <sup>™</sup> Drywall Backer	64

### С

Chamfer Bead® and Archway, Medium	26
Chamfer Bead® and Archway, Large	26
Chamfer Bead® Molded Corners & Accessories, Medium	26
Chamfer Bead® Molded Corners & Accessories, Large	27
Chamfer Bead® Splayed, Medium	26
Chamfer Bead® Splayed, Large	27
Corner Bead and Archway	

## D

Deflection Bead	44
Dual Angle Dual Grit Sanding Block	63

### F

Fast Cap	
Fast Edge®	13
Fast Edge® Paper	13
Fast Edge® Rolls	14
Fire Bead	48
Fire Gasket™	
Fire Rated 093V Expansion	48
Flat Deflection Bead	45
Flat Tear Away® L Bead	
Flex Grid Angle	
Full Circle Sanding Tools	63

## G

Giant L Bead and Archway58	3
----------------------------	---

### н

Hideaway Expansion	
Hinged Flat Access Door	
Hotrod Type X <sup>®</sup>	
Hotrod XL <sup>™</sup>	

## J

J Bead	34
Jumbo Corner Bead and Archway	
Jumbo Splayed Corner	

### Μ

Magic Corner™	
Mud On Ceiling Bead	
Mud On J Bead	
Mud Set 3/8" Medium Bullnose Corner Bead	
Mud Set Rigid Jumbo Low Profile Corner Bead	12
Mud Set Rigid Low Profile Corner Bead and Archway	12

### 0

Outside Splayed Corner Bead	08
Oversized L Bead	58

### Ρ

Pop-Out Flat Access Door	65
Powdered Mud Max <sup>®</sup>	62
Pro Series 4-in-1 Hopper	65
Pro Series Quad Roller	
Pullaway® L Bead	

## R

Rigid Jumbo Low Profile Corner Bead and Archway	12
Rigid Low Profile Corner Bead and Archway	
Rigid Splayed Adjustable Corner Bead	

#### S

Shadow Line J Bead	
Shower Bead	
Single Angle Sanding Block	63
Smoke and Sound Stop	
Sound Gasket <sup>™</sup>	
Super L Bead and Archway	58
Super Seal Tear Away® L Bead	45

### т

Tear Away® L Bead	38
Tear Away Shadow Bead and Archway with Flexible Leg	30
Truss Backing Angle	¥5



## Trademarks

Trim-Tex, Drywall Art, Pullaway, Tear Away, Mud Set Beads, Step a Bull, Chamfer Bead, Chamfer Stop, Chamfer 3 Way, Chamfer Marker,
350 Chamfer Bead, 350 Chamfer Arch, Magic Corner, Hideaway, 093V,
Fast Cap, Mud on, Flex Grid Angle, 350 Bull, 350 Bull Arch, Miter Marker,
Mud Max, Black Widow, Arch Plus, 847 are trademarks of Trim-Tex, Inc. 093X-V, Fire Bead, Fire Gasket, Sound Gasket, Hotrod Type X and Hotrod XL are trademarks of CEMCO.

## **Custom Lengths & Extrusions**

Trim-Tex offers custom size lengths of existing product on a per-order basis, contact our customer service team for details. Custom shapes and extrusions are available upon request for orders of 10,000 linear feet or more. Tooling and die costs are separate, contact our customer service team for details and personalized quote.

## Warranty

Trim-Tex, Inc. warrants that the products manufactured by Trim-Tex to be free from manufacturing defects when installed in accordance with the guidelines and instructions, where indicated, and in accordance to the customary and ordinary standards of the industry. Trim-Tex, Inc's sole responsibility shall be for the replacement of product only when it has been determined by Trim-Tex, Inc. that the product was defective as a result of manufacturing and not as a result of improper installation or handling. Trim-Tex assumed no liability or responsibility for any direct, indirect or consequential damages that may arise from the use of any product manufactured by Trim-Tex. Trim-Tex assumes no responsibility for any defective product not manufactured by Trim-Tex in which a product of Trim-Tex is attached to or made a part of said product. Neither Trim-Tex, its officers, agents or employees have the authority to make any other warranty either orally or in writing.

# Drywall isn't finished without us.

3700 W Pratt Ave Lincolnwood, IL 60712

(800) 874-2333 info@trim-tex.com trim-tex.com