

SYSTEMS GUIDE

USG Compositions™ are decorative ceiling clouds offered in convenient, ready-to-assemble kits. Compositions allow you to create a custom look, accentuate an area or make a unique design statement. The suspension system, trim and suspension wire are pre-cut and packaged for easy installation.

Compositions™ Decorative Clouds

2 Overview

For More Information

Design Your System	3	Squared Corners
		Rounded Cornerss
Understand Your System	5	System Components
Select Your System	13	Squared Corner Kits
	13	
	27	Rounded Corner Kits

Web Site

usg.com or cgcinc.com

Technical Service

800 USG.4YOU

Overview

FEATURES

- Compositions are offered in several attractive shapes and configurations eliminating the coordination of multiple parts and pieces
- All components are pre-cut and expertly packaged and shipped in one convenient box¹
- Compositions are installed with minimal hanger wires and no wires are required at the perimeter
- Minimal trim intersections with no corner trim intersections create a seamless aesthetic
- Premier Compässo™ Elite extruded perimeter trim
- · Achieve a custom look without the cost and difficult coordination of custom applications

COMPOSITIONS™ DECORATIVE CLOUD

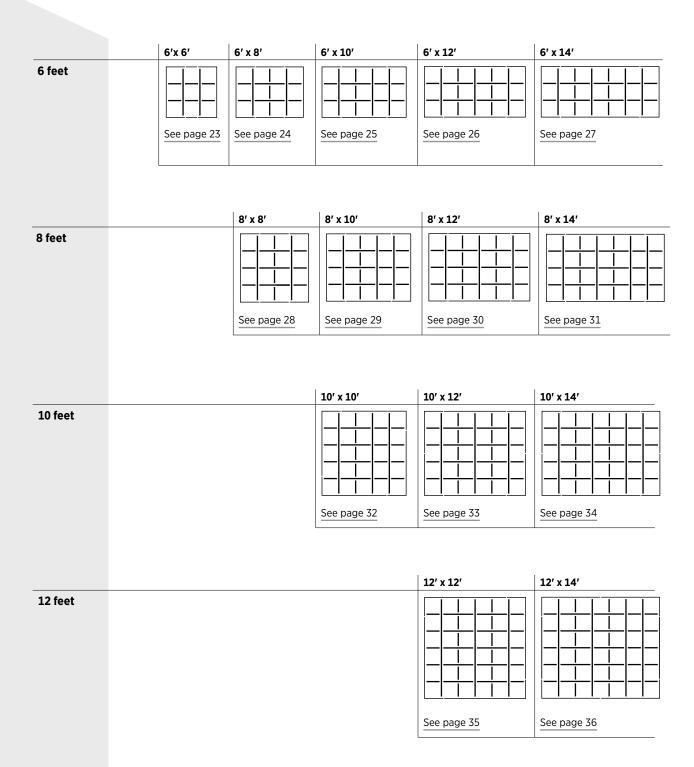


¹Panels not included. Thorough component and full scale load tests were conducted to ensure performance with a variety of infill panels and loading conditions. Infill panel weight shall not exceed 4lbs. (1.81kg.). Solid wood panels are not recommended.


Squared Corners

	6'x 6'	6′ x 8′	6' x 10'	6' x 12'	6' x 14'
6 feet	See page 9	See page 10	See page 11	See page 12	See page 13
		8' x 8'	8' x 10'	8' x 12'	8' x 14'
8 feet		See page 14	See page 15	See page 16	See page 17
			10' x 10'	10' x 12'	10' x 14'
10 feet					
			See page 18	See page 19	See page 20
				12' x 12'	12' x 14'
12 feet					
				See page 21	See page 22

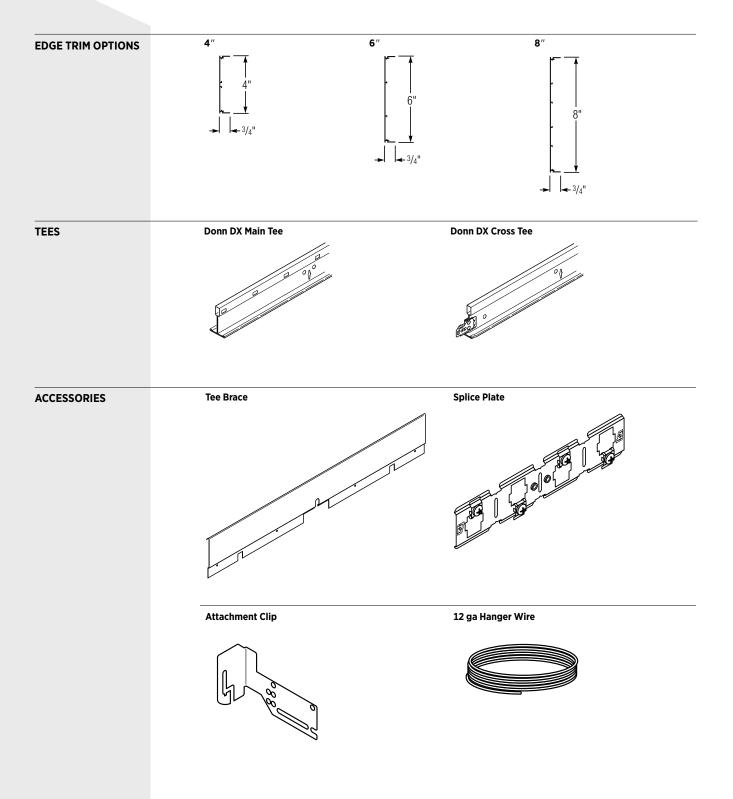
Rounded Corners



System Components



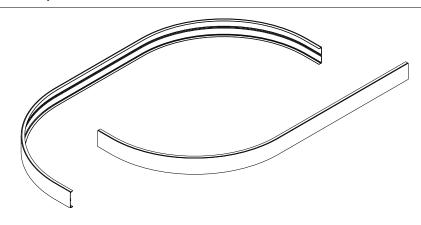
System Components



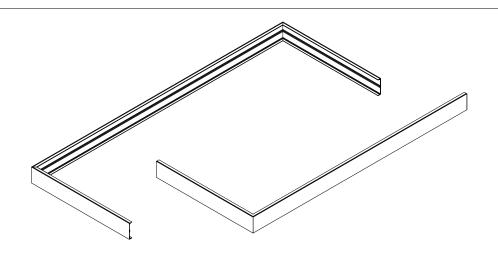
System Components

Compässo Elite Trim

ROUNDED CORNER EDGE TRIM



SQUARED CORNER EDGE TRIM

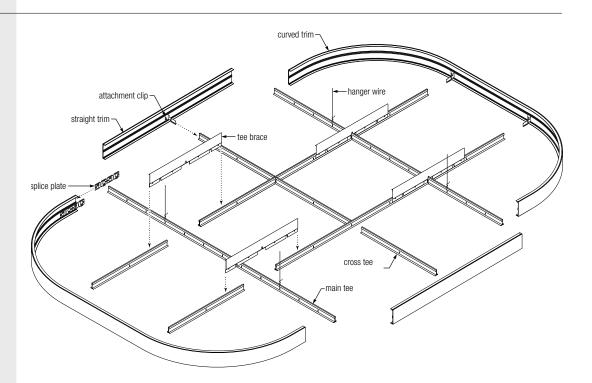


STRAIGHT EDGE TRIM



System Components

ASSEMBLY



Panels not included. Thorough component and full scale load tests were conducted to ensure performance with a variety of infill panels and loading conditions. Infill panel weight shall not exceed 4lbs. (1.81kg.). Solid wood panels are not recommended.

Compositions™ Decorative Cloud

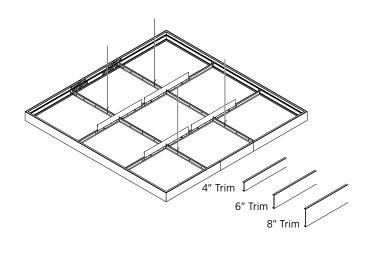
6' x 6' Layout **Squared Corners** 4" 6" or 8" trim

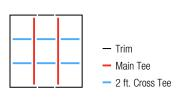


System Kits

Layout	Corner	Edge Trim	Model Name	Commodity Code	Weight1	Dimensions ²
6' x 6'	Squared	4"	CPKT466SDX	279370	116 lbs.	121" x 36" x 8"
		6"	CPKT666SDX	279213	120 lbs.	121" x 36" x 8"
		8"	CPKT866SDX	279240	131 lbs.	121" x 36" x 8"

Assembly





Components	Description	Quantity
Main Tee	DX*/DXL™ 15/16" x 1.64" heavy duty main tees	2
2' Cross Tee	DX*/DXL™ 15/16" x 1.50" x 2' cross tees	6
Tee Brace	24" tee braces	4
Squared Corner Edge Trim	4", 6", or 8" squared corner edge trim	2
Straight Edge Trim	4", 6", or 8" straight edge trim	2
Attachment Clip	attachment clips	8
Hanger Wire	12-ga hanger wire	4

Components	Description	Quantity
Splice Plate Options	4" edge trim splice plates	8
	6" edge trim splice plates	8
	8" edge trim splice plates	12

- (1) Package weight figures presented are averages and may vary slightly
- (2) Exterior dimensions rounded to the nearest inch.

Decorative Clouds

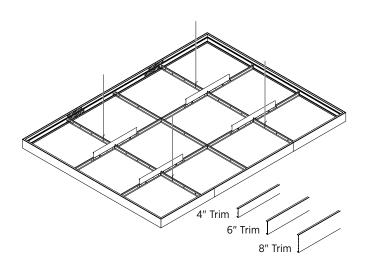
6' x 8' Layout Squared Corners 4" 6" or 8" trim

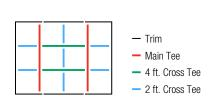


System Kits

Layout	Corner	Edge Trim	Model Name	Commodity Code	Weight1	Dimensions ²
6' x 8'	Squared	4"	CPKT468SDX	279195	123 lbs.	121" x 36" x 8"
		6"	CPKT668SDX	279214	128 lbs.	121" x 36" x 8"
		8"	CPKT868SDX	279241	141 lbs.	137" x 36" x 8"

Assembly





Components	Description	Quantity
Main Tee	DX*/DXL™ 15/16" x 1.64" heavy duty main tees	2
4' Cross Tee	DX*/DXL™ 15/16" x 1.50" x 4' cross tees	2
2' Cross Tee	DX [®] /DXL [™] 15/16" x 1.50" x 2' cross tees	7
Tee Brace	24" tee braces	4
Squared Corner Edge Trim	4", 6", or 8" squared corner edge trim	2
Straight Edge Trim	4", 6", or 8" straight edge trim	2
Attachment Clip	attachment clips	10

Components	Description	Quantity
Hanger Wire	12-ga hanger wire	4
Splice Plate	4" edge trim splice plates	8
Options	6" edge trim splice plates	8
	8" edge trim splice plates	12

- (1) Package weight figures presented are averages and may vary slightly
- (2) Exterior dimensions rounded to the nearest inch.

Decorative Clouds

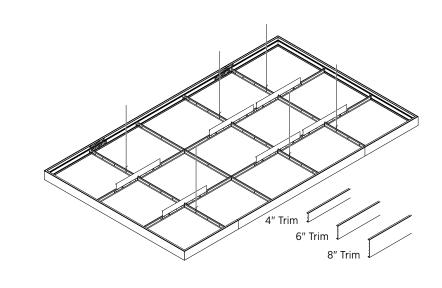
6' x 10' Layout Squared Corners 4" 6" or 8" trim

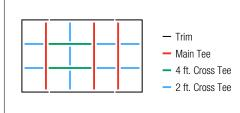


System Kits

Layout	Corner	Edge Trim	Model Name	Commodity Code	Weight1	Dimensions ²
6' x 10'	Squared	4"	CPKT4610SDX	279196	131 lbs.	121" x 36" x 8"
		6"	CPKT6610SDX	279216	137 lbs.	121" x 36" x 8"
		8"	CPKT8610SDX	279349	151 lbs.	121" x 36" x 8"

Assembly





Components	Description	Quantity
Main Tee	DX*/DXL™ 15/16" x 1.64" heavy duty main tees	3
4' Cross Tee	DX [®] /DXL [™] 15/16" x 1.50" x 4' cross tees	2
2' Cross Tee	DX°/DXL™ 15/16" x 1.50" x 2' cross tees	9
Tee Brace	24" tee braces	6
Squared Corner Edge Trim	4", 6", or 8" squared corner edge trim	2
Straight Edge Trim	4", 6", or 8" straight edge trim	2
Attachment Clip	attachment clips	12

Components	Description	Quantity
Hanger Wire	12-ga hanger wire	6
Splice Plate	4" edge trim splice plates	8
Options	6" edge trim splice plates	8
	8" edge trim splice plates	12

- (1) Package weight figures presented are averages and may vary slightly
- (2) Exterior dimensions rounded to the nearest inch.

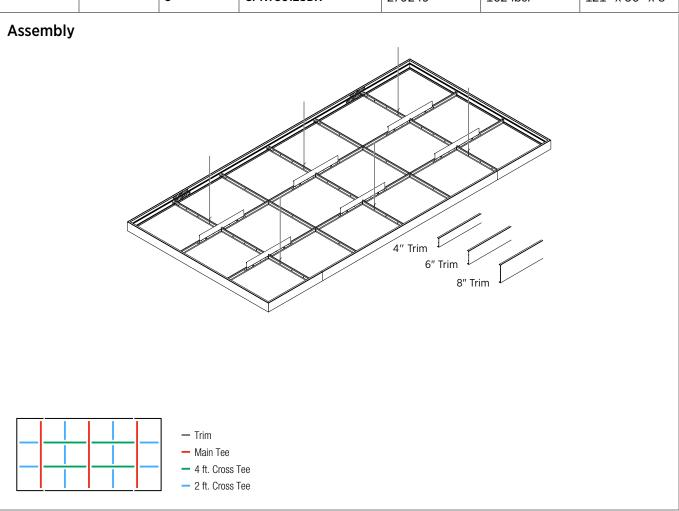
Decorative Clouds

6' x 12' Layout Squared Corners 4" 6" or 8" trim



System Kits

Layout	Corner	Edge Trim	Model Name	Commodity Code	Weight1	Dimensions ²
6' x 12'	Squared	4"	CPKT4612SDX	279197	140 lbs.	121" x 36" x 8"
		6"	CPKT6612SDX	279226	146 lbs.	121" x 36" x 8"
		8"	CPKT8612SDX	279249	162 lbs.	121" x 36" x 8"



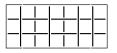
Components	Description	Quantity
Main Tee	DX*/DXL™ 15/16" x 1.64" heavy duty main tees	3
4' Cross Tee	DX*/DXL™ 15/16" x 1.50" x 4' cross tees	4
2' Cross Tee	DX*/DXL [™] 15/16" x 1.50" x 2' cross tees	10
Tee Brace	24" tee braces	6
Squared Corner Edge Trim	4", 6", or 8" squared corner edge trim	2
Straight Edge Trim	4", 6", or 8" straight edge trim	2
Attachment Clip	attachment clips	14

Components	Description	Quantity
Hanger Wire	12-ga hanger wire	6
Splice Plate	4" edge trim splice plates	8
Options	6" edge trim splice plates	8
	8" edge trim splice plates	12

- (1) Package weight figures presented are averages and may vary slightly
- (2) Exterior dimensions rounded to the nearest inch.

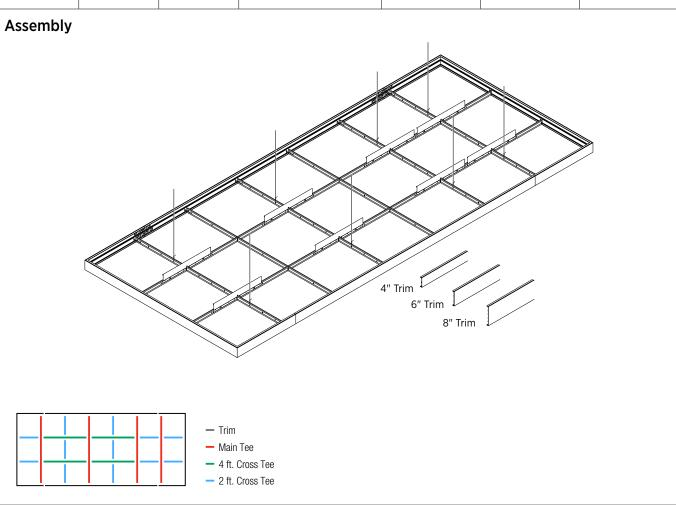
Decorative Clouds

6' x 14' Layout Squared Corners 4" 6" or 8" trim



System Kits

Layout	Corner	Edge Trim	Model Name	Commodity Code	Weight1	Dimensions ²
6' x 14'	Squared	4"	CPKT4614SDX	279198	147 lbs.	121" x 36" x 8"
		6"	CPKT6614SDX	279227	154 lbs.	121" x 36" x 8"
		8"	CPKT8614SDX	279253	171 lbs.	121" x 36" x 8"



Components	Description	Quantity
Main Tee	DX*/DXL™ 15/16" x 1.64" heavy duty main tees	4
4' Cross Tee	DX°/DXL™ 15/16" x 1.50" x 4' cross tees	4
2' Cross Tee	DX°/DXL™ 15/16″ x 1.50″ x 2′ cross tees	12
Tee Brace	24" tee braces	8
Squared Corner Edge Trim	4", 6", or 8" squared corner edge trim	2
Straight Edge Trim	4", 6", or 8" straight edge trim	2
Attachment Clip	attachment clips	16

Components	Description	Quantity
Hanger Wire	12-ga hanger wire	8
Splice Plate Op-	4" edge trim splice plates	8
tions	6" edge trim splice plates	8
	8" edge trim splice plates	12

- (1) Package weight figures presented are averages and may vary slightly
- (2) Exterior dimensions rounded to the nearest inch.

Decorative Clouds

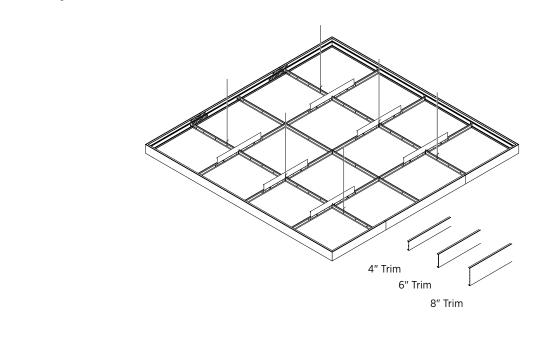
8' x 8' Layout Squared Corners 4" 6" or 8" trim

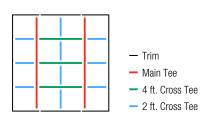


System Kits

Layout	Corner	Edge Trim	Model Name	Commodity Code	Weight1	Dimensions ²
8' x 8'	Squared	4"	CPKT488SDX	279199	134 lbs.	121" x 36" x 8"
		6"	CPKT688SDX	279228	140 lbs.	121" x 36" x 8"
		8"	CPKT888SDX	279254	154 lbs.	121" x 36" x 8"

Assembly





Components	Description	Quantity
Main Tee	DX*/DXL™ 15/16" x 1.64" heavy duty main tees	2
4' Cross Tee	DX [®] /DXL [™] 15/16" x 1.50" x 4' cross tees	3
2' Cross Tee	DX [®] /DXL [™] 15/16" x 1.50" x 2' cross tees	10
Tee Brace	24" tee braces	6
Squared Corner Edge Trim	4", 6", or 8" squared corner edge trim	2
Straight Edge Trim	4", 6", or 8" straight edge trim	2
Attachment Clip	attachment clips	12

Components	Description	Quantity
Hanger Wire	12-ga hanger wire	6
Splice Plate Op-	4" edge trim splice plates	8
tions	6" edge trim splice plates	8
	8" edge trim splice plates	12

- (1) Package weight figures presented are averages and may vary slightly
- (2) Exterior dimensions rounded to the nearest inch.

Decorative Clouds

8' x 10' Layout Squared Corners 4" 6" or 8" trim



System Kits

Layout	Corner	Edge Trim	Model Name	Commodity Code	Weight1	Dimensions ²
8' x 10'	Squared	4"	CPKT4810SDX	279200	144 lbs.	121" x 36" x 8"
		6"	CPKT6810SDX	279232	15 lbs.	121" x 36" x 8"
		8"	CPKT8810SDX	279255	166 lbs.	121" x 36" x 8"

Assembly - Trim - Main Tee - 4 ft. Cross Tee - 2 ft. Cross Tee

Components	Description	Quantity
Main Tee	DX*/DXL™ 15/16" x 1.64" heavy duty main tees	3
4' Cross Tee	DX [®] /DXL [™] 15/16" x 1.50" x 4' cross tees	3
2' Cross Tee	DX [®] /DXL [™] 15/16" x 1.50" x 2' cross tees	13
Tee Brace	24" tee braces	8
Squared Corner Edge Trim	4", 6", or 8" squared corner edge trim	2
Straight Edge Trim	4", 6", or 8" straight edge trim	2
Attachment Clip	attachment clips	14

Components	Description	Quantity
Hanger Wire	12-ga hanger wire	9
Splice Plate Options	4" edge trim splice plates	8
	6" edge trim splice plates	8
	8" edge trim splice plates	12

- (1) Package weight figures presented are averages and may vary slightly
- (2) Exterior dimensions rounded to the nearest inch.

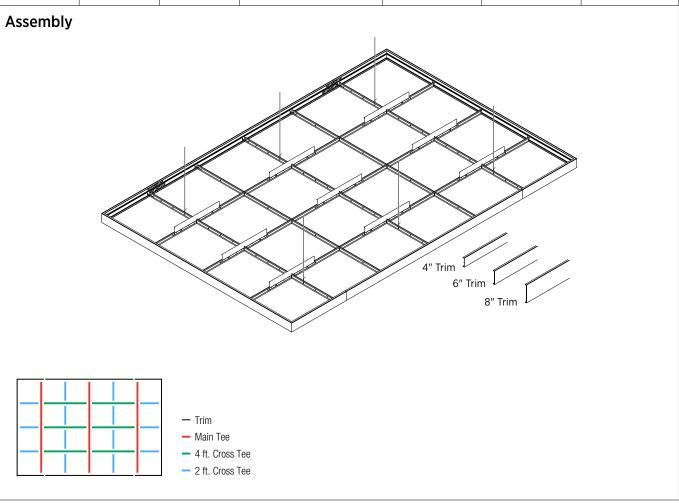
Decorative Clouds

8' x 12' Layout Squared Corners 4" 6" or 8" trim



System Kits

Layout	Corner	Edge Trim	Model Name	Commodity Code	Weight1	Dimensions ²
8' x 12'	Squared	4"	CPKT4812SDX	279201	156 lbs.	121" x 36" x 8"
		6"	CPKT6812SDX	279233	163 lbs.	121" x 36" x 8"
		8"	CPKT812SDX	279256	180 lbs.	121" x 36" x 8"




Components	Description	Quantity
Main Tee	DX*/DXL™ 15/16" x 1.64" heavy duty main tees	3
4' Cross Tee	4' Cross Tee DX*/DXL [™] 15/16" x 1.50" x 4' cross tees	
2' Cross Tee	DX°/DXL™ 15/16″ x 1.50″ x 2′ cross tees	14
Tee Brace	24" tee braces	9
Squared Corner Edge Trim		
Straight Edge Trim	4", 6", or 8" straight edge trim	2
Attachment Clip	attachment clips	16

Components	Description	Quantity
Hanger Wire	12-ga hanger wire	6
Splice Plate	4" edge trim splice plates	8
Options 6" edge trim splice plates		8
	8" edge trim splice plates	12

- (1) Package weight figures presented are averages and may vary slightly
- (2) Exterior dimensions rounded to the nearest inch.

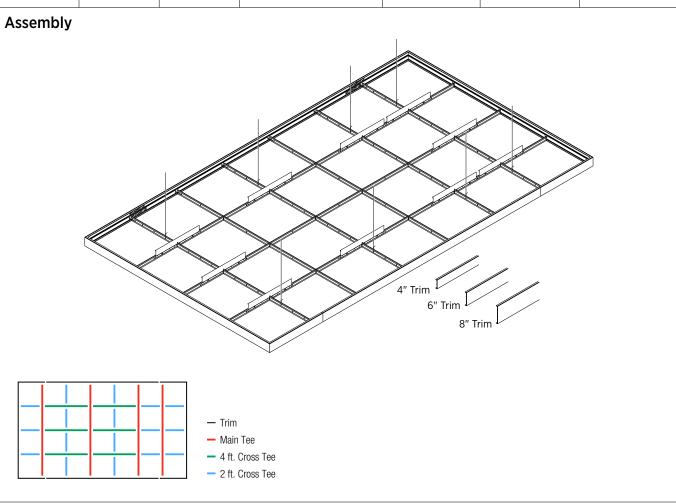
Decorative Clouds

8' x 14' Layout Squared Corners 4" 6" or 8" trim



System Kits

Layout	Corner	Edge Trim	Model Name	Commodity Code	Weight1	Dimensions ²
8' x 14'	Squared	4"	CPKT4814SDX	279202	165 lbs.	121" x 36" x 8"
		6"	CPKT6814SDX	279234	172 lbs.	121" x 36" x 8"
		8"	CPKT8814SDX	279257	192 lbs.	121" x 36" x 8"



	Components	Description	Quantity
Main Tee		DX*/DXL™ 15/16" x 1.64" heavy duty main tees	4
	4' Cross Tee	DX°/DXL™ 15/16" x 1.50" x 4' cross tees	6
	2' Cross Tee	DX°/DXL™ 15/16" x 1.50" x 2' cross tees	17
	Tee Brace	24" tee braces	10
	Squared Corner Edge Trim	4", 6", or 8" squared corner edge trim	2
	Straight Edge Trim	4", 6", or 8" straight edge trim	2
	Attachment Clip	attachment clips	18

Components	Description	Quantity
Hanger Wire	12-ga hanger wire	8
Splice Plate Op-	4" edge trim splice plates	8
tions	6" edge trim splice plates	8
	8" edge trim splice plates	12

- (1) Package weight figures presented are averages and may vary slightly
- (2) Exterior dimensions rounded to the nearest inch.

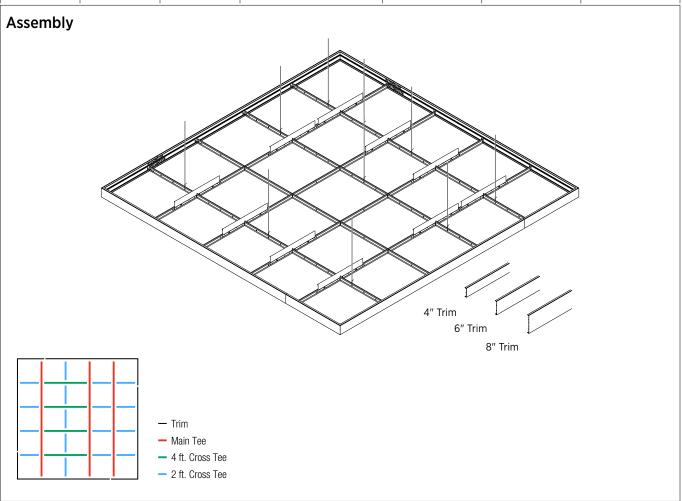
Decorative Clouds

10' x 10' Layout Squared Corners 4" 6" or 8" trim



System Kits

Layout	Corner	Edge Trim	Model Name	Commodity Code	Weight1	Dimensions ²
10' x 10'	Squared	4"	CPKT41010SDX	279203	159 lbs.	121" x 36" x 8"
		6"	CPKT61010SDX	279235	166 lbs.	121" x 36" x 8"
		8"	CPKT81010SDX	279258	183 lbs.	121" x 36" x 8"



Components	Description	Quantity
Main Tee	DX*/DXL™ 15/16" x 1.64" heavy duty main tees	3
4' Cross Tee	4' Cross Tee DX*/DXL™ 15/16" x 1.50" x 4' cross tees	
2' Cross Tee DX*/DXL™ 15/16" x 1.50" x 2' cross tees		17
Tee Brace	24" tee braces	10
Squared Corner Edge Trim	4", 6", or 8" squared corner edge trim	4
Attachment Clip	attachment clips	16
Hanger Wire	12-ga hanger wire	9

Components	Description	Quantity
Splice Plate	4" edge trim splice plates	8
Options	6" edge trim splice plates	8
	8" edge trim splice plates	12

- (1) Package weight figures presented are averages and may vary slightly
- (2) Exterior dimensions rounded to the nearest inch.

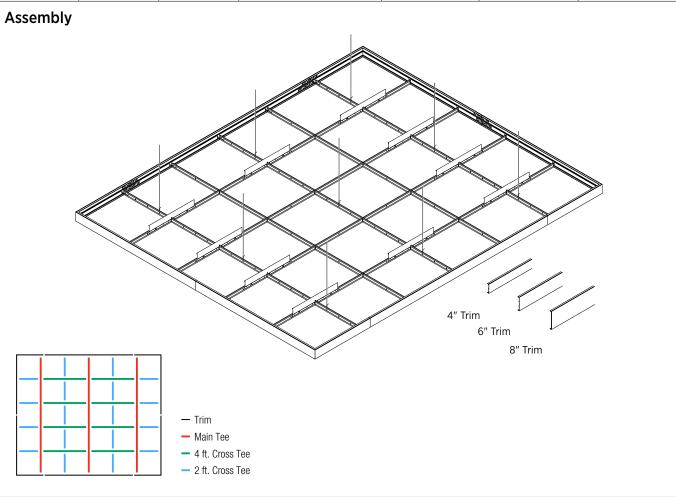
Decorative Clouds

10' x 12' Layout Squared Corners 4" 6" or 8" trim



System Kits

Layout	Corner	Edge Trim	Model Name	Commodity Code	Weight1	Dimensions ²
10' x 12'	Squared	4"	CPKT41012SDX	279204	172 lbs.	121" x 36" x 8"
		6"	CPKT61012SDX	279236	179 lbs.	121" x 36" x 8"
		8"	CPKT81012SDX	279262	199 lbs.	121" x 36" x 8"



Components	Description	Quantity
Main Tee	DX*/DXL™ 15/16" x 1.64" heavy duty main tees	3
4' Cross Tee	DX [®] /DXL [™] 15/16" x 1.50" x 4' cross tees	8
2' Cross Tee	DX [®] /DXL [™] 15/16" x 1.50" x 2' cross tees	18
Tee Brace	24" tee braces	10
Squared Corner Edge Trim	4", 6", or 8" squared corner edge trim	4
Straight Edge Trim	4", 6", or 8" straight edge trim	2
Attachment Clip	attachment clips	18

Components	Description	Quantity
Hanger Wire	12-ga hanger wire	9
Splice Plate	4" edge trim splice plates	12
Options	6" edge trim splice plates	12
	8" edge trim splice plates	18

- (1) Package weight figures presented are averages and may vary slightly
- (2) Exterior dimensions rounded to the nearest inch.

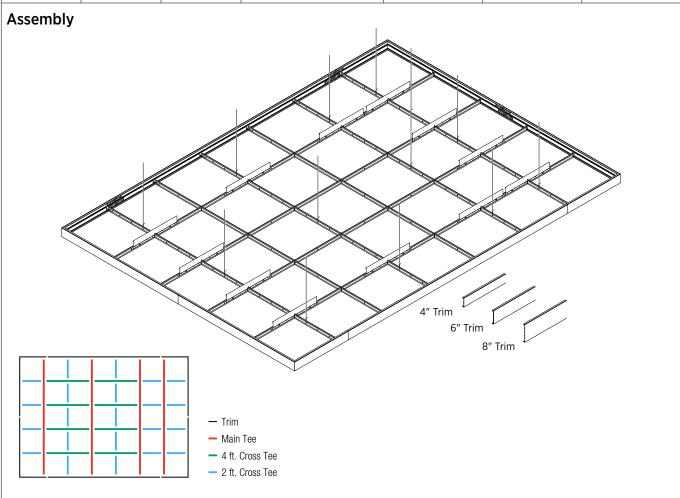
Decorative Clouds

10' x 14' Layout **Squared Corners** 4" 6" or 8" trim



System Kits

Layout	Corner	Edge Trim	Model Name	Commodity Code	Weight1	Dimensions ²
10' x 14'	Squared	4"	CPKT41014SDX	279205	185 lbs.	121" x 36" x 8"
		6"	CPKT61014SDX	279237	193 lbs.	121" x 36" x 8"
		8"	CPKT81014SDX	279263	215 lbs.	121" x 36" x 8"




Components	Description		
Main Tee	DX*/DXL™ 15/16" x 1.64" heavy duty main tees	4	
4' Cross Tee	4' Cross Tee DX*/DXL™ 15/16" x 1.50" x 4' cross tees		
2' Cross Tee	DX°/DXL™ 15/16″ x 1.50″ x 2′ cross tees	22	
Tee Brace	24" tee braces	12	
Squared Corner Edge Trim	4", 6", or 8" squared corner edge trim	4	
Straight Edge Trim	4", 6", or 8" straight edge trim	2	
Attachment Clip	attachment clips	20	

Components	Description	Quantity
Hanger Wire	langer Wire 12-ga hanger wire	
Splice Plate	4" edge trim splice plates	12
Options 6" edge trim splice plates		12
	8" edge trim splice plates	18

- (1) Package weight figures presented are averages and may vary slightly
- (2) Exterior dimensions rounded to the nearest inch.

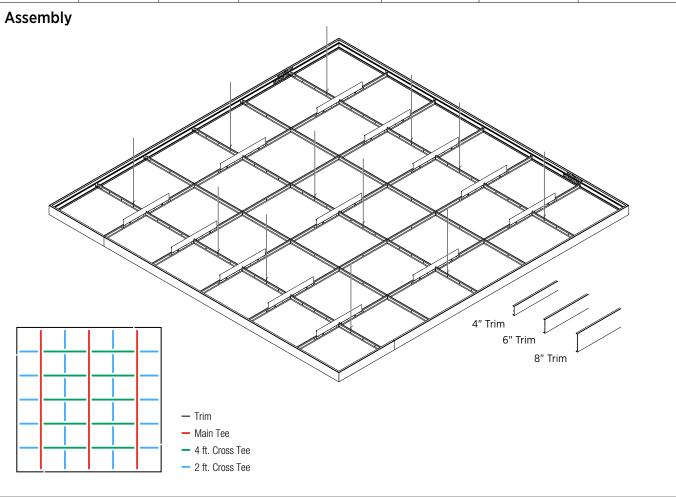
Decorative Clouds

12' x 12' Layout Squared Corners 4" 6" or 8" trim



System Kits

Layout	Corner	Edge Trim	Model Name	Commodity Code	Weight1	Dimensions ²
12' x 12'	Squared	4"	CPKT41212SDX	279211	182 lbs.	121" x 36" x 8"
		6"	CPKT61212SDX	279238	191 lbs.	121" x 36" x 8"
		8"	CPKT81212SDX	279264	213 lbs.	121" x 36" x 8"



	Components	Description	Quantity
Main Tee		DX*/DXL™ 15/16" x 1.64" heavy duty main tees	3
	4' Cross Tee	DX*/DXL™ 15/16" x 1.50" x 4' cross tees	10
	2' Cross Tee	DX*/DXL [™] 15/16" x 1.50" x 2' cross tees	22
	Tee Brace	24" tee braces	13
	Squared Corner Edge Trim	4", 6", or 8" squared corner edge trim	4
Attachment Clip		attachment clips	20
	Hanger Wire	12-ga hanger wire	12

Components	Description	Quantity
Splice Plate	4" edge trim splice plates	8
Options	6″ edge trim splice plates	8
	8″ edge trim splice plates	12

- (1) Package weight figures presented are averages and may vary slightly
- (2) Exterior dimensions rounded to the nearest inch.

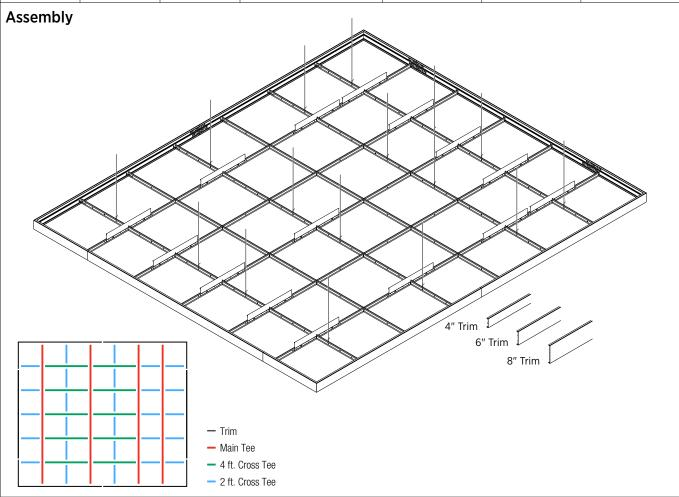
Decorative Clouds

12' x 14' Layout **Squared Corners** 4" 6" or 8" trim



System Kits

Layout	Corner	Edge Trim	Model Name	Commodity Code	Weight1	Dimensions ²
12' x 14'	Squared	4"	CPKT41214SDX	279212	203 lbs.	121" x 36" x 8"
		6"	CPKT61214SDX	279239	212 lbs.	121" x 36" x 8"
		8"	CPKT81214SDX	279265	235 lbs.	121" x 36" x 8"



Components	Description	Quantity		
Main Tee	DX*/DXL™ 15/16" x 1.64" heavy duty main tees	4		
4' Cross Tee	4' Cross Tee DX*/DXL™ 15/16" x 1.50" x 4' cross tees			
2' Cross Tee	DX [®] /DXL [™] 15/16" x 1.50" x 2' cross tees	27		
Tee Brace	24" tee braces	15		
Squared Corner Edge Trim	4", 6", or 8" squared corner edge trim	4		
Straight Edge Trim	4", 6", or 8" straight edge trim	2		
Attachment Clip	attachment clips	26		

Components	Description	Quantity
Hanger Wire	re 12-ga hanger wire 1	
Splice Plate	4" edge trim splice plates	12
Options	6" edge trim splice plates	12
	8" edge trim splice plates	18

- (1) Package weight figures presented are averages and may vary slightly
- (2) Exterior dimensions rounded to the nearest inch.

Decorative Clouds

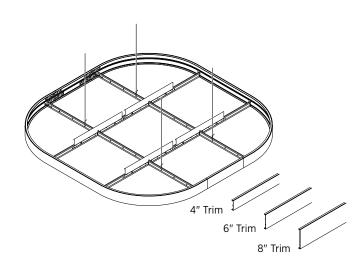
6' x 6' Layout Rounded Corners 4" 6" or 8" trim

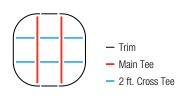


System Kits

Layout	Corner	Edge Trim	Model Name	Commodity Code	Weight1	Dimensions ²
6' x 6'	Rounded	4"	CPKT466RDX	279266	114 lbs.	121" x 36" x 8"
		6"	CPKT666RDX	279280	117 lbs.	121" x 36" x 8"
		8"	CPKT866RDX	279303	127 lbs.	121" x 36" x 8"

Assembly





	Components	Description	Quantity
	Main Tee	DX*/DXL™ 15/16" x 1.64" heavy duty main tees	2
	2' Cross Tee	DX°/DXL™ 15/16" x 1.50" x 2' cross tees	6
	Tee Brace	24" tee braces	4
	Rounded Corner Edge Trim	4", 6", or 8" rounded corner edge trim	2
	Straight Edge Trim	4", 6", or 8" straight edge trim	2
Attachment Clip		attachment clips	8
	Hanger Wire	12-ga hanger wire	4

Components	Description	Quantity
Splice Plate Options	4" edge trim splice plates	8
Options	6" edge trim splice plates	8
	8" edge trim splice plates	12

- (1) Package weight figures presented are averages and may vary slightly
- (2) Exterior dimensions rounded to the nearest inch.

Decorative Clouds

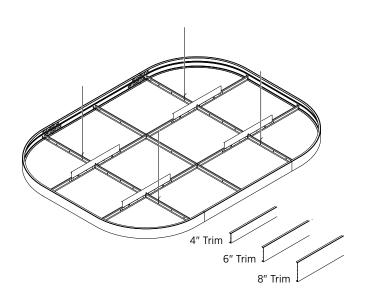
6' x 8' Layout **Rounded Corners** 4" 6" or 8" trim

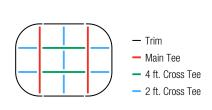


System Kits

Layout	Corner	Edge Trim	Model Name	Commodity Code	Weight1	Dimensions ²
6' x 8'	Rounded	4"	CPKT468RDX	279267	121 lbs.	121" x 36" x 8"
		6"	CPKT668RDX	279281	126 lbs.	121" x 36" x 8"
		8"	CPKT868RDX	279304	137 lbs.	137" x 36" x 8"

Assembly





Components	Description	Quantity
Main Tee	DX*/DXL™ 15/16" x 1.64" heavy duty main tees	2
4' Cross Tee	DX°/DXL™ 15/16" x 1.50" x 4' cross tees	2
2' Cross Tee	DX°/DXL™ 15/16" x 1.50" x 2' cross tees	7
Tee Brace	24" tee braces	4
Rounded Corner Edge Trim	4", 6", or 8" rounded corner edge trim	2
Straight Edge Trim	Straight Edge Trim 4", 6", or 8" straight edge trim	
Attachment Clip	attachment clips	10

Components	Description	Quantity
Hanger Wire	12-ga hanger wire	4
Splice Plate Op-	4" edge trim splice plates	8
tions	6" edge trim splice plates	
	8" edge trim splice plates	12

- (1) Package weight figures presented are averages and may vary slightly
- (2) Exterior dimensions rounded to the nearest inch.

Decorative Clouds

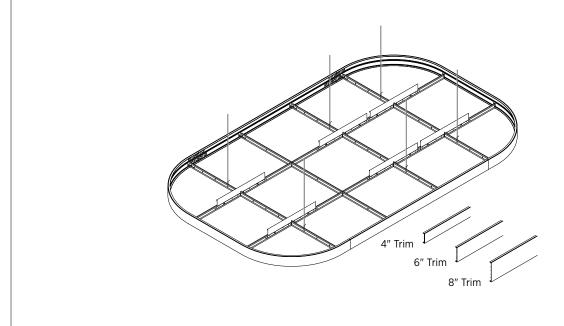
6' x 10' Layout Rounded Corners 4" 6" or 8" trim

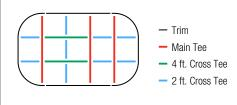


System Kits

Layout	Corner	Edge Trim	Model Name	Commodity Code	Weight1	Dimensions ²
6' x 10'	Rounded	4"	CPKT4610RDX	279268	129 lbs.	121" x 36" x 8"
		6"	CPKT6610RDX	279282	133 lbs.	121" x 36" x 8"
		8"	CPKT8610RDX	279309	146 lbs.	121" x 36" x 8"

Assembly





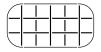
Components		Description	Quantity
	Main Tee	DX*/DXL™ 15/16" x 1.64" heavy duty main tees	3
	4' Cross Tee	DX [®] /DXL [™] 15/16" x 1.50" x 4' cross tees	2
	2' Cross Tee	DX°/DXL™ 15/16" x 1.50" x 2' cross tees	9
	Tee Brace	24" tee braces	6
	Rounded Corner Edge Trim	4", 6", or 8" rounded corner edge trim	2
	Straight Edge Trim	4", 6", or 8" straight edge trim	2
	Attachment Clip	attachment clips	12

Components	Description	Quantity
Hanger Wire	12-ga hanger wire	6
Splice Plate Op-	4" edge trim splice plates	
tions	6" edge trim splice plates	8
	8" edge trim splice plates	12

- (1) Package weight figures presented are averages and may vary slightly
- (2) Exterior dimensions rounded to the nearest inch.

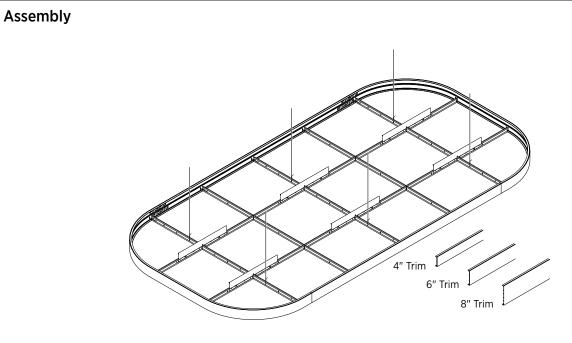
Decorative Clouds

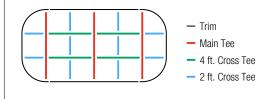
6' x 12' Layout **Rounded Corners** 4" 6" or 8" trim



System Kits

Layout	Corner	Edge Trim	Model Name	Commodity Code	Weight1	Dimensions ²
6' x 12'	Rounded	4"	CPKT4612RDX	279269	138 lbs.	121" x 36" x 8"
		6"	CPKT6612RDX	279283	144 lbs.	121" x 36" x 8"
		8"	CPKT8612RDX	279310	158 lbs.	121" x 36" x 8"





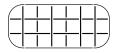
Components	Description	Quantity
Main Tee	DX*/DXL™ 15/16" x 1.64" heavy duty main tees	3
4' Cross Tee	DX [®] /DXL [™] 15/16" x 1.50" x 4' cross tees	4
2' Cross Tee DX*/DXL [™] 15/16" x 1.50" x 2' cross		10
Tee Brace	24" tee braces	6
Rounded Corner Edge Trim	4", 6", or 8" rounded corner edge trim	2
Straight Edge Trim	Straight Edge Trim 4", 6", or 8" straight edge trim	
Attachment Clip	attachment clips	14

Components	Description	
Hanger Wire	12-ga hanger wire	6
Splice Plate	4" edge trim splice plates	8
Options	6" edge trim splice plates	
	8" edge trim splice plates	12

- (1) Package weight figures presented are averages and may vary slightly
- (2) Exterior dimensions rounded to the nearest inch.

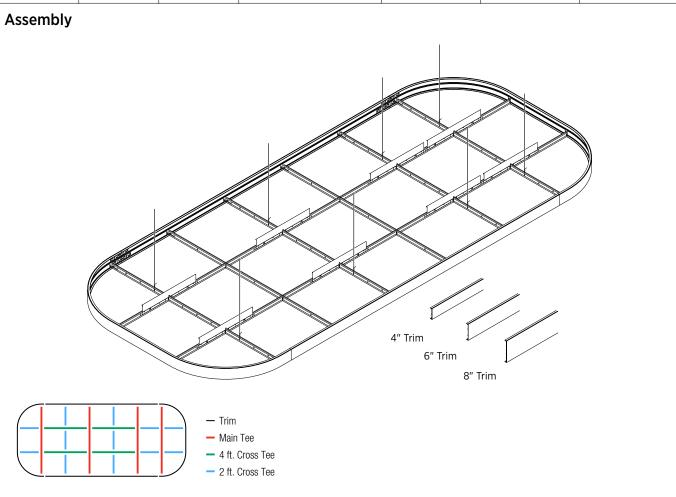
Decorative Clouds

6' x 14' Layout Rounded Corners 4" 6" or 8" trim



System Kits

Layout	Corner	Edge Trim	Model Name	Commodity Code	Weight1	Dimensions ²
6' x 14'	Rounded	4"	CPKT4614RDX	279270	146 lbs.	121" x 36" x 8"
		6"	CPKT6614RDX	279284	152 lbs.	121" x 36" x 8"
		8"	CPKT8614RDX	279311	168 lbs.	121" x 36" x 8"



Components	Description	Quantity
Main Tee	DX*/DXL™ 15/16" x 1.64" heavy duty main tees	4
4' Cross Tee	DX°/DXL [™] 15/16" x 1.50" x 4' cross tees	4
2' Cross Tee	DX°/DXL™ 15/16" x 1.50" x 2' cross tees	12
Tee Brace	24" tee braces	8
Rounded Corner Edge Trim	4", 6", or 8" rounded corner edge trim	2
Straight Edge Trim	4", 6", or 8" straight edge trim	2
Attachment Clip	attachment clips	16

Components	Description	Quantity
Hanger Wire	12-ga hanger wire	8
Splice Plate Options	4" edge trim splice plates	8
	6" edge trim splice plates	8
	8" edge trim splice plates	12

- (1) Package weight figures presented are averages and may vary slightly
- (2) Exterior dimensions rounded to the nearest inch.

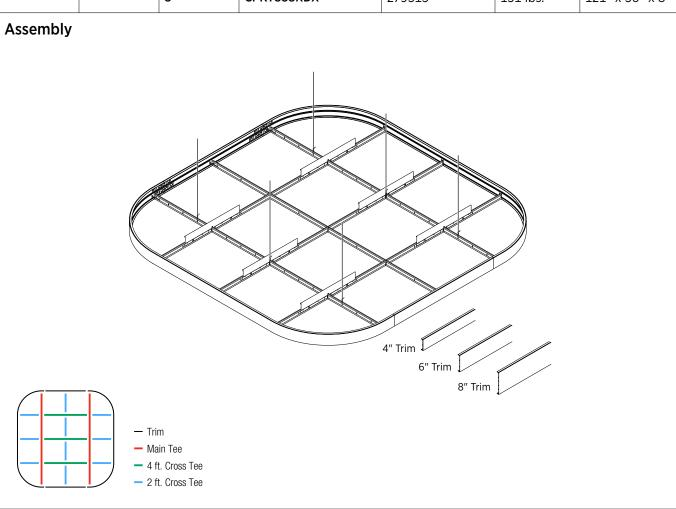
Decorative Clouds

8' x 8' Layout **Rounded Corners** 4" 6" or 8" trim



System Kits

Layout	Corner	Edge Trim	Model Name	Commodity Code	Weight1	Dimensions ²
8' x 8'	Rounded	4"	CPKT488RDX	279271	133 lbs.	121" x 36" x 8"
		6"	CPKT688RDX	279285	137 lbs.	121" x 36" x 8"
		8"	CPKT888RDX	279313	151 lbs.	121" x 36" x 8"



Components	Description	Quantity
Main Tee	DX*/DXL™ 15/16" x 1.64" heavy duty main tees	2
4' Cross Tee	DX [®] /DXL [™] 15/16" x 1.50" x 4' cross tees	3
2' Cross Tee	DX°/DXL™ 15/16" x 1.50" x 2' cross tees	10
Tee Brace	24" tee braces	6
Rounded Corner Edge Trim	4", 6", or 8" rounded corner edge trim	2
Straight Edge Trim	4", 6", or 8" straight edge trim	2
Attachment Clip	attachment clips	12

Components	Description	Quantity
Hanger Wire	12-ga hanger wire	6
Splice Plate	4" edge trim splice plates	8
Options	6" edge trim splice plates	8
	8" edge trim splice plates	12

- (1) Package weight figures presented are averages and may vary slightly
- (2) Exterior dimensions rounded to the nearest inch.

Decorative Clouds

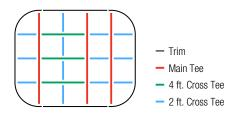
8' x 10' Layout Rounded Corners 4" 6" or 8" trim



System Kits

Layout	Corner	Edge Trim	Model Name	Commodity Code	Weight1	Dimensions ²
8' x 10'	Rounded	4"	CPKT4810RDX	279272	142 lbs.	121" x 36" x 8"
		6"	CPKT6810RDX	279286	148 lbs.	121" x 36" x 8"
		8"	CPKT8810RDX	279317	163 lbs.	121" x 36" x 8"

Assembly 4" Trim 8" Trim



Components	onents Description		
Main Tee	DX*/DXL™ 15/16" x 1.64" heavy duty main tees	3	
4' Cross Tee	DX°/DXL™ 15/16" x 1.50" x 4' cross tees	3	
2' Cross Tee	DX°/DXL™ 15/16" x 1.50" x 2' cross tees	13	
Tee Brace	24" tee braces	8	
Rounded Corner Edge Trim	4", 6", or 8" rounded corner edge trim	2	
Straight Edge Trim	4", 6", or 8" straight edge trim	2	
Attachment Clip	attachment clips	14	

Components	Description	Quantity
Hanger Wire	12-ga hanger wire	9
Splice Plate Op-	4" edge trim splice plates	
tions	6" edge trim splice plates	8
	8" edge trim splice plates	12

- (1) Package weight figures presented are averages and may vary slightly
- (2) Exterior dimensions rounded to the nearest inch.

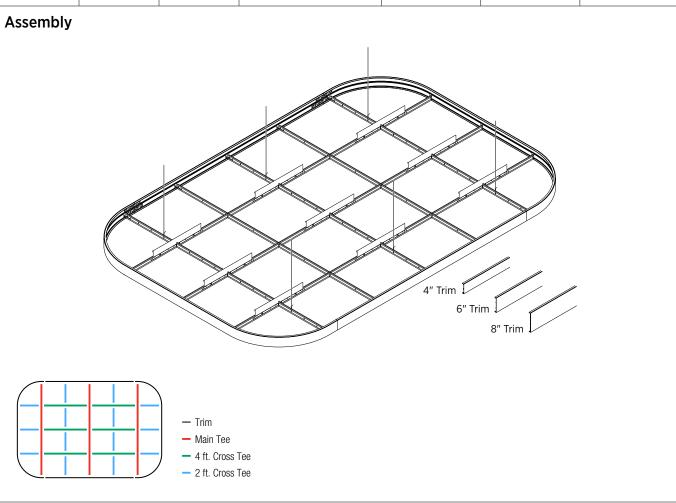
Decorative Clouds

8' x 12' Layout **Rounded Corners** 4" 6" or 8" trim



System Kits

Layout	Corner	Edge Trim	Model Name	Commodity Code	Weight1	Dimensions ²
8' x 12'	Rounded	4"	CPKT4812RDX	279273	154 lbs.	121" x 36" x 8"
		6"	CPKT6812RDX	279287	160 lbs.	121" x 36" x 8"
		8"	CPKT812RDX	279318	177 lbs.	121" x 36" x 8"




Components	Description	Quantity
Main Tee	DX*/DXL™ 15/16" x 1.64" heavy duty main tees	3
4' Cross Tee	DX [®] /DXL [™] 15/16" x 1.50" x 4' cross tees	6
2' Cross Tee	DX [®] /DXL [™] 15/16" x 1.50" x 2' cross tees	14
Tee Brace	24" tee braces	9
Rounded Corner Edge Trim	4", 6", or 8" rounded corner edge trim	2
Straight Edge Trim	4", 6", or 8" straight edge trim	2
Attachment Clip	attachment clips	16

Components	Description	Quantity
Hanger Wire	12-ga hanger wire	6
Splice Plate Op-	4" edge trim splice plates	8
tions	6" edge trim splice plates	8
	8" edge trim splice plates	12

- (1) Package weight figures presented are averages and may vary slightly
- (2) Exterior dimensions rounded to the nearest inch.

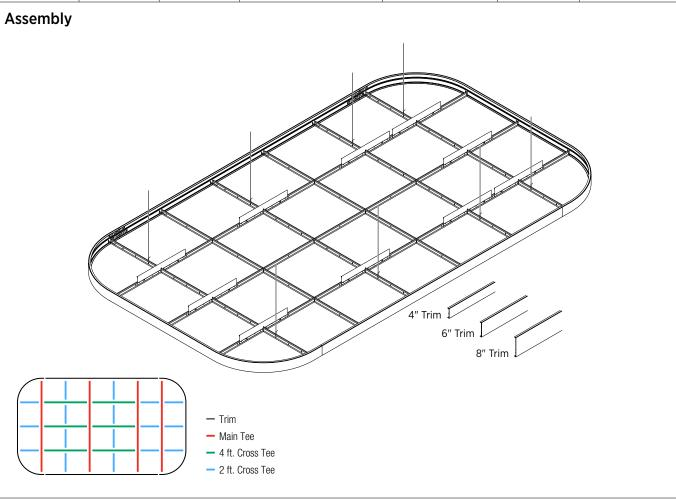
Decorative Clouds

8' x 14' Layout Rounded Corners 4" 6" or 8" trim



System Kits

Layout	Corner	Edge Trim	Model Name	Commodity Code	Weight1	Dimensions ²
8' x 14'	Rounded	4"	CPKT4814RDX	279274	163 lbs.	121" x 36" x 8"
		6"	CPKT6814RDX	279288	170 lbs.	121" x 36" x 8"
		8"	CPKT8814RDX	279319	188 lbs.	121" x 36" x 8"



	Components	omponents Description		
Main Tee		DX*/DXL™ 15/16" x 1.64" heavy duty main tees	4	
	4' Cross Tee	DX°/DXL [™] 15/16" x 1.50" x 4' cross tees	6	
	2' Cross Tee	DX°/DXL™ 15/16" x 1.50" x 2' cross tees	17	
	Tee Brace	24" tee braces	10	
	Rounded Corner Edge Trim	4", 6", or 8" rounded corner edge trim	2	
	Straight Edge Trim	4", 6", or 8" straight edge trim	2	
	Attachment Clip	attachment clips	18	

Components	Description	Quantity
Hanger Wire	12-ga hanger wire	8
Splice Plate	. dage time place	
Options	6" edge trim splice plates	8
	8" edge trim splice plates	12

- (1) Package weight figures presented are averages and may vary slightly
- (2) Exterior dimensions rounded to the nearest inch.

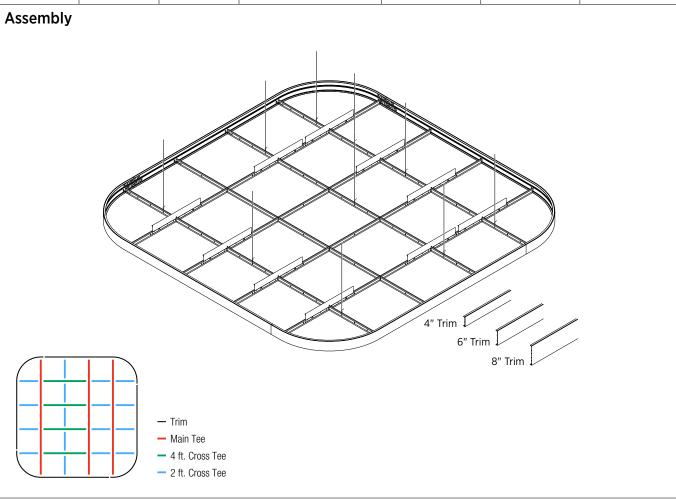
Decorative Clouds

10' x 10' Layout **Rounded Corners** 4" 6" or 8" trim



System Kits

Layout	Corner	Edge Trim	Model Name	Commodity Code	Weight1	Dimensions ²
10' x 10'	Rounded	4"	CPKT41010RDX	279275	156 lbs.	121" x 36" x 8"
		6"	CPKT61010RDX	279289	162 lbs.	121" x 36" x 8"
		8"	CPKT81010RDX	279322	178 lbs.	121" x 36" x 8"



	Components	Description	Quantity
Main Tee		DX*/DXL™ 15/16" x 1.64" heavy duty main tees	3
	4' Cross Tee	DX*/DXL [™] 15/16" x 1.50" x 4' cross tees	4
	2' Cross Tee	DX*/DXL [™] 15/16" x 1.50" x 2' cross tees	17
	Tee Brace	24" tee braces	10
	Rounded Corner Edge Trim	4", 6", or 8" rounded corner edge trim	4
	Attachment Clip	attachment clips	16
	Hanger Wire	12-ga hanger wire	9

Components	Description	Quantity
Splice Plate	4" edge trim splice plates	8
Options	6" edge trim splice plates	8
	8" edge trim splice plates	12

- (1) Package weight figures presented are averages and may vary slightly
- (2) Exterior dimensions rounded to the nearest inch.

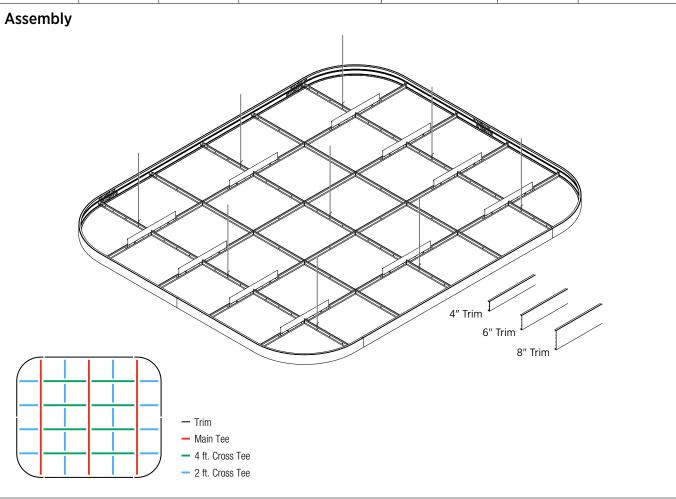
Decorative Clouds

10' x 12' Layout Rounded Corners 4" 6" or 8" trim



System Kits

Layout	Corner	Edge Trim	Model Name	Commodity Code	Weight1	Dimensions ²
10' x 12'	Rounded	4"	CPKT41012RDX	279276	170 lbs.	121" x 36" x 8"
		6"	CPKT61012RDX	279291	177 lbs.	121" x 36" x 8"
		8"	CPKT81012RDX	279323	195 lbs.	121" x 36" x 8"



	Components	Description	Quantity
Main Tee		DX*/DXL™ 15/16" x 1.64" heavy duty main tees	3
	4' Cross Tee	DX°/DXL [™] 15/16" x 1.50" x 4' cross tees	8
	2' Cross Tee	DX°/DXL™ 15/16" x 1.50" x 2' cross tees	18
	Tee Brace	24" tee braces	10
	Rounded Corner Edge Trim	4", 6", or 8" rounded corner edge trim	4
	Straight Edge Trim	4", 6", or 8" straight edge trim	2
	Attachment Clip	attachment clips	18

Components	Description	Quantity
Hanger Wire	12-ga hanger wire	9
Splice Plate Op-	4" edge trim splice plates	12
tions	6" edge trim splice plates	12
	8" edge trim splice plates	18

- (1) Package weight figures presented are averages and may vary slightly
- (2) Exterior dimensions rounded to the nearest inch.

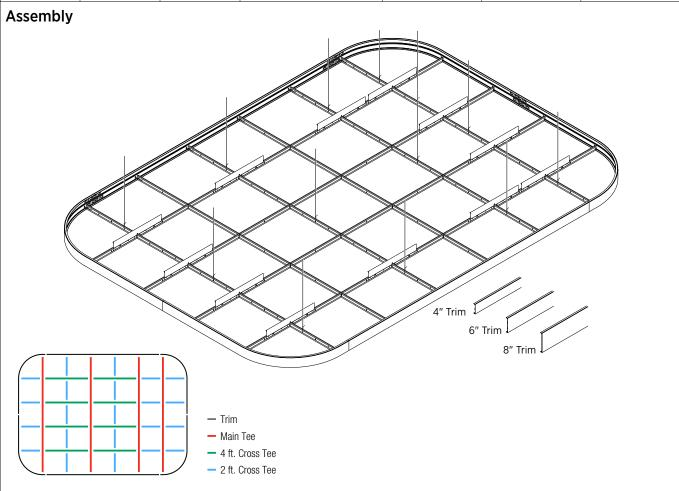
Decorative Clouds

10' x 14' Layout Rounded Corners 4" 6" or 8" trim



System Kits

Layout	Corner	Edge Trim	Model Name	Commodity Code	Weight1	Dimensions ²
10' x 14'	Rounded	4"	CPKT41014RDX	279277	186 lbs.	121" x 36" x 8"
		6"	CPKT61014RDX	279292	191 lbs.	121" x 36" x 8"
		8"	CPKT81014RDX	279326	211 lbs.	121" x 36" x 8"



Components	Description	Quantity
Main Tee	DX*/DXL [™] 15/16" x 1.64" heavy duty main tees	4
4' Cross Tee	DX*/DXL [™] 15/16" x 1.50" x 4' cross tees	8
2' Cross Tee	DX*/DXL [™] 15/16" x 1.50" x 2' cross tees	22
Tee Brace	24" tee braces	12
Rounded Corner Edge Trim	4", 6", or 8" rounded corner edge trim	4
Straight Edge Trim	4", 6", or 8" straight edge trim	2

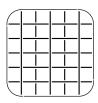
Components	Components Description	
Attachment Clip	chment Clip attachment clips	
Hanger Wire	12-ga hanger wire	12
Splice Plate Op-	4" edge trim splice plates	12
tions	6" edge trim splice plates	12
Panels not included. Ir	ffill pange weight sligh platesceed 4lbs. (1.83	Ĺk <mark>}</mark> 8).

Solid wood panels are not recommended.

- (1) Package weight figures presented are averages and may vary slightly
- (2) Exterior dimensions rounded to the nearest inch.

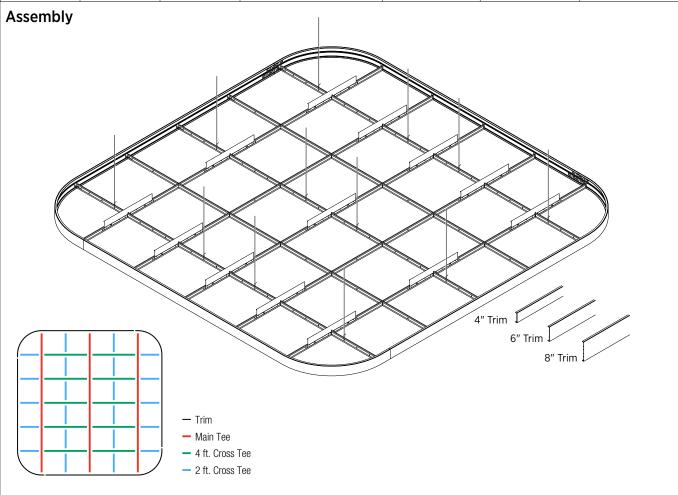
Decorative Clouds

12' x 12' Layout Rounded Corners 4" 6" or 8" trim



System Kits

Layou	ut	Corner	Edge Trim	Model Name	Commodity Code	Weight1	Dimensions ²
12′	x 12′	Rounded	4"	CPKT41212RDX	279278	185 lbs.	121" x 36" x 8"
			6"	CPKT61212RDX	279299	193 lbs.	121" x 36" x 8"
			8"	CPKT81212RDX	279333	212 lbs.	121" x 36" x 8"



Components	Description	Quantity
Main Tee	DX*/DXL™ 15/16" x 1.64" heavy duty main tees	3
4' Cross Tee	DX*/DXL™ 15/16" x 1.50" x 4' cross tees	10
2' Cross Tee	DX*/DXL™ 15/16" x 1.50" x 2' cross tees	22
Tee Brace	24" tee braces	13
Rounded Corner Edge Trim	4", 6", or 8" rounded corner edge trim	4
Attachment Clip	attachment clips	20

Components	Description	Quantity
Hanger Wire	12-ga hanger wire	12
Splice Plate Options	4" edge trim splice plates	8
	6" edge trim splice plates	8
Panels not included. Infi	118% arelgretgim sırdıra ollekesed 41bs. (1.811	(g <u>1)?</u>

Solid wood panels are not recommended.

- (1) Package weight figures presented are averages and may vary slightly
- (2) Exterior dimensions rounded to the nearest inch.

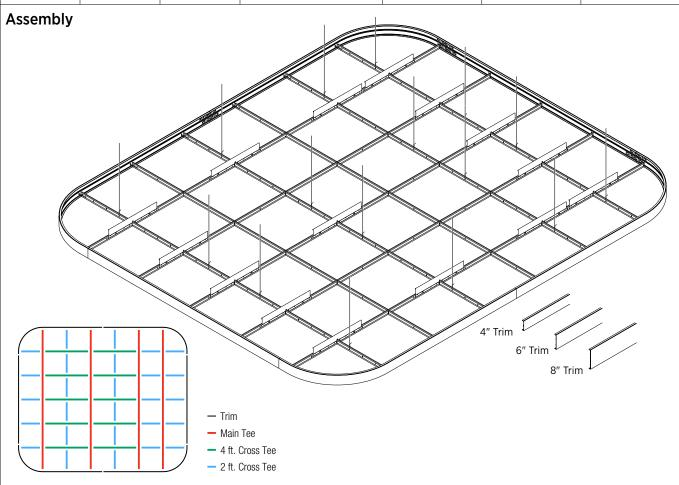
Decorative Clouds

12' x 14' Layout **Rounded Corners** 4" 6" or 8" trim



System Kits

Layout	Corner	Edge Trim	Model Name	Commodity Code	Weight1	Dimensions ²
12' x 14'	Rounded	4"	CPKT41214RDX	279279	201 lbs.	121" x 36" x 8"
		6"	CPKT61214RDX	279302	210 lbs.	121" x 36" x 8"
		8"	CPKT81214RDX	279334	231 lbs.	121" x 36" x 8"



Components	Description	Quantity
Main Tee	DX*/DXL [™] 15/16" x 1.64" heavy duty main tees	4
4' Cross Tee	DX*/DXL™ 15/16" x 1.50" x 4' cross tees	10
2' Cross Tee	DX [®] /DXL [™] 15/16" x 1.50" x 2' cross tees	27
Tee Brace	24" tee braces	15
Rounded Corner Edge Trim	4", 6", or 8" rounded corner edge trim	4
Straight Edge Trim	4", 6", or 8" straight edge trim	2
Attachment Clip	attachment clips	26

Components	Description	Quantity
Hanger Wire	12-ga hanger wire	16
Splice Plate Options	4" edge trim splice plates	12
	6" edge trim splice plates	12
	8" edge trim splice plates	18

- (1) Package weight figures presented are averages and may vary slightly
- (2) Exterior dimensions rounded to the nearest inch.

WEBSITES

usg.com cgcinc.com usgdesignstudio.com cgcdesignstudio.com

TECHNICAL SERVICE

800 USG.4YOU 800 874.4968

CUSTOMER SERVICE

USG 800 950.3839 CGC 800 387.2690

The information in this document is subject to change without notice. CGC Inc. or USG Corp. assumes no responsibility for any errors that may inadvertently appear in this document.

Manufactured by USG Interiors, LLC 550 West Adams Street Chicago, IL 60661

PRODUCT INFORMATION

See usg.com for the most up-to-date product information.

INSTALLATION

Must be installed in compliance with ASTM C636, ASTM E580, CISCA and standard industry practices, within all applicable code requirements. Alternative assemblies and installation methods may be utilized when approved by the Authority Having Jurisdiction. USG recommends checking with the Authority Having Jurisdiction prior to designing and installing a suspended ceiling system.

RESTRAINT / SEISMIC BRACING

If restraint or seismic bracing is required please refer to Seismic Technical Guide — Specialty Decorative Ceilings, SC2494 for more information and examples of seismically tested bracing methods. Prior to installation please consult with a licensed architect or engineer in the particular locale of the installation to assure compliance with all legal requirements.

CODE COMPLIANCE

The information presented is correct to the best of our knowledge at the date of issuance. Because codes continue to evolve, check with a local official prior to designing and installing a ceiling system. Other restrictions and exemptions may apply. This is only intended as a quick reference.

ICC EVALUATION SERVICE, INC., REPORT COMPLIANCE

Suspension systems manufactured by USG Interiors, Inc., have been reviewed and are approved by listing in ICC-Evaluation Service Report ESR-1222. Evaluation Reports are subject to reexamination, revision and possible cancellation. Please refer to usgdesignstudio.com or usg.com for current reports.

L.A. RESEARCH REPORT COMPLIANCE

DONN brand suspension systems manufactured by USG Interiors, Inc., have been reviewed and are approved by listing in the following L.A. Research Report number: 25764.

NOTICE

We shall not be liable for incidental and consequential damages, directly or indirectly sustained, nor for any loss caused by application of these goods not in accordance with current printed instructions or for other than the intended use. Our liability is expressly limited to replacement of defective goods. Any claim shall be deemed waived unless made in writing to us within thirty (30) days from date it was or reasonably should have been discovered.

SAFETY FIRST

Follow good safety/industrial hygiene practices during installation. Wear appropriate personal protective equipment. Read MSDS and literature before specification and installation.

IS267/11-12

© 2012, USG Corporation or its affiliates. All rights reserved. The following are trademarks of USG Interiors, LLC or a related company: COMPÄSSO, COMPOSITIONS, DX, DXL, DONN, USG, IT'S YOUR WORLD BUILD IT, THE USG LOGO and related marks are trademarks of USG Interiors, LLC.

