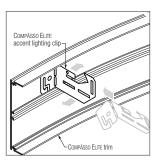
ISLAND ACCENT LIGHTING

- COMPÄSSO™ ELITE
- COMPOSITIONS™ KITS

STEP 1

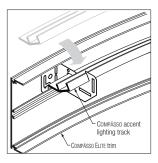
Prior to installing panels, install AL brackets into uppermost boss in Compässo Elite. Use one clip 2' o.c. along straight sections and one clip 1' o.c. around curves.



STEP 2

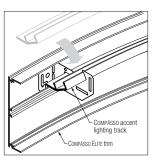
Install flexible AL track into clips.

Adjust clips or add an extra clip to support ends of track within 2" of track end.



STEP 3

Electrical contractor will install accent lighting modules into flexible track and provide power.



STEP 4

Install panels.

usg.com seismicceilings.com sustainableceilings.com usgdesignstudio.com

