USG DONN[®] BRAND CENTRICITEE[™] DXT[™]/DXLT[™] SUSPENSION SYSTEM

USG INTERIORS, LLC OAKVLLE, ON (CANADA); STOCKTON, CA; WESTLAKE, OH



This ceiling suspension system has an innovative, proprietary self-centering device built into each runner, preventing panel lip-out. Equipped with offset ends that rest on tees, which eliminates sagging and twisting, they are also designed for quick installation and removal, reducing installation and renovation costs.

- · 9/16" exposed grid offers clean aesthetic
- Proprietary panel-centering device allows use of several standard square edge panels. Refer to specific ceiling panel for limitations with square edge panels
- Compatible with Logix[™] Integrated Ceiling Systems
- Meets or exceeds all national code requirements, including seismic and fir-rated assemblies up to 2 hours
- Design flexibility helps meet life safety codes
- Available with High Recycle Content (HRC)



For over a century, sustainable practices have naturally been an inherent part of business at USG. They help shape the innovative products that become the homes where we live, the buildings where we work and the arenas where we play. From the product formulations we choose, to the processes we employ, USG is committed to designing, manufacturing, and distributing products that minimize overall environmental impacts and contribute toward a healthier living space. We believe that transparency of product information is essential for our stakeholders and Environmental Product Declarations are the next step toward an even more transparent USG. Contained in this Underwriter's Laboratory certified, ISO compliant EPD is information regarding:

- The Life Cycle Assessment and impact measures including global warming and energy use
- Product performance attributes including fire, seismic, corrosion resistance, and exposure
- Product composition, ingredients, and sources
- Information on the manufacturing process
- Installation and application practices



ENVIRONMENTAL PRODUCT DECLARATION



USG Donn[®] Brand Centricitee[™] DXT[™]/DXLT[™] Suspension System

According to ISO 14025

This declaration is an environmental product declaration (EPD) in accordance with ISO 14025. EPDs rely on Life Cycle Assessment (LCA) to provide information on a number of environmental impacts of products over their life cycle. **Exclusions:** EPDs do not indicate that any environmental or social performance benchmarks are met, and there may be impacts that they do not encompass. LCAs do not typically address the site-specific environmental impacts of raw material

extraction, nor are they meant to assess human health toxicity. EPDs can complement but cannot



replace tools and certifications that are designed to address these impacts and/or set performance thresholds – e.g. Type 1 certifications, health assessments and declarations, environmental impact assessments, etc. **Accuracy of Results:** EPDs regularly rely on estimations of impacts, and the level of accuracy in estimation of effect differs for any particular product line and reported impact. **Comparability:** EPDs are not comparative assertions and are either not comparable or have limited comparability when they cover different life cycle stages, are based on different product category rules or are missing relevant environmental impacts. EPDs from different programs may not be comparable.

PROGRAM OPERATOR	UL Environment					
DECLARATION HOLDER	USG					
DECLARATION NUMBER	4788415787.101.1					
DECLARED PRODUCT	USG Donn® Brand Ce	entricitee™ DXT™/DXLT™ Suspension System				
REFERENCE PCR		SCSglobal North American PCR for Designated Steel Construction Products May 5, 2015, v.1.0				
DATE OF ISSUE						
PERIOD OF VALIDITY	5 Years					
CONTENTS OF THE DECLARATION	DN Product definition and information about building physics Information about basic material and the material's origin Description of the product's manufacture Indication of product processing Life cycle assessment results Testing results and verifications					
The PCR review was conducted by:	·	SCS Global Services				
		Critical PCR review Panel				
		Dr. Thomas Gloria, Ph.D (Chair)				
This declaration was independently verified with ISO 14025 by Underwriters Laborated		Grant R. Martin				
		Grant R. Martin, UL Environment				
This life cycle assessment was independ accordance with ISO 14044 and the refer		Hornest Storie				
		Thomas P. Gloria, Industrial Ecology Consultants				



According to ISO 14025

2.0 Product Information

2.1 **Product Description**

USG Donn[®] Brand Centricitee[™] DXT[™] /DXLT[™] Suspension System is a hot-dipped galvanized, roll-formed suspension system. The USG Donn[®] Brand Centricitee[™] DXT[™] /DXLT[™] Suspension System are roll formed with a 9/16" wide painted face and a hot dipped galvanized body. Some products are available with high recycled content for enhanced LEED[®] credits. The system is generally used to suspend acoustical ceiling tiles and/or metal panels. It is manufactured by USG in Oakville, ON (Canada), Stockton, CA and Westlake, OH.

This EPD covers the USG Donn[®] Centricitee[™] DXT[™]/DXLT[™] profiles.

2.2 Technical Data

Items Included in this EPD Performance Attributes Donn® Centricitee™ DXT™ /DXLT™ Class A and/or UL listed for fire rated assemblies 1/4" Centricitee® main and cross tees Qualified for seismic installations High recycled content available High recycled content available

The performance of Donn[®] Centricitee[™] DXT[™]/DXLT[™] Suspension Systems is listed below.





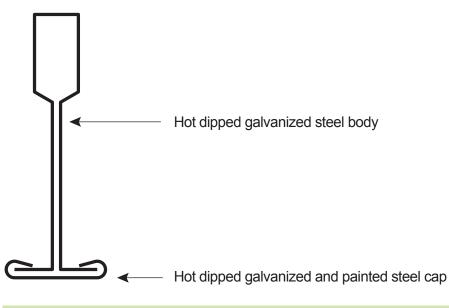
According to ISO 14025

2.3 Placing on the Market/Application Rules

Standard application rules for USG Donn[®] Brand Centricitee[™] DXT[™] /DXLT[™] Suspension System are available on usg.com.

2.4 Product Material Content

Composition of Centricitee[™] Suspension Systems



	Grid Component	Function	Quantity (percent by weight)	Recycled Mineral Resource	Non- renewable Resource	Renewable Resource	Abundant Resource	Origin
	Hot Dipped Galvanized Steel	Suspension	> 99%					US and Asian Sources
-	Paint	Finish	<1%					US Sources

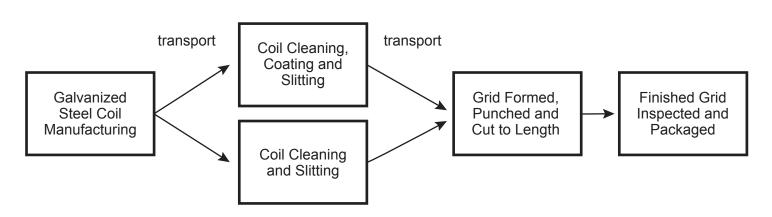
Values shown above are for a volume-weighted averages for USG Donn[®] Brand Centricitee[™] DXT[™]/DXLT[™] Suspension System produced at Oakville, ON (Canada), Stockton, CA and Westlake, OH.





According to ISO 14025

2.5 **Product Manufacturing**



During the grid production process, a piece of galvanized steel coil (destined to be the body) and a second piece of coated galvanized steel coil (destined to be the cap) are combined into the proper configuration using a series of driven dies. A clip is attached to both ends of the main tee and cross tee members allowing for connection of the various pieces.

2.6 Environment and Health during Manufacturing

All appropriate equipment required by federal, state and local regulations are in place at all USG manufacturing facilities.

2.7 Packaging

The finished grid product is packaged in cardboard boxes. Wooden pallets are used to protect unit loads during shipping.

2.8 **Product Installation**

The USG Donn[®] Brand Centricitee[™] DXT[™] /DXLT[™] Suspension System must be installed according to ASTM C636, ASTM E580, CISCA and USG requirements. Alternate installation methods may be used when approved by the authority having jurisdiction. Standard rules and practices for installing and finishing USG grid products are available online at usg.com.



According to ISO 14025

2.9 Environment and Health during Use Stage

The USG Donn[®] Brand Centricitee[™] DXT[™] /DXLT[™] Suspension System is not a controlled product under WHMIS (Workplace Hazardous Materials Information System).

2.10 Reference Service Life

Per the PCR, the reference service life for this cradle-to-gate (A1-A3) analysis is reported as not specified.

2.11 End-of-Life

This EPD covers life stage modules A1, A2 and A3 and does not cover end of life disposal. In normal practice, most grid components are recycled at end of life.

2.12 Further Information

Additional information can be found at usg.com

3.0 LCA: Calculation Rules

3.1 Declared Unit

USG Donn [®] Brand CENTRICITEE™ DXT™/DXLT™ Acoustical Suspension System	Value and Units
Declared Unit	1,000 kg of finished, packaged grid
Declared Density	7700 kg/m³

3.2 System Boundary

The system boundaries are cradle to gate (modules A1-A3) and include the following system processes in the production of grid: raw material extraction, raw material production, raw material transportation from suppliers to the production facility, product manufacturing and waste management.





According to ISO 14025

3.3 Estimates and Assumptions

All raw material and energy data is specific to the manufacture of USG Donn[®] Brand Centricitee[™] DXT[™] /DXLT[™] Suspension System. No significant issues pertaining to the methods used, assumptions made such as allocation rules, cut-off decisions, selection of impact categories, category indicators and models were identified.

3.4 Criteria for the Exclusion of Inputs and Outputs

The use of criteria for the exclusion of inputs and outputs (i.e., cut off rules) may be used to in situations for which data is not readily available. Cut off rules shall not be used in order to hide data. All hazardous and toxic materials and substances shall be included in the inventory and the cut-off rules do not apply. All use of criteria for exclusion of inputs and outputs shall be documented in the Project Report.

The following steps shall be used for the exclusion of inputs and outputs:

- All inputs and outputs to a unit process shall be included in the LCA calculation for which data are available. Any
 data gaps may be filled through use of conservative assumptions using representative data. Assumptions used for
 filling data gaps shall be documented in the Project Report.
- In situations where there is a data gap or insufficient data, criteria for exclusion of inputs and outputs shall be 1% of primary energy usage (including both renewable and non-renewable energy) and 1% on a mass basis for the specific unit process. The maximum criteria for exclusion of inputs and outputs shall be 5% of primary energy usage and mass across all modules included in the LCA.
- Care should be exercised to ensure that material and energy flows which may cause significant emissions to air, water, or soil are included. Use of conservative assumptions and expert judgment may be needed to ensure that this requirement is followed.

3.5 Data Requirements and Data Sources

Manufacturer specific data was obtained from the USG plants in Oakville, ON (Canada), Stockton, CA and Westlake, OH. All results are reported as a mass weighted average across the grid manufacturing locations. Steel was purchased at multiple locations in both the US and Asia.

The LCA model for grid was created using GaBi software developed by Thinkstep. The GaBi datasets for hot-dipped galvanized steel were the most up-to-date available. The data for these datasets has been collected on site by steel industry experts in accordance with the worldsteel methodology and ISO 14040 standards, and consistency-checked by worldsteel LCA-experts. All transportation associated with raw materials reflects the actual modes of transportation and mileage. The data quality is considered to be good to high quality.





According to ISO 14025

3.6 Allocation

The LCI data was collected for the 2017 production year. No allocations were required in this analysis.

3.7 Comparability of EPDs

Any comparison of EPDs shall be subject to the requirements of ISO 21930. For comparison of EPDs which report different module scopes, such that one EPD includes module D and the other does not, the comparison shall only be made on the basis of Modules A1, A2, and A3. Additionally, when Module D is included in the EPDs being compared, all EPDs must use the same methodology for calculation of Module D values.

Full conformance with the North American Product Category Rule for Designated Steel Construction Products ensures EPD comparability when all stages of a product's life cycle have been duly considered; however, variations and deviations are possible.

4.0 LCA Results

This Environmental Product Declaration (EPD) conforms to ISO 14025, ISO 14040, ISO 14044, and ISO 21930.

Scope of Results Reported: The PCR requires the reporting of a limited set of LCA metrics; therefore, there may be relevant environmental impacts beyond those disclosed by this EPD. The EPD does not indicate that any environmental or social performance benchmarks are met nor thresholds exceeded.

Accuracy of Results: This EPD has been developed in accordance with the PCR applicable for the identified product following the principles, requirements and guidelines of the ISO 14040, ISO 14044, ISO 14025 and ISO 21930 standards. The results in this EPD are estimations of potential impacts. The accuracy of results in different EPDs may vary as a result of value choices, background data assumptions and quality of data collected.

Comparability: EPDs are not comparative assertions and are either not comparable or have limited comparability when they cover different life cycle stages, are based on different product category rules or are missing relevant environmental impacts. Such comparisons can be inaccurate, and could lead to the erroneous selection of materials or products which are higher-impact, a least in some impact categories. Any comparison of EPDs shall be subject to the requirements of ISO 21930. For comparison of EPDs which report different module scopes, such that one EPD includes Module D and the other does not, the comparison shall only be made of the basis of Modules A1, A2, and A3. Additionally when Module D is included in the EPDs being compared, all EPDs must use the same methodology for calculation of Module D values.

UL



According to ISO 14025

Part 1 - Description of the system boundary (X: included in LCA; NS – Not in Scope)

Product stage			Const	ruction	process	stage		Use s	stage		E	End of li	fe stage		
Raw material supply	Transport	Manufacturing	Transport	Construction-Installation process	Use	Maintenance	Repair	Replacement	Refurbishment	Operational energy use	Operational water use	De-construction demolition	Transport	Waste processing	Disposal
A1	A2	A3	A4	A5	B1	B2	B3	B4	B5	B6	B7	C1	C2	C3	C4
X	X	Х	NS	NS	NS	NS	NS	NS	NS	NS	NS	NS	NS	NS	NS



According to ISO 14025

Part 2- Results of the LCA- ENVIRONMENTAL IMPACT: Cradle-to-Gate (A1-A3) for 1 metric ton of USG Donn[®] Brand Centricitee[™] DXT[™]/DXLT[™] Suspension System

Traci 2.1 Impact Assessment

Impact Category	Units	A1. Raw Materials	A2. Transport	A3. Production
Global warming potential (GWP)	metric ton CO2 eq.	2.33	0.06	0.09
Depletion potential of the stratospheric ozone layer (ODP)	metric ton CFC 11 eq.	4.14E-08	2.15E-15	1.76E-11
Acidification potential of soil and water (AP)	metric ton SO2 eq.	1.15E-02	4.14E-04	7.80E-04
Eutrophication potential (EP)	metric ton N eq.	5.12E-04	3.14E-05	1.12E-05
Formation potential of tropospheric ozone (POCP)	metric ton O3 eq.	1.69E-01	1.41E-02	2.20E-03
Abiotic depletion potential (ADP-elements) for non-fossil resources	metric ton Antimony eq.	1.53E-05	1.14E-08	1.43E-08
Abiotic depletion potential (ADP-fossil fuels) for fossil resources	MJ, net caloric value	27,210	883	931

Part 3- Results of the LCA- RESOURCE USE: Cradle-to-Gate (A1-A3) for 1 metric ton of USG Donn[®] Brand Centricitee[™] DXT[™]/DXLT[™] Suspension System

Parameter	Units	A1. Raw Materials	A2. Transport	A3. Production
Use of renewable primary energy excluding renewable primary energy resources used as raw materials	MJ, net heat content*	936	24	189
Use of renewable primary energy resources used as raw materials	MJ, net heat content*	0	0	0
Total use of renewable primary energy resources (primary energy and primary energy resources used as raw materials)	MJ, net heat content*	936	24	189
Use of nonrenewable primary energy excluding nonrenewable primary energy resources used as raw materials	MJ, net heat content*	28,992	990	1,214
Use of nonrenewable primary energy resources used as raw materials	MJ, net heat content*	0	0	0
Total use of nonrenewable primary energy resources (primary energy and promary energy resources used as raw materials)	MJ, net heat content*	28,992	990	1,214
Use of secondary material	metric ton	0.35	0.00	0.00
Use of renewable secondary fuels	MJ, net heat content*	0.00	0.00	0.00
Use of non-renewable secondary fuels	MJ, net heat content*	0.00	0.00	0.00
Use of net fresh water	m3	16.5	0.1	0.4

* Net calorific value is applicable to combustible fuels and is not applicable to other forms of renewable energy (e.g., solar, wind).





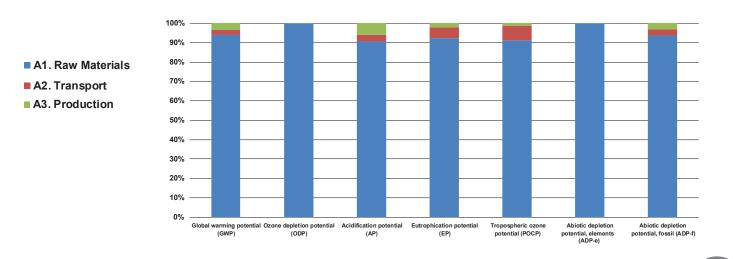
According to ISO 14025

Part 4- Results of the LCA- OUTPUT FLOWS and WASTE CATEGORIES: Cradle-to-Gate (A1-A3) for 1 metric ton of grid

Waste: Parameter	Units	A1. Raw Materials	A2. Transport	A3. Production
Hazardous waste disposed	metric ton	NA	NA	NA
Non-hazardous waste disposed	metric ton	NA	NA	NA
Radioactive waste disposal	metric ton	NA	NA	NA
Outputs: Parameter	Units	A1. Raw Materials	A2. Transport	A3. Production
Components for re-use	metric ton	0	0	0
Materials recycling	metric ton	0	0	0.0157
Materials for energy recovery	metric ton	0	0	0
Exported Energy	MJ	0	0	0

5.0 LCA Interpretation

The figure below graphically depicts relative contributions for the cradle-to-gate production of 1,000 kg of USG Donn[®] Brand Centricitee[™] DXT[™] /DXLT[™] Suspension System. The significant sources of greenhouse gases at the plant are generated during production of raw materials.



ENVIRONMENTAL PRODUCT DECLARATION



USG Donn[®] Brand Centricitee[™] DXT[™]/DXLT[™] Suspension System

According to ISO 14025

6.0 References

Sustainability Standards

- 1. International Organization for Standardization (ISO), International Standard ISO 14025, Environmental labels and declarations Type III environmental declaration Principles and procedures, 2006
- 2. International Organization for Standardization (ISO), International Standard ISO 14040, Environmental management Life cycle assessment Principles and framework, 2006.
- 3. International Organization for Standardization (ISO), International Standard ISO 14044, Environmental management Life cycle assessment Requirements and guidelines, 2006.
- 4. International Organization for Standardization (ISO), International Standard ISO 21930, Sustainability in building construction -- Environmental declaration of building products, 2007.
- 5. European Standards, EN 15804, Sustainability of construction works, Environment product declarations, core rules for the product category of construction products, 2012.
- 6. PCR for Building-Related Products and Services Part A: Calculation Rules for the LCA and Requirements Project Report, (IBU/UL E, V1.3, 06.19.2014)
- 7. North American Product Category Rule for Designated Steel Construction Products by SCS Global Services, May 5, 2015 V.1.O
- 8. Part B Addendum: IBU PCR for Products of aluminum and aluminum alloys (UL E, V1.1 April 2018)
- 9. Dr. Mark Englert, "A Cradle-to-Gate Life Cycle Assessment of USG Grid Products", 2018 (Confidential)
- GENERAL PROGRAMME INSTRUCTIONS FOR THE INTERNATIONAL EPD[®] SYSTEM, Version 2.01 (2013-09-18), downloadable from: http://www.environdec.com/Documents/GPI/General_programme_instructions_2_01_20130918.pdf